

Antenna Test Report

CBU Antenna test report

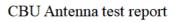
Version 1.0.0

Date: 2020-11-24

NO: 0000000001



Product Name:	CBU	
Antenna Type:	PCB antenna	
Writer:	Yinhua Zhang	
Maximum	Gain: 2.21dBi	
	Efficiency:32.96%	





Content

1. General Description	2
2. Technical Information	3
3. Test Standards	3
4. Test Item	4
5. Test Photo	4
Appendix A S11/VSWR	5
Appendix B Gain and Efficiency	6
Appendix C Radiation Pattern(1D and 3D)	7
Appendix D Test Setup Photo	9
Appendix E EUT Photo	10



1. General Description

EUT Name	CBU Antenna
Wireless type	Bluetooth / WIFI
Antenna Type	PCB antenna
Dimensions	Appendix A

2. Technical Information

Frequency Range	2402MHz~2480MHz
Test Frequency	2400,24102500MHz

3. Test Standards

Identity	Document Title	
IEEE 149-1979	IEEE Standard Test Procedures	
	for Antennas	



4. Test Item

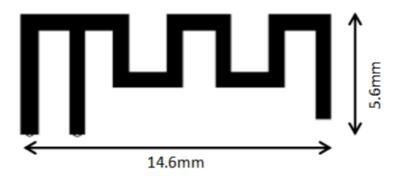
Report Section	Description
Appendix B	S11/VSWR
Appendix C	Gain and Efficiency
Appendix D	Radiation Pattern (1D and 3D)

5. Test Photo

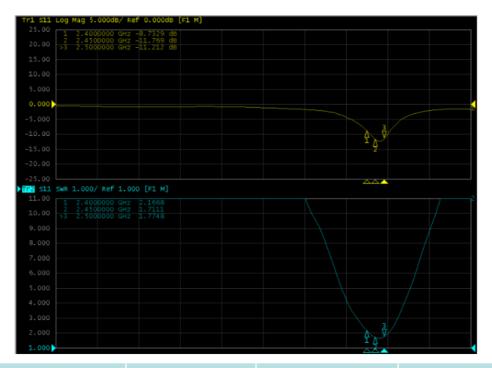
Report Section	Description
Appendix E	Test Setup Photo



Appendix A Antenna Dimension



Appendix B S11/VSWR



Frequency (MHz)	2400	2450	2500
Return Loss	-8.73	-11.76	-11.21
VSWR	2.16	1.71	1.77

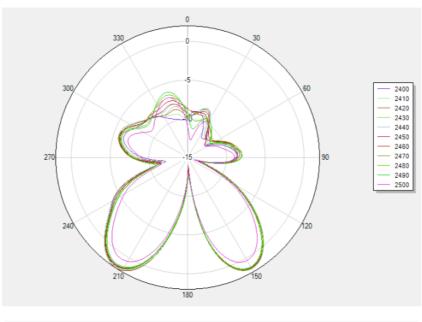


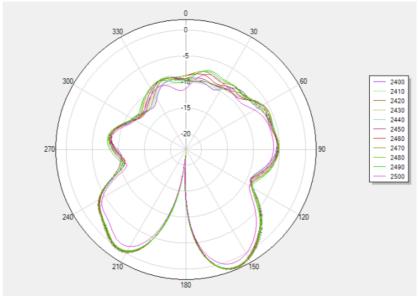
Appendix C Gain and Efficiency

Frequency (MHz)	Efficiency(%)	Gain (dBi)
2400	32.36%	2.11
2410	32.3%	2.18
2420	32.1%	2.21
2430	32.4%	2.06
2440	32.9%	2.07
2450	30.9%	1.91
2460	30.8%	2.04
2470	30.7%	2.09
2480	31.6%	1.98
2490	30.6%	1.91
2500	30.5%	1.03

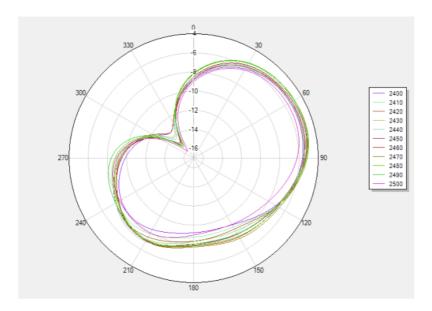



Appendix D Radiation Pattern(1D and 3D)

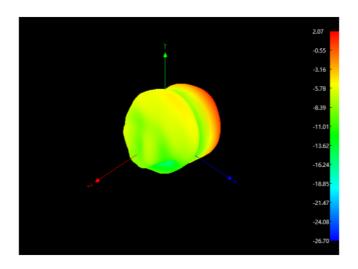

















Appendix E Test Setup Photo

