
EXHIBIT D - TEST SETUP PHOTOGRAPHS

Test Mode: Charging: Adapter1 &battery 1

Conducted Emission - Front View



Conducted Emission – Side View



Test Mode: Charging: Adapter2&battery 1

Conducted Emission - Front View



Conducted Emission – Side View



Test Mode: Charging: Adapter1 &battery 2
Conducted Emission - Front View




 $Conducted\ Emission-Side\ View$



Test Mode: Charging: Adapter#2- Battery2


Conducted Emission - Front View



Conducted Emission – Side View



Radiated Emission View (Below 1GHz)



Radiated Emission View (Above 1GHz)

