

MRT Technology (Suzhou) Co., Ltd Phone: +86-512-66308358

Web: www.mrt-cert.com

Report No.: 1905WSU016-U2 Report Version: V02 Issue Date: 08-21-2019

# **RF Exposure Evaluation Declaration**

**FCC ID**: 2AL4GAXENT-ONE

**APPLICANT:** AXENT Corporation Ltd.

**Application Type:** Certification

**Product:** AXENT ONE PLUS

Model No.: E310-E2

**Brand Name:** AXENT

FCC Classification: Digital Transmission System (DTS)

Test Procedure(s): KDB 447498 D01v06

**Test Date:** July 23, 2019

Reviewed By

Kevin Guo

(Robin Wu)

Approved By

lac-MRA



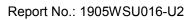
The test results relate only to the samples tested.

The test results shown in the test report are traceable to the national/international standards through the calibration of the equipment and evaluated measurement uncertainty herein.

The test report shall not be reproduced except in full without the written approval of MRT Technology (Suzhou) Co.. Ltd.

FCC ID: 2AL4GAXENT-ONE

Page Number: 1 of 8





## **Revision History**

Report No.	Version	Description	Issue Date	Note
1905WSU016-U2	Rev. 01	Initial Report	07-23-2019	Invalid
1905WSU016-U2	Rev. 02	Change Model name	08-21-2019	Valid



## §2.1033 General Information

Applicant:	AXENT Corporation Ltd.		
Applicant Address:	3 Musick Irvine, CA 92618, United States		
Manufacturer:	AXENT Corporation Ltd.		
Manufacturer Address:	3 Musick Irvine, CA 92618, United States		
Test Site:	MRT Technology (Suzhou) Co., Ltd		
Test Site Address:	D8 Building, No.2 Tian'edang Rd., Wuzhong Economic Development		
	Zone, Suzhou, China		
Test Device Serial No.:	N/A Production Pre-Production Engineering		

#### **Test Facility / Accreditations**

Measurements were performed at MRT Laboratory located in Tian'edang Rd., Suzhou, China.

- MRT facility is a FCC registered (MRT Reg. No. 893164) test facility with the site description report on file and has met all the requirements specified in ANSI C63.4-2014.
- MRT facility is an IC registered (MRT Reg. No. 11384A-1) test laboratory with the site description on file at Industry Canada.
- MRT facility is a VCCI registered (R-20025, G-20034, C-20020, T-20020) test laboratory with the site description on file at VCCI Council.
- MRT Lab is accredited to ISO 17025 by the American Association for Laboratory Accreditation (A2LA) under the American Association for Laboratory Accreditation Program (A2LA Cert. No. 3628.01) in EMC, Telecommunications, Radio and SAR testing.





### 1. PRODUCT INFORMATION

## 1.1. Equipment Description

Product Name:	AXENT.ONE PLUS
Model No.:	E310-E2
Brand Name:	AXENT
Bluetooth Specification:	BLE

## 1.2. Product Specification Subjective to this Report

Bluetooth Frequency:	2402~2480MHz
Channel Number:	GFSK
Data Rate:	1Mbps
Antenna Type:	PCB Antenna
Antenna Gain:	2.5dBi

Note: For other features of this EUT, test report will be issued separately.



## 2. RF Exposure Evaluation

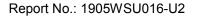
#### 2.1. Limits

#### SAR Test Exclusion Thresholds for 100 MHz - 6 GHz and ≤ 50 mm

Approximate SAR Test Exclusion Power Thresholds at Selected Frequencies and Test Separation Distances are illustrated in the following Table. The equation and threshold in Note 1 must be applied to determine SAR test exclusion.

MHz	5	10	15	20	25	mm
150	39	77	116	155	194	SAR Test
300	27	55	82	110	137	Exclusion
450	22	45	67	89	112	Threshold
835	16	33	49	66	82	(mW)
900	16	32	47	63	79	
1500	12	24	37	49	61	
1900	11	22	33	44	54	
2450	10	19	29	38	48	
3600	8	16	24	32	40	
5200	7	13	20	26	33	
5400	6	13	19	26	32	
5800	6	12	19	25	31	
MHz	30	35	40	45	50	mm
150	232	271	310	349	387	SAR Test
300	164	192	219	246	274	Exclusion
450	134	157	179	201	224	Threshold
835	98	115	131	148	164	(mW)
900	95	111	126	142	158	
1500	73	86	98	110	122	
1900	65	76	87	98	109	
2450	57	67	77	86	96	
3600	47	55	63	71	79	
5200	39	46	53	59	66	
5400	39	45	52	58	65	
5800				56	62	

Note: The 1-g and 10-g SAR test exclusion thresholds for 100 MHz to 6 GHz at test separation distances ≤ 50 mm are determined by:





[(max. power of channel, including tune-up tolerance, mW)/(min. test separation distance, mm)] \*  $[\sqrt{f(GHz)}] \le 3.0$  for 1-g SAR and  $\le 7.5$  for 10-g extremity SAR, where

- f(GHz) is the RF channel transmit frequency in GHz
- Power and distance are rounded to the nearest mW and mm before calculation
- The result is rounded to one decimal place for comparison
- 3.0 and 7.5 are referred to as the numeric thresholds in the step 2 below

The test exclusions are applicable only when the minimum test separation distance is  $\leq$  50 mm and for transmission frequencies between 100 MHz and 6 GHz. When the minimum test separation distance is < 5 mm, a distance of 5 mm according to 5) in section 4.1 is applied to determine SAR test exclusion.

#### 2.2. Test Procedure

Software provided by client enabled the EUT to transmit and receive data at lowest, middle and highest channel individually.

The temperature and related humidity: 20°C and 75% RH.

Report No.: 1905WSU016-U2

### 2.3. Test Result of RF Exposure Evaluation

Product	AXENT.ONE PLUS
Test Item	RF Exposure Evaluation

Test Mode	Frequency Band	Maximum output	Maximum output	SAR Test Exclusion
	(MHz)	power to antenna	power to antenna	Threshold (mW)
		(dBm)	(mW)	
Bluetooth	2402 ~ 2480	1.45	1.3964	10

Note: Maximum output power to antenna (dBm) = Max average conducted Power (dBm) + Antenna Gain (dBi), Max average conducted Power = -1.05dBm, Antenna Gain = 2.5dBi

Per FCC KDB 447498 D01v06, the SAR exclusion threshold for distances<50mm is defined by the following equation:

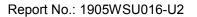
$$\frac{Max\ Power\ of\ Channel\ (mW)}{Test\ Separation\ Dist\ (mm)}*\sqrt{Frequency(GHz)} \leq 3.0$$

Based on the maximum conducted power of Bluetooth and the antenna to use separation distance, Bluetooth SAR was not required;

$$[(1.69 \text{mW/5})^* \sqrt{2.402}] = 0.4328 < 3.0$$

The Max  $P_d = 0.4328 < 3.0$ 

Note: When the minimum test separation distance is < 5 mm, a distance of 5 mm is applied to determine SAR test exclusion.





## Appendix A – EUT Photograph

Refer to "1905WSU016-UE" file.