


Photographs of the Test Configuration

Conducted Emission Test (Adapter Mode)






Report No.: FR2N1601 Page: : 1 of 8



Conducted Emission Test (POE Mode)






Report No.: FR2N1601 Page: : 2 of 8



Radiated Emission Below 1GHz Test (Adapter Mode)






Report No.: FR2N1601 Page: : 3 of 8



Radiated Emission Below 1GHz Test



Report No.: FR2N1601 Page: : 4 of 8



Radiated Emission Below 1GHz Test (POE Mode)





Report No.: FR2N1601 Page: : 5 of 8




Radiated Emission Below 1GHz Test




Report No.: FR2N1601 Page: : 6 of 8



Radiated Emission Above 1GHz Test






Report No.: FR2N1601 Page: : 7 of 8



Radiated Emission Above 1GHz Test





Report No.: FR2N1601 Page: : 8 of 8