

PHOTOGRAPHS OF THE TEST CONFIGURATION

CONDUCTED EMISSION TEST






1


Report No.: 160621C27L

Reference No.: 160621C27, 170524C14



RADIATED EMISSION TEST Below 1GHz





Report No.: 160621C27L

Reference No.: 160621C27, 170524C14



RADIATED EMISSION TEST Above 1GHz





Report No.: 160621C27L


Reference No.: 160621C27, 170524C14



DFS

Test results demonstrating Master links with Client on a test frequency.


Master mode Model: RBR50



Report No.: 160621C27L Reference No.: 160621C27, 170524C14



Model: RBS50




Report No.: 160621C27L Reference No.: 160621C27, 170524C14 5



Client mode

Test results demonstrating Master links with Client on a test frequency.



Report No.: 160621C27L Reference No.: 160621C27, 170524C14