

# SAR TEST REPORT



The following samples were submitted and identified on behalf of the client as:

Product Name	Notebook Computer
Brand Name	HP
Model No.	HSN-I22C
Prepared for	HP Inc. 1501 Page Mill Road, Palo Alto CA 94304 USA
Standards	IEEE/ANSI C95.1-1992, IEEE 1528-2013,
	KDB248227D01v02r02,KDB865664D01v01r04,
	KDB865664D02v01r02,KDB447498D01v06,
	KDB616217D04v01r02,
FCC ID	B94-AX200NGWP
Date of Receipt	Dec. 28, 2018
Date of Test(s)	Apr. 01, 2019 ~ Apr. 07, 2019
Date of Issue In the configuration tested, the EUT	Jun. 05, 2019 complied with the standards specified above.

**Remarks:** 

This report details the results of the testing carried out on one sample, the results contained in this test report do not relate to other samples of the same product. The manufacturer should ensure that all products in series production are in conformity with the product sample detailed in this report.

This report may only be reproduced and distributed in full. If the product in this report is used in any configuration other than that detailed in the report, the manufacturer must ensure the new system complies with all relevant standards. Any mention of SGS Taiwan Electronic & Communication Laboratory or testing done by SGS Taiwan Electronic & Communication Laboratory in connection with distribution or use of the product described in this report must be approved by SGS Taiwan Electronic & Communication Laboratory in writing.

# Signed on behalf of SGS

Clerk / Ruby Ou	Supervisor / Afu Chen	Asst. Manager / John Yeh
Kuby Ou	aber Chen	John Teh
		Date: Jun. 05, 2019

Unless otherwise stated the results shown in this test report refer only to the sample(s) tested and such sample(s) are retained for 90 days only.

f (886-2) 2298-0488

Member of SGS Group

www.tw.sas.com

除非另有說明,此報告結果僅對測試之樣品負責,同時此樣品僅保留<sup>90</sup>天。本報告未經本公司書面許可,不可部份複製。 This document is issued by the Company subject to its General Conditions of Service printed overleaf, available on request or accessible at <u>www.sgs.com/terms\_and\_conditions.htm</u> and for electronic format documents, subject to Terms and Conditions for Electronic Documents at www.sqs.com/terms e-document.htm. Attention is drawn to the limitation of liability, indemnification and jurisdiction issues defined therein. Any holder of this document is advised that information contained hereon reflects the Company's findings at the time of its intervention only and within the limits of Client's instructions, if any. The Company's sole responsibility is to its Client and this document does not exonerate parties to a transaction from exercising all their rights and obligations under the transaction documents. This document cannot be reproduced except in full, without prior written approval of the Company. Any unauthorized alteration, forgery or falsification of the content or appearance of this document is unlawful and offenders may be prosecuted to the fullest extent of the law.



Report No. : EN/2019/40003 Page: 2 of 110

# **Revision History**

Report Number	Revision	Description	Issue Date
EN/2019/40003	Rev.00	Initial creation of document	Apr. 22, 2019
EN/2019/40003	Rev.01	Modify CH1.3/1.9	May. 20, 2019
EN/2019/40003	Rev.02	Add section 1.6	Jun. 05, 2019

Unless otherwise stated the results shown in this test report refer only to the sample(s) tested and such sample(s) are retained for 90 days only.

除非另有說明,此報告結果僅對測試之樣品負責,同時此樣品僅保留90天。本報告未經本公司書面許可,不可部份複製。 This document is issued by the Company subject to its General Conditions of Service printed overleaf, available on request or accessible at <u>www.sgs.com/terms\_and\_conditions.htm</u> and for electronic format documents, subject to Terms and Conditions for Electronic Documents at <u>www.sgs.com/terms\_ad\_conditions.htm</u> and for electronic format therein. Any holder of this document is advised that information contained hereon reflects the Company's findings at the time of its intervention only and within the limits of Client's instructions, if any. The Company's sole responsibility is to its Client and this document does not exonerate parties to a transaction from exercising all their rights and obligations under the transaction documents. This document cannot be reproduced except in full, without prior written approval of the Company. Any unauthorized alteration, forgery or falsification of the content or appearance of this document is unlawful and offenders may be prosecuted to the fullest extent of the law.

No.134,Wu Kung Road, New Taipei Industrial Park, Wuku District, New Taipei City, Taiwan 24803/新北市五股區新北產業園區五工路 134號 SGS Taiwan Ltd.

```
www.tw.sas.com
```

Member of SGS Group



# Contents

1. General Information	4
1.1 Testing Laboratory	
1.2 Details of Applicant	4
1.3 Description of EUT	
1.4 Test Environment	40
1.5 Operation Description	40
1.6 Operating modes validation by power measurement	42
1.7 The SAR Measurement System	48
1.8 System Components	50
1.9 SAR System Verification	52
1.10 Tissue Simulant Fluid for the Frequency Band	54
1.11 Evaluation Procedures	
1.12 Probe Calibration Procedures	57
1.13 Test Standards and Limits	60
2. Summary of Results	62
2.1 Decision rules	-
2.2 Summary of Results	
2.3 Reporting statements of conformity	~~
3. Simultaneous Transmission Analysis	66
3. Simultaneous Transmission Analysis	67
3. Simultaneous Transmission Analysis	67
3. Simultaneous Transmission Analysis	67 67
3. Simultaneous Transmission Analysis 3.1 Estimated SAR calculation 3.2 SPLSR evaluation and analysis	67 67 <b>74</b>
<ul> <li>3. Simultaneous Transmission Analysis</li> <li>3.1 Estimated SAR calculation</li> <li>3.2 SPLSR evaluation and analysis</li> <li>4. Instruments List</li> </ul>	67 67 <b>74</b> <b>75</b>
<ol> <li>Simultaneous Transmission Analysis</li></ol>	67 67 74 75 103
<ol> <li>Simultaneous Transmission Analysis</li></ol>	67 74 74 75 103 108
<ol> <li>Simultaneous Transmission Analysis</li></ol>	67 74 75 103 108 110
<ol> <li>Simultaneous Transmission Analysis</li></ol>	67 74 75 103 108 110 110

Unless otherwise stated the results shown in this test report refer only to the sample(s) tested and such sample(s) are retained for 90 days only.

t (886-2) 2299-3279

除非另有說明,此報告結果僅對測試之樣品負責,同時此樣品僅保留90天。本報告未經本公司書面許可,不可部份複製。 This document is issued by the Company subject to its General Conditions of Service printed overleaf, available on request or accessible at <u>www.sgs.com/terms\_and\_conditions.htm</u> and for electronic format documents, subject to Terms and Conditions for Electronic Documents at <u>www.sgs.com/terms\_ad\_conditions.htm</u> and for electronic format therein. Any holder of this document is advised that information contained hereon reflects the Company's findings at the time of its intervention only and within the limits of Client's instructions, if any. The Company's sole responsibility is to its Client and this document does not exonerate parties to a transaction from exercising all their rights and obligations under the transaction documents. This document cannot be reproduced except in full, without prior written approval of the Company. Any unauthorized alteration, forgery or falsification of the content or appearance of this document is unlawful and offenders may be prosecuted to the fullest extent of the law.



# 1. General Information

# **1.1 Testing Laboratory**

SGS Taiwan Ltd. Electronics & Communication Laboratory						
1F, No. 8, Alley 15, Lane 120, Sec. 1, NeiHu Rd., NeiHu Dist., Taipei City, Taiwan,						
11493.	11493.					
Tel +886-2-2299-3279						
Fax +886-2-2298-0488						
Internet	http://www.tw.sgs.com/					

# **1.2 Details of Applicant**

Company Name	HP Inc.
Company Address	1501 Page Mill Road, Palo Alto CA 94304 USA

Unless otherwise stated the results shown in this test report refer only to the sample(s) tested and such sample(s) are retained for 90 days only.

除非另有說明,此報告結果僅對測試之樣品負責,同時此樣品僅保留90天。本報告未經本公司書面許可,不可部份複製。 This document is issued by the Company subject to its General Conditions of Service printed overleaf, available on request or accessible at <u>www.sgs.com/terms\_and\_conditions.htm</u> and for electronic format documents, subject to Terms and Conditions for Electronic Documents at <u>www.sgs.com/terms\_ad\_conditions.htm</u> and for electronic format therein. Any holder of this document is advised that information contained hereon reflects the Company's findings at the time of its intervention only and within the limits of Client's instructions, if any. The Company's sole responsibility is to its Client and this document does not exonerate parties to a transaction from exercising all their rights and obligations under the transaction documents. This document cannot be reproduced except in full, without prior written approval of the Company. Any unauthorized alteration, forgery or falsification of the content or appearance of this document is unlawful and offenders may be prosecuted to the fullest extent of the law.

No.134,Wu Kung Road, New Taipei Industrial Park, Wuku District, New Taipei City, Taiwan 24803/新北市五股區新北產業園區五工路 134 號 SGS Taiwan Ltd.

台灣檢驗科技股份有限公司 t (886-2) 2299-3279



# **1.3 Description of EUT**

General Information of	Host:						
Equipment Under Test	Notebook Computer						
Brand Name	HP						
Model No.	HSN-I22C						
Integrated Module	Brand Name : Intel						
	Model Name : AX200NGW						
FCC ID	94-AX200NGWP						
Mode of Operation	WLAN802.11 a/b/g/n/ac/ax(20M/40M/80/160M) Bluetooth						
Duty Cycle	WLAN802.11 a/b/g/n/ac/ax(20M/40M/80/160M)						
	Bluetooth		1				
	WLAN802.11 b/g/n/ax(20M)	2412	—	2472			
	WLAN802.11 n/ax(40M)	2422	_	2462			
	WLAN802.11 a/n/ac/ax(20M) 5.2G	5180	_	5240			
	WLAN802.11 n/ac/ax(40M) 5.2G	5190	_	5230			
	WLAN802.11 ac/ax(80M) 5.2G	5210					
	WLAN802.11 ac/ax(160M) 5.2G	5250					
	WLAN802.11 a/n/ac/ax(20M) 5.3G	5260	—	5320			
TX Frequency Range (MHz)	WLAN802.11 n/ac/ax(40M) 5.3G	5270	—	5310			
	WLAN802.11 ac/ax(80M) 5.3G	5290					
	WLAN802.11 a/n/ac/ax(20M) 5.6G	5500	—	5720			
	WLAN802.11 n/ac/ax(40M) 5.6G	5510	_	5710			
	WLAN802.11 ac/ax(80M) 5.6G	5530	_	5690			
	WLAN802.11 ac/ax(160M) 5.6G	5570					
	WLAN802.11 a/n/ac/ax(20M) 5.8G	5745	_	5825			
	WLAN802.11 n/ax(40M)/ac/ax(40M) 5.8G	5755	_	5795			

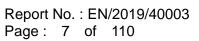
Unless otherwise stated the results shown in this test report refer only to the sample(s) tested and such sample(s) are retained for 90 days only.

除非另有說明,此報告結果僅對測試之樣品負責,同時此樣品僅保留90天。本報告未經本公司書面許可,不可部份複製。 This document is issued by the Company subject to its General Conditions of Service printed overleaf, available on request or accessible at <u>www.sgs.com/terms\_and\_conditions.htm</u> and for electronic format documents, subject to Terms and Conditions for Electronic Documents at <u>www.sgs.com/terms\_ad\_conditions.htm</u> and for electronic format therein. Any holder of this document is advised that information contained hereon reflects the Company's findings at the time of its intervention only and within the limits of Client's instructions, if any. The Company's induced of this document is advised information contained reliefor reliefor the company's induced at the time of its intervention only and within the initial contained information contained reliefor reliefor the company's induced at the time of its relieformer and the induced at the time of its client as a structure of the induced at the time of its client as a structure of the company's induced at the time of its client as a structure of the induced at the time of its client as a structure of the its client as a structure of the company's induced at the time of its client as a structure of the time o prosecuted to the fullest extent of the law.



	WLAN802.11 ac/ax(80M) 5.8G	5775		
(MHz)	Bluetooth	2402		2480
	WLAN802.11 b/g/n/ax(20M)	1	_	13
Channel Number (ARFCN)	WLAN802.11 n/ax(40M)	3	_	11
	WLAN802.11 a/n/ac/ax(20M) 5.2G	36	—	48
	WLAN802.11 n/ac/ax(40M) 5.2G	38	—	46
	WLAN802.11 ac/ax(80M) 5.2G		42	
	WLAN802.11 ac/ax(160M) 5.2G		50	
	WLAN802.11 a/n/ac/ax(20M) 5.3G	52		64
	WLAN802.11 n/ac/ax(40M) 5.3G	54		62
	WLAN802.11 ac/ax(80M) 5.3G		58	
	WLAN802.11 a/n/ac/ax(20M) 5.6G	100		144
	WLAN802.11 n/ac/ax(40M) 5.6G	102		142
	WLAN802.11 ac/ax(80M) 5.6G	106		138
	WLAN802.11 ac/ax(160M) 5.6G		114	
	WLAN802.11 a/n/ac/ax(20M) 5.8G	149		165
	WLAN802.11 n/ac/ax(40M) 5.8G	151		159
	WLAN802.11 ac/ax(80M) 5.8G		155	
	Bluetooth	0		78

除非另有說明,此報告結果僅對測試之樣品負責,同時此樣品僅保留90天。本報告未經本公司書面許可,不可部份複製。 This document is issued by the Company subject to its General Conditions of Service printed overleaf, available on request or accessible at <u>www.sgs.com/terms\_and\_conditions.htm</u> and for electronic format documents, subject to Terms and Conditions for Electronic Documents at <u>www.sgs.com/terms\_ad\_conditions.htm</u> and for electronic format therein. Any holder of this document is advised that information contained hereon reflects the Company's findings at the time of its intervention only and within the limits of Client's instructions, if any. The Company's sole responsibility is to its Client and this document does not exonerate parties to a transaction from exercising all their rights and obligations under the transaction documents. This document cannot be reproduced except in full, without prior written approval of the Company. Any unauthorized alteration, forgery or falsification of the content or appearance of this document is unlawful and offenders may be prosecuted to the fullest extent of the law.





### AWAN

	Max. SAR (1g) (Unit: W/Kg)								
Antenna	Band	Measured	Reported	Channel	Position				
	WLAN 802.11b	0.59	0.59	1	Top side				
	WLAN 802.11ac(80M) 5.2G	0.39	0.39	42	Top side				
	WLAN 802.11ac(80M) 5.3G	0.21	0.21	58	Top side				
Main	WLAN 802.11ac(80M) 5.6G	0.19	0.20	138	Top side				
	WLAN 802.11ac(160M) 5.6G	0.23	0.23	114	Top side				
	WLAN 802.11ac(80M) 5.8G	0.25	0.26	155	Top side				
	WLAN 802.11b	0.44	0.45	11	Top side				
	WLAN 802.11n(40M)	0.61	0.62	4	Top side				
	Bluetooth(GFSK)	0.05	0.06	39	Top side				
	WLAN 802.11ac(80M) 5.2G	0.60	0.60	42	Top side				
Aux	WLAN 802.11ac(80M) 5.3G	0.62	0.63	58	Top side				
	WLAN 802.11ac(80M) 5.6G	0.83	0.83	138	Top side				
	WLAN 802.11ac(160M) 5.6G	0.45	0.45	114	Top side				
	WLAN 802.11ac(80M) 5.8G	0.77	0.77	155	Top side				

Unless otherwise stated the results shown in this test report refer only to the sample(s) tested and such sample(s) are retained for 90 days only.

t (886-2) 2299-3279

除非另有說明,此報告結果僅對測試之樣品負責,同時此樣品僅保留90天。本報告未經本公司書面許可,不可部份複製。 This document is issued by the Company subject to its General Conditions of Service printed overleaf, available on request or accessible at <u>www.sgs.com/terms\_and\_conditions.htm</u> and for electronic format documents, subject to Terms and Conditions for Electronic Documents at <u>www.sgs.com/terms\_ad\_conditions.htm</u> and for electronic format therein. Any holder of this document is advised that information contained hereon reflects the Company's findings at the time of its intervention only and within the limits of Client's instructions, if any. The Company's sole responsibility is to its Client and this document does not exonerate parties to a transaction from exercising all their rights and obligations under the transaction documents. This document cannot be reproduced except in full, without prior written approval of the Company. Any unauthorized alteration, forgery or falsification of the content or appearance of this document is unlawful and offenders may be prosecuted to the fullest extent of the law.



Report No. : EN/2019/40003 Page: 8 of 110

#### HONG-BO

	Max. SAR (1g) (Unit: W/Kg)								
Antenna	Band	Measured	Reported	Channel	Position				
	WLAN 802.11b	0.55	0.55	1	Top side				
	WLAN 802.11ac(80M) 5.2G	0.67	0.68	42	Top side				
	WLAN 802.11ac(80M) 5.3G	0.69	0.69	58	Top side				
Main	WLAN 802.11ac(80M) 5.6G	1.06	1.07	138	Top side				
	WLAN 802.11ac(160M) 5.6G	0.68	0.68	114	Top side				
	WLAN 802.11ac(80M) 5.8G	0.95	0.96	155	Top side				
	WLAN 802.11b	0.48	0.48	11	Top side				
	WLAN 802.11n(40M)	0.73	0.75	4	Top side				
	Bluetooth(GFSK)	0.07	0.07	39	Top side				
	WLAN 802.11ac(80M) 5.2G	0.55	0.55	42	Top side				
Aux	WLAN 802.11ac(80M) 5.3G	0.48	0.49	58	Top side				
	WLAN 802.11ac(80M) 5.6G	0.76	0.76	138	Top side				
	WLAN 802.11ac(160M) 5.6G	0.72	0.73	114	Top side				
	WLAN 802.11ac(80M) 5.8G	0.69	0.69	155	Top side				

Unless otherwise stated the results shown in this test report refer only to the sample(s) tested and such sample(s) are retained for 90 days only.

除非另有說明,此報告結果僅對測試之樣品負責,同時此樣品僅保留90天。本報告未經本公司書面許可,不可部份複製。 This document is issued by the Company subject to its General Conditions of Service printed overleaf, available on request or accessible at <u>www.sgs.com/terms\_and\_conditions.htm</u> and for electronic format documents, subject to Terms and Conditions for Electronic Documents at <u>www.sgs.com/terms\_ad\_conditions.htm</u> and for electronic format therein. Any holder of this document is advised that information contained hereon reflects the Company's findings at the time of its intervention only and within the limits of Client's instructions, if any. The Company's sole responsibility is to its Client and this document does not exonerate parties to a transaction from exercising all their rights and obligations under the transaction documents. This document cannot be reproduced except in full, without prior written approval of the Company. Any unauthorized alteration, forgery or falsification of the content or appearance of this document is unlawful and offenders may be prosecuted to the fullest extent of the law.



### **Antenna Information**

	Tablet mode									
Vendor		HONG-BO								
Antenna		Main Aux								
Part Number	6036B0234501(260-27275)					6036B02	233201(26	0-27274)		
Frequency	2.4	5.2	5.3	5.6	5.8	2.4	5.2	5.3	5.6	5.8
Gain (dBi)	-2.42	-2.99	-2.99	-2.26	-2.26	-2.98	2.55	2.55	2.4	1.89

	Laptop mode									
Vendor	HONG-BO									
Antenna		Main Aux								
Part Number	6036B0234501(260-27275)					6036B02	233201(26	0-27274)		
Frequency	2.4 5.2 5.3 5.6 5.8 2.4 5.2 5.3 5.6				5.6	5.8				
Gain (dBi)	1.57	-0.29	0.19	1.00	1.00	-9.57	-9.76	-9.76	-8.45	-8.92

	Tablet mode									
Vendor		AWAN Corporation								
Antenna		Main					Aux			
Part Number	6	036B0234	1001(ANP	6Y-100282	2)	6036B0234301(ANP6Y-100281)				
Frequency	2.4	5.2	5.3	5.6	5.8	.8 2.4 5.2 5.3 5.6			5.6	5.8
Gain (dBi)	-5.40	-3.16	-1.47	-2.19	-3.65	-4.96	-3.46	-3.46	-2.65	-4.34

	Laptop mode									
Vendor		AWAN Corporation								
Antenna		Main					Aux			
Part Number	6	036B0234	1001(ANP	6Y-100282	2)	6036B0234301(ANP6Y-100281)				
Frequency	2.4	5.2	5.3	5.6	5.8	8 2.4 5.2 5.3 5.6			5.6	5.8
Gain (dBi)	-2.67	-5.02	-2.82	-2.98	-3.24	-4.76	-3.69	-3.21	-2.53	-3.55

Unless otherwise stated the results shown in this test report refer only to the sample(s) tested and such sample(s) are retained for 90 days only.

除非另有說明,此報告結果僅對測試之樣品負責,同時此樣品僅保留90天。本報告未經本公司書面許可,不可部份複製。 This document is issued by the Company subject to its General Conditions of Service printed overleaf, available on request or accessible at <u>www.sgs.com/terms\_and\_conditions.htm</u> and for electronic format documents, subject to Terms and Conditions for Electronic Documents at <u>www.sgs.com/terms\_ad\_conditions.htm</u> and for electronic format therein. Any holder of this document is advised that information contained hereon reflects the Company's findings at the time of its intervention only and within the limits of Client's instructions, if any. The Company's sole responsibility is to its Client and this document does not exonerate parties to a transaction from exercising all their rights and obligations under the transaction documents. This document cannot be reproduced except in full, without prior written approval of the Company. Any unauthorized alteration, forgery or falsification of the content or appearance of this document is unlawful and offenders may be prosecuted to the fullest extent of the law.



power table:									
Antenna	SI	SO	MIMO						
Band	Chain 0	Chain 1	Chain0+1						
WLAN802.11b	V	V	-						
WLAN802.11g	V	V	-						
WLAN802.11n(20M)	V	V	V						
WLAN802.11n(40M)	V	V	V						
WLAN802.11ax(20M)	V	V	V						
WLAN802.11ax(40M)	V	V	V						
WLAN802.11a	V	V	-						
WLAN802.11n(20M) 5G	V	V	V						
WLAN802.11n(40M) 5G	V	V	V						
WLAN802.11ac(20M) 5G	V	V	V						
WLAN802.11ac(40M) 5G	V	V	V						
WLAN802.11ac(80M) 5G	V	V	V						
WLAN802.11ac(160M) 5G	V	V	V						
WLAN802.11ax(20M) 5G	V	V	V						
WLAN802.11ax(40M) 5G	V	V	V						
WLAN802.11ax(80M) 5G	V	V	V						
WLAN802.11ax(160M) 5G	V	V	V						

# WLAN802.11 a/b/g/n/ax(20M/40M)/ac/ax(20M/40M/80M/160M) conducted nower table.

Unless otherwise stated the results shown in this test report refer only to the sample(s) tested and such sample(s) are retained for 90 days only.

t (886-2) 2299-3279

除非另有說明,此報告結果僅對測試之樣品負責,同時此樣品僅保留90天。本報告未經本公司書面許可,不可部份複製。 This document is issued by the Company subject to its General Conditions of Service printed overleaf, available on request or accessible at <u>www.sgs.com/terms\_and\_conditions.htm</u> and for electronic format documents, subject to Terms and Conditions for Electronic Documents at <u>www.sgs.com/terms\_ad\_conditions.htm</u> and for electronic format therein. Any holder of this document is advised that information contained hereon reflects the Company's findings at the time of its intervention only and within the limits of Client's instructions, if any. The Company's sole responsibility is to its Client and this document does not exonerate parties to a transaction from exercising all their rights and obligations under the transaction documents. This document cannot be reproduced except in full, without prior written approval of the Company. Any unauthorized alteration, forgery or falsification of the content or appearance of this document is unlawful and offenders may be prosecuted to the fullest extent of the law.



#### Tablet mode

		Au	x antenna			
Band	Mode	Channel	Frequency (MHz)	Data Rate	Max. Rated Avg. Power + Max. Tolerance (dBm)	Average power (dBm)
		1	2412		17.50	17.45
		6	2437		17.50	17.44
	802.11b	11	2462	1Mbps	17.50	17.46
		12	2467		17.50	17.40
		13	2472		15.25	15.24
		1	2412		17.00	16.95
		2	2417		17.50	17.41
		6	2437		17.50	17.42
	802.11g	10	2457	6Mbps	17.50	17.38
		11	2462		16.00	15.90
		12	2467		13.50	13.41
		13	2472		11.50	11.42
2450 MHz		1	2412		17.00	16.90
		2	2417		17.50	17.43
		6	2437		17.50	17.40
	802.11n20-HT0	10	2457	MCS0	17.50	17.41
		11	2462		16.00	15.90
		12	2467		13.50	13.42
		13	2472		11.50	11.38
		1	2412		17.00	16.90
		2	2417		17.50	17.38
		6	2437		17.50	17.41
	802.11ax20-HE0	10	2457	MCS0	17.50	17.40
		11	2462		16.00	15.94
		12	2467		13.50	13.41
		13	2472		11.50	11.40

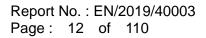
Unless otherwise stated the results shown in this test report refer only to the sample(s) tested and such sample(s) are retained for 90 days only.

除非另有說明,此報告結果僅對測試之樣品負責,同時此樣品僅保留90天。本報告未經本公司書面許可,不可部份複製。 This document is issued by the Company subject to its General Conditions of Service printed overleaf, available on request or accessible at <u>www.sgs.com/terms\_and\_conditions.htm</u> and for electronic format documents, subject to Terms and Conditions for Electronic Documents at <u>www.sgs.com/terms\_ad\_conditions.htm</u> and for electronic format therein. Any holder of this document is advised that information contained hereon reflects the Company's findings at the time of its intervention only and within the limits of Client's instructions, if any. The Company's induced of this document is advised information contained reliefor reliefor the company's induced at the time of its intervention only and within the initial contained information contained reliefor reliefor the company's induced at the time of its relieformer and the induced at the time of its client as a structure of the induced at the time of its client as a structure of the company's induced at the time of its client as a structure of the induced at the time of its client as a structure of the its client as a structure of the company's induced at the time of its client as a structure of the time o prosecuted to the fullest extent of the law.

No.134,Wu Kung Road, New Taipei Industrial Park, Wuku District, New Taipei City, Taiwan 24803/新北市五股區新北產業園區五工路 134號 SGS Taiwan Ltd.

f (886-2) 2298-0488

www.tw.sgs.com



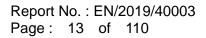


		Aux	k antenna			
Band	Mode	Channel	Frequency (MHz)	Data Rate	Max. Rated Avg. Power + Max. Tolerance (dBm)	Average power (dBm)
		3	2422		16.50	16.40
	802.11n40-HT0	4	2427	MCS0	17.50	17.40
		6	2437		16.75	16.72
		8	2447		16.00	16.00
		9	2452		15.50	15.49
		10	2457		12.50	12.38
2450 MHz		11	2462		12.00	11.97
2430 1011 12		3	2422		16.50	16.44
		4	2427		17.50	17.42
		6	2437		16.75	16.69
	802.11ax40-HE0	8	2447	MCS0	16.00	15.92
		9	2452		15.50	15.38
		10	2457		12.50	12.39
		11	2462		12.00	11.94

除非另有說明,此報告結果僅對測試之樣品負責,同時此樣品僅保留90天。本報告未經本公司書面許可,不可部份複製。 This document is issued by the Company subject to its General Conditions of Service printed overleaf, available on request or accessible at <u>www.sgs.com/terms\_and\_conditions.htm</u> and for electronic format documents, subject to Terms and Conditions for Electronic Documents at <u>www.sgs.com/terms\_ad\_conditions.htm</u> and for electronic format therein. Any holder of this document is advised that information contained hereon reflects the Company's findings at the time of its intervention only and within the limits of Client's instructions, if any. The Company's sole responsibility is to its Client and this document does not exonerate parties to a transaction from exercising all their rights and obligations under the transaction documents. This document cannot be reproduced except in full, without prior written approval of the Company. Any unauthorized alteration, forgery or falsification of the content or appearance of this document is unlawful and offenders may be prosecuted to the fullest extent of the law.

No.134,Wu Kung Road, New Taipei Industrial Park, Wuku District, New Taipei City, Taiwan 24803/新北市五股區新北產業園區五工路 134號 SGS Taiwan Ltd.

t (886-2) 2299-3279 台灣檢驗科技股份有限公司

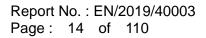




		Aux a	antenna			
Band	Mode	Channel	Frequency (MHz)	Data Rate	Max. Rated Avg. Power + Max. Tolerance (dBm)	Average power (dBm)
		36	5180		15.50	15.40
	802.11a	40	5200	GMbaa	15.50	15.42
	ouz.11a	44	5220	6Mbps	15.50	15.41
		48	5240		15.50	15.43
		36	5180		15.50	15.41
	900 11×00 UT0	40	5200	MCS0	15.50	15.46
	802.11n20-HT0	44	5220	IVIC50	15.50	15.45
		48	5240		15.50	15.44
		36	5180		15.50	15.47
	802.11ac20-VHT0	40	5200	MCS0	15.50	15.41
	802.11ac20-0110	44	5220	IVICSU	15.50	15.40
		48	5240		15.50	15.43
5.15-5.25 GHz		36	5180		15.50	15.44
5.15-5.25 GHz		40	5200	MCS0	15.50	15.45
	802.11ax20-HE0	44	5220	IVICSU	15.50	15.43
		48	5240		15.50	15.41
	000 11 × 10 LITO	38	5190	MOCO	15.50	15.42
	802.11n40-HT0	46	5230	MCS0	15.50	15.44
	802.11ac40-VHT0	38	5190	MCS0	15.50	15.42
	002.118040-1110	46	5230	IVICSU	15.50	15.40
	802.11ax40-HE0	38	5190	MCS0	15.50	15.44
	002.11aX40-EU	46	5230	IVIC SU	15.50	15.46
	802.11ac80-VHT0	42	5210	MCS0	15.50	15.48
	802.11ax80-HE0	42	5210	MCS0	15.50	15.46
	802.11ac160-VHT0	50	5250	MCS0	14.50	14.44
	802.11ax160-HE0	50	5250	MCS0	14.50	14.46

除非另有說明,此報告結果僅對測試之樣品負責,同時此樣品僅保留90天。本報告未經本公司書面許可,不可部份複製。 This document is issued by the Company subject to its General Conditions of Service printed overleaf, available on request or accessible at <u>www.sgs.com/terms\_and\_conditions.htm</u> and for electronic format documents, subject to Terms and Conditions for Electronic Documents at <u>www.sgs.com/terms\_ad\_conditions.htm</u> and for electronic format therein. Any holder of this document is advised that information contained hereon reflects the Company's findings at the time of its intervention only and within the limits of Client's instructions, if any. The Company's sole responsibility is to its Client and this document does not exonerate parties to a transaction from exercising all their rights and obligations under the transaction documents. This document cannot be reproduced except in full, without prior written approval of the Company. Any unauthorized alteration, forgery or falsification of the content or appearance of this document is unlawful and offenders may be prosecuted to the fullest extent of the law.

No.134,Wu Kung Road, New Taipei Industrial Park, Wuku District, New Taipei City, Taiwan 24803/新北市五股區新北產業園區五工路 134號 SGS Taiwan Ltd. t (886-2) 2299-3279



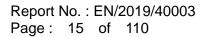


		Aux	antenna			
Band	Mode	Channel	Frequency (MHz)	Data Rate	Max. Rated Avg. Power + Max. Tolerance (dBm)	Average power (dBm)
		52	5260		15.50	15.40
	802.11a	56	5280	GMbba	15.50	15.46
	602.11a	60	5300	6Mbps	15.50	15.41
		64	5320		15.50	15.44
		52	5260		15.50	15.41
	802.11n20-HT0	56	5280	MCS0	15.50	15.42
		60	5300	IVIC SU	15.50	15.45
		64	5320		15.50	15.47
	802.11ac20-VHT0	52	5260		15.50	15.44
		56	5280	MCS0	15.50	15.40
		60	5300		15.50	15.47
5.25-5.35 GHz		64	5320		15.50	15.43
5.25-5.55 0112		52	5260		15.50	15.47
	802.11ax20-HE0	56	5280	MCS0	15.50	15.46
	002.118,20-1120	60	5300	10030	15.50	15.45
		64	5320		15.50	15.41
	802.11n40-HT0	54	5270	MCS0	15.50	15.43
	002.11140-1110	62	5310	NIC SU	15.50	15.47
	802.11ac40-VHT0	54	5270	MCS0	15.50	15.45
	002.110040-01110	62	5310	10000	15.50	15.42
	802.11ax40-HE0	54	5270	MCS0	15.50	15.47
		62	5310		15.50	15.43
	802.11ac80-VHT0	58	5290	MCS0	15.50	15.48
	802.11ax80-HE0	58	5290	MCS0	15.50	15.45

t (886-2) 2299-3279

除非另有說明,此報告結果僅對測試之樣品負責,同時此樣品僅保留90天。本報告未經本公司書面許可,不可部份複製。 This document is issued by the Company subject to its General Conditions of Service printed overleaf, available on request or accessible at <u>www.sgs.com/terms\_and\_conditions.htm</u> and for electronic format documents, subject to Terms and Conditions for Electronic Documents at <u>www.sgs.com/terms\_ad\_conditions.htm</u> and for electronic format therein. Any holder of this document is advised that information contained hereon reflects the Company's findings at the time of its intervention only and within the limits of Client's instructions, if any. The Company's sole responsibility is to its Client and this document does not exonerate parties to a transaction from exercising all their rights and obligations under the transaction documents. This document cannot be reproduced except in full, without prior written approval of the Company. Any unauthorized alteration, forgery or falsification of the content or appearance of this document is unlawful and offenders may be prosecuted to the fullest extent of the law.

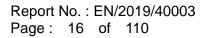
```
www.tw.sgs.com
```





		Auxa	antenna			
Band	Mode	Channel	Frequency (MHz)	Data Rate	Max. Rated Avg. Power + Max. Tolerance (dBm)	Average power (dBm)
		100	5500		15.50	15.44
		104	5520		15.50	15.41
	802.11a	116	5580	6Mbps	15.50	15.42
	002.11a	120	5600	olviops	15.50	15.43
		136	5680		15.50	15.45
		140	5700		15.50	15.46
		100	5500		15.50	15.42
		104	5520		15.50	15.47
	802.11n20-HT0	116	5580		15.50	15.45
		120	5600	MCS0	15.50	15.40
		136	5680		15.50	15.46
		140	5700		15.50	15.44
		144	5720		15.50	15.41
5600 MHz		100	5500		15.50	15.46
		104	5520		15.50	15.44
		116	5580		15.50	15.41
	802.11ac20-VHT0	120	5600	MCS0	15.50	15.45
		136	5680		15.50	15.42
		140	5700		15.50	15.40
		144	5720		15.50	15.43
		100	5500		15.50	15.43
		104	5520		15.50	15.46
		116	5580		15.50	15.44
	802.11ax20-HE0	120	5600	MCS0	15.50	15.48
		136	5680		15.50	15.41
		140	5700		15.50	15.45
		144	5720		15.50	15.42

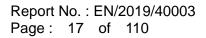
除非另有說明,此報告結果僅對測試之樣品負責,同時此樣品僅保留90天。本報告未經本公司書面許可,不可部份複製。 This document is issued by the Company subject to its General Conditions of Service printed overleaf, available on request or accessible at <u>www.sgs.com/terms\_and\_conditions.htm</u> and for electronic format documents, subject to Terms and Conditions for Electronic Documents at <u>www.sgs.com/terms\_ad\_conditions.htm</u> and for electronic format therein. Any holder of this document is advised that information contained hereon reflects the Company's findings at the time of its intervention only and within the limits of Client's instructions, if any. The Company's sole responsibility is to its Client and this document does not exonerate parties to a transaction from exercising all their rights and obligations under the transaction documents. This document cannot be reproduced except in full, without prior written approval of the Company. Any unauthorized alteration, forgery or falsification of the content or appearance of this document is unlawful and offenders may be prosecuted to the fullest extent of the law.





		Auxa	antenna			
Band	Mode	Channel	Frequency (MHz)	Data Rate	Max. Rated Avg. Power + Max. Tolerance (dBm)	Average power (dBm)
		102	5510		15.50	15.40
		110	5550		15.50	15.41
	802.11n40-HT0	118	5590	MCS0	15.50	15.43
		134	5670		15.50	15.46
		142	5710		15.50	15.44
		102	5510		15.50	15.43
		110	5550		15.50	15.46
	802.11ac40-VHT0	118	5590	MCS0	15.50	15.42
		134	5670		15.50	15.40
		142	5710		15.50	15.44
		102	5510		15.50	15.43
5600 MHz		110	5550		15.50	15.44
	802.11ax40-HE0	118	5590	MCS0	15.50	15.41
		134	5670		15.50	15.45
		142	5710		15.50	15.46
		106	5530		15.50	15.46
	802.11ac80-VHT0	122	5610	MCS0	15.50	15.43
		138	5690		15.50	15.49
		106	5530		15.50	15.42
	802.11ax80-HE0	122	5610	MCS0	15.50	15.40
		138	5690		15.50	15.43
	802.11ac160-VHT0	114	5570	MCS0	15.50	15.41
	802.11ax160-HE0	114	5570	MCS0	15.00	14.95

除非另有說明,此報告結果僅對測試之樣品負責,同時此樣品僅保留90天。本報告未經本公司書面許可,不可部份複製。 This document is issued by the Company subject to its General Conditions of Service printed overleaf, available on request or accessible at <u>www.sgs.com/terms\_and\_conditions.htm</u> and for electronic format documents, subject to Terms and Conditions for Electronic Documents at <u>www.sgs.com/terms\_ad\_conditions.htm</u> and for electronic format therein. Any holder of this document is advised that information contained hereon reflects the Company's findings at the time of its intervention only and within the limits of Client's instructions, if any. The Company's sole responsibility is to its Client and this document does not exonerate parties to a transaction from exercising all their rights and obligations under the transaction documents. This document cannot be reproduced except in full, without prior written approval of the Company. Any unauthorized alteration, forgery or falsification of the content or appearance of this document is unlawful and offenders may be prosecuted to the fullest extent of the law.

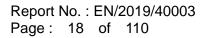




		Aux a	antenna			
Mode	Mode	Channel	Frequency (MHz)	Data Rate	Max. Rated Avg. Power + Max. Tolerance (dBm)	Average power (dBm)
		149	5745		15.50	15.41
	802.11a	157	5785	6Mbps	15.50	15.42
		165	5825		15.50	15.43
		149	5745		15.50	15.42
	802.11n20-HT0	157	5785	MCS0	15.50	15.44
		165	5825		15.50	15.43
		149	5745	MCS0	15.50	15.48
	802.11ac20-VHT0	157	5785		15.50	15.42
		165	5825		15.50	15.44
5800 MHz	802.11ax20-HE0	149	5745		15.50	15.41
3000 10112		157	5785	MCS0	15.50	15.44
		165	5825		15.50	15.45
	802.11n40-HT0	151	5755	MCS0	15.50	15.46
	002.11140-1110	159	5795	WC50	15.50	15.41
	802.11ac40-VHT0	151	5755	MCS0	15.50	15.44
	002.118040-01110	159	5795	NIC SU	15.50	15.43
	802.11ax40-HE0	151	5755	MCS0	15.50	15.42
	002.11ax40-11L0	159	5795	10000	15.50	15.41
	802.11ac80-VHT0	155	5775	MCS0	15.50	15.49
	802.11ax80-HE0	155	5775	MCS0	15.50	15.44

t (886-2) 2299-3279

除非另有說明,此報告結果僅對測試之樣品負責,同時此樣品僅保留90天。本報告未經本公司書面許可,不可部份複製。 This document is issued by the Company subject to its General Conditions of Service printed overleaf, available on request or accessible at <u>www.sgs.com/terms\_and\_conditions.htm</u> and for electronic format documents, subject to Terms and Conditions for Electronic Documents at <u>www.sgs.com/terms\_ad\_conditions.htm</u> and for electronic format therein. Any holder of this document is advised that information contained hereon reflects the Company's findings at the time of its intervention only and within the limits of Client's instructions, if any. The Company's sole responsibility is to its Client and this document does not exonerate parties to a transaction from exercising all their rights and obligations under the transaction documents. This document cannot be reproduced except in full, without prior written approval of the Company. Any unauthorized alteration, forgery or falsification of the content or appearance of this document is unlawful and offenders may be prosecuted to the fullest extent of the law.

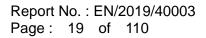




		Mair	n antenna			
Band	Mode	Channel	Frequency (MHz)	Data Rate	Max. Rated Avg. Power + Max. Tolerance (dBm)	Average power (dBm)
		1	2412		17.50	17.50
		6	2437		17.50	17.47
	802.11b	11	2462	1Mbps	17.50	17.46
		12	2467		17.00	17.00
		13	2472		14.50	14.42
		1	2412		17.00	16.99
		2	2417		17.50	17.48
	802.11g	6	2437		17.50	17.47
		10	2457	6Mbps	17.50	17.44
		11	2462		16.00	15.97
		12	2467	]	13.50	13.44
		13	2472		11.50	11.43
2450 MHz		1	2412		17.00	16.94
		2	2417		17.50	17.45
		6	2437		17.50	17.42
	802.11n20-HT0	10	2457	MCS0	17.50	17.44
		11	2462		16.00	15.93
		12	2467		13.50	13.49
		13	2472		11.50	11.49
		1	2412		17.00	16.99
		2	2417		17.50	17.44
		6	2437		17.50	17.47
	802.11ax20-HE0	10	2457	MCS0	17.50	17.48
		11	2462		16.00	15.99
		12	2467		13.50	13.42
		13	2472		11.50	11.45

除非另有說明,此報告結果僅對測試之樣品負責,同時此樣品僅保留90天。本報告未經本公司書面許可,不可部份複製。 This document is issued by the Company subject to its General Conditions of Service printed overleaf, available on request or accessible at <u>www.sgs.com/terms\_and\_conditions.htm</u> and for electronic format documents, subject to Terms and Conditions for Electronic Documents at <u>www.sgs.com/terms\_ad\_conditions.htm</u> and for electronic format therein. Any holder of this document is advised that information contained hereon reflects the Company's findings at the time of its intervention only and within the limits of Client's instructions, if any. The Company's sole responsibility is to its Client and this document does not exonerate parties to a transaction from exercising all their rights and obligations under the transaction documents. This document cannot be reproduced except in full, without prior written approval of the Company. Any unauthorized alteration, forgery or falsification of the content or appearance of this document is unlawful and offenders may be prosecuted to the fullest extent of the law.

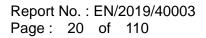
No.134,Wu Kung Road, New Taipei Industrial Park, Wuku District, New Taipei City, Taiwan 24803/新北市五股區新北產業園區五工路 134號 SGS Taiwan Ltd.





		Mair	antenna			
Band	Mode	Channel	Frequency (MHz)	Data Rate	Max. Rated Avg. Power + Max. Tolerance (dBm)	Average power (dBm)
		3	2422		16.50	16.49
		4	2427	MCS0	17.00	16.94
	802.11n40-HT0	6	2437		16.75	16.69
		8	2447		16.00	15.99
		9	2452		15.25	15.23
		10	2457		12.50	12.45
2450 MHz		11	2462		11.50	11.47
2430 1011 12		3	2422		16.50	16.46
		4	2427		17.00	16.95
		6	2437		16.75	16.70
	802.11ax40-HE0	8	2447	MCS0	16.00	15.95
		9	2452		15.25	15.24
		10	2457		12.50	12.48
		11	2462		11.50	11.42

除非另有說明,此報告結果僅對測試之樣品負責,同時此樣品僅保留90天。本報告未經本公司書面許可,不可部份複製。 This document is issued by the Company subject to its General Conditions of Service printed overleaf, available on request or accessible at <u>www.sgs.com/terms\_and\_conditions.htm</u> and for electronic format documents, subject to Terms and Conditions for Electronic Documents at <u>www.sgs.com/terms\_ad\_conditions.htm</u> and for electronic format therein. Any holder of this document is advised that information contained hereon reflects the Company's findings at the time of its intervention only and within the limits of Client's instructions, if any. The Company's sole responsibility is to its Client and this document does not exonerate parties to a transaction from exercising all their rights and obligations under the transaction documents. This document cannot be reproduced except in full, without prior written approval of the Company. Any unauthorized alteration, forgery or falsification of the content or appearance of this document is unlawful and offenders may be prosecuted to the fullest extent of the law.

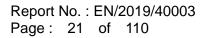




		Main a	antenna			
Band	Mode	Channel	Frequency (MHz)	Data Rate	Max. Rated Avg. Power + Max. Tolerance (dBm)	Average power (dBm)
		36	5180		15.50	15.36
	802.11a	40	5200	6Mbps	15.50	15.38
	002.11a	44	5220	olviops	15.50	15.39
		48	5240		15.50	15.40
		36	5180		15.50	15.38
	802.11n20-HT0	40	5200	MCS0	15.50	15.35
	ооz.тпіz0-пто	44	5220	IVICSU	15.50	15.43
		48	5240		15.50	15.37
	802.11ac20-VHT0	36	5180		15.50	15.38
		40	5200	MCS0	15.50	15.36
		44	5220	NIC30	15.50	15.42
		48	5240		15.50	15.39
5.15-5.25 GHz		36	5180		15.50	15.35
0.10-0.20 GHz	802.11ax20-HE0	40	5200	MCS0	15.50	15.40
	002.11ax20-HEU	44	5220	IVIC SU	15.50	15.38
		48	5240		15.50	15.37
	802.11n40-HT0	38	5190	MCS0	15.50	15.36
	оuz.111140-п10	46	5230	NIC30	15.50	15.38
	802.11ac40-VHT0	38	5190	MCS0	15.50	15.37
	002.118040-1110	46	5230	IVIC SU	15.50	15.39
	802.11ax40-HE0	38	5190	MCS0	15.50	15.37
	002.11aX40-FEU	46	5230	IVIC 30	15.50	15.36
	802.11ac80-VHT0	42	5210	MCS0	15.50	15.44
	802.11ax80-HE0	42	5210	MCS0	15.50	15.37
	802.11ac160-VHT0	50	5250	MCS0	14.50	14.42
	802.11ax160-HE0	50	5250	MCS0	14.50	14.40

t (886-2) 2299-3279

除非另有說明,此報告結果僅對測試之樣品負責,同時此樣品僅保留90天。本報告未經本公司書面許可,不可部份複製。 This document is issued by the Company subject to its General Conditions of Service printed overleaf, available on request or accessible at <u>www.sgs.com/terms\_and\_conditions.htm</u> and for electronic format documents, subject to Terms and Conditions for Electronic Documents at <u>www.sgs.com/terms\_ad\_conditions.htm</u> and for electronic format therein. Any holder of this document is advised that information contained hereon reflects the Company's findings at the time of its intervention only and within the limits of Client's instructions, if any. The Company's sole responsibility is to its Client and this document does not exonerate parties to a transaction from exercising all their rights and obligations under the transaction documents. This document cannot be reproduced except in full, without prior written approval of the Company. Any unauthorized alteration, forgery or falsification of the content or appearance of this document is unlawful and offenders may be prosecuted to the fullest extent of the law.



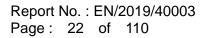


Main antenna								
Band	Mode	Channel	Frequency (MHz)	Data Rate	Max. Rated Avg. Power + Max. Tolerance (dBm)	Average power (dBm)		
		52	5260		15.50	15.43		
	802.11a	56	5280	6 Mbpa	15.50	15.48		
	002.11a	60	5300	6Mbps	15.50	15.42		
		64	5320		15.50	15.41		
		52	5260		15.50	15.45		
	802.11n20-HT0	56	5280	MCS0	15.50	15.44		
	002.111120-F110	60	5300	10030	15.50	15.42		
		64	5320		15.50	15.41		
		52	5260		15.50	15.47		
	802.11ac20-VHT0	56	5280	MCS0	15.50	15.42		
	002.118020-01110	60	5300		15.50	15.45		
5.25-5.35 GHz		64	5320		15.50	15.41		
0.20-0.00 0112		52	5260		15.50	15.43		
	802.11ax20-HE0	56	5280	MCS0	15.50	15.41		
	002.118720-1120	60	5300	10000	15.50	15.48		
		64	5320		15.50	15.42		
	802.11n40-HT0	54	5270	MCS0	15.50	15.45		
	002.1111 <del>4</del> 0-1110	62	5310	10000	15.50	15.41		
	802.11ac40-VHT0	54	5270	MCS0	15.50	15.46		
	002.110040-01110	62	5310	10000	15.50	15.41		
	802.11ax40-HE0 802.11ac80-VHT0	54	5270	MCS0	15.50	15.44		
		62	5310		15.50	15.41		
		58	5290	MCS0	15.50	15.49		
	802.11ax80-HE0	58	5290	MCS0	15.50	15.43		

t (886-2) 2299-3279

除非另有說明,此報告結果僅對測試之樣品負責,同時此樣品僅保留90天。本報告未經本公司書面許可,不可部份複製。 This document is issued by the Company subject to its General Conditions of Service printed overleaf, available on request or accessible at <u>www.sgs.com/terms\_and\_conditions.htm</u> and for electronic format documents, subject to Terms and Conditions for Electronic Documents at <u>www.sgs.com/terms\_ad\_conditions.htm</u> and for electronic format therein. Any holder of this document is advised that information contained hereon reflects the Company's findings at the time of its intervention only and within the limits of Client's instructions, if any. The Company's sole responsibility is to its Client and this document does not exonerate parties to a transaction from exercising all their rights and obligations under the transaction documents. This document cannot be reproduced except in full, without prior written approval of the Company. Any unauthorized alteration, forgery or falsification of the content or appearance of this document is unlawful and offenders may be prosecuted to the fullest extent of the law.

```
www.tw.sgs.com
```





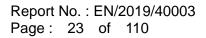
Main antenna								
Band	Mode	Channel	Frequency (MHz)	Data Rate	Max. Rated Avg. Power + Max. Tolerance (dBm)	Average power (dBm)		
		100	5500		15.50	15.47		
		104	5520		15.50	15.44		
	802.11a	116	5580	6Mbpa	15.50	15.43		
	002.11a	120	5600	6Mbps	15.50	15.42		
		136	5680		15.50	15.45		
		140	5700		15.50	15.46		
		100	5500		15.50	15.41		
		104	5520		15.50	15.43		
	802.11n20-HT0	116	5580		15.50	15.44		
		120	5600	MCS0	15.50	15.42		
		136	5680		15.50	15.40		
		140	5700		15.50	15.47		
		144	5720		15.50	15.39		
5600 MHz		100	5500		15.50	15.40		
		104	5520		15.50	15.41		
		116	5580		15.50	15.40		
	802.11ac20-VHT0	120	5600	MCS0	15.50	15.42		
		136	5680		15.50	15.41		
		140	5700		15.50	15.47		
		144	5720		15.50	15.42		
		100	5500		15.50	15.46		
		104	5520		15.50	15.45		
		116	5580		15.50	15.44		
	802.11ax20-HE0	120	5600	MCS0	15.50	15.42		
		136	5680		15.50	15.43		
		140	5700		15.50	15.40		
		144	5720		15.50	15.43		

除非另有說明,此報告結果僅對測試之樣品負責,同時此樣品僅保留90天。本報告未經本公司書面許可,不可部份複製。 This document is issued by the Company subject to its General Conditions of Service printed overleaf, available on request or accessible at <u>www.sgs.com/terms\_and\_conditions.htm</u> and for electronic format documents, subject to Terms and Conditions for Electronic Documents at <u>www.sgs.com/terms\_ad\_conditions.htm</u> and for electronic format therein. Any holder of this document is advised that information contained hereon reflects the Company's findings at the time of its intervention only and within the limits of Client's instructions, if any. The Company's sole responsibility is to its Client and this document does not exonerate parties to a transaction from exercising all their rights and obligations under the transaction documents. This document cannot be reproduced except in full, without prior written approval of the Company. Any unauthorized alteration, forgery or falsification of the content or appearance of this document is unlawful and offenders may be prosecuted to the fullest extent of the law.

No.134,Wu Kung Road, New Taipei Industrial Park, Wuku District, New Taipei City, Taiwan 24803/新北市五股區新北產業園區五工路 134號 SGS Taiwan Ltd. t (886-2) 2299-3279

f (886-2) 2298-0488

www.tw.sgs.com





		Main a	antenna			
Band	Mode	Channel	Frequency (MHz)	Data Rate	Max. Rated Avg. Power + Max. Tolerance (dBm)	Average power (dBm)
		102	5510		15.50	15.47
		110	5550		15.50	15.40
	802.11n40-HT0	118	5590	MCS0	15.50	15.41
		134	5670		15.50	15.42
		142	5710		15.50	15.46
	802.11ac40-VHT0	102	5510		15.50	15.41
		110	5550	MCS0	15.50	15.44
		118	5590		15.50	15.43
		134	5670		15.50	15.44
		142	5710		15.50	15.40
		102	5510		15.50	15.47
5600 MHz		110	5550		15.50	15.43
	802.11ax40-HE0	118	5590	MCS0	15.50	15.41
		134	5670		15.50	15.44
		142	5710		15.50	15.40
		106	5530		15.50	15.46
	802.11ac80-VHT0	122	5610	MCS0	15.50	15.45
		138	5690		15.50	15.48
		106	5530		15.50	15.41
	802.11ax80-HE0	122	5610	MCS0	15.50	15.45
		138	5690		15.50	15.43
	802.11ac160-VHT0	114	5570	MCS0	15.50	15.46
	802.11ax160-HE0	114	5570	MCS0	15.50	15.43

除非另有說明,此報告結果僅對測試之樣品負責,同時此樣品僅保留90天。本報告未經本公司書面許可,不可部份複製。 This document is issued by the Company subject to its General Conditions of Service printed overleaf, available on request or accessible at <u>www.sgs.com/terms\_and\_conditions.htm</u> and for electronic format documents, subject to Terms and Conditions for Electronic Documents at <u>www.sgs.com/terms\_ad\_conditions.htm</u> and for electronic format therein. Any holder of this document is advised that information contained hereon reflects the Company's findings at the time of its intervention only and within the limits of Client's instructions, if any. The Company's sole responsibility is to its Client and this document does not exonerate parties to a transaction from exercising all their rights and obligations under the transaction documents. This document cannot be reproduced except in full, without prior written approval of the Company. Any unauthorized alteration, forgery or falsification of the content or appearance of this document is unlawful and offenders may be prosecuted to the fullest extent of the law.



Main antenna								
Mode	Mode	Channel	Frequency (MHz)	Data Rate	Max. Rated Avg. Power + Max. Tolerance (dBm)	Average power (dBm)		
		149	5745		15.50	15.40		
	802.11a	157	5785	6Mbps	15.50	15.45		
		165	5825		15.50	15.39		
		149	5745		15.50	15.44		
	802.11n20-HT0	157	5785	MCS0	15.50	15.46		
		165	5825		15.50	15.42		
	802.11ac20-VHT0	149	5745	MCS0	15.50	15.45		
		157	5785		15.50	15.41		
		165	5825		15.50	15.43		
5800 MHz		149	5745		15.50	15.39		
3000 1011 12	802.11ax20-HE0	157	5785	MCS0	15.50	15.46		
		165	5825		15.50	15.41		
	802.11n40-HT0	151	5755	MCS0	15.50	15.41		
	002.11140-1110	159	5795	WC00	15.50	15.45		
	802.11ac40-VHT0	151	5755	MCS0	15.50	15.42		
	002.110040-01110	159	5795	10000	15.50	15.41		
	802.11ax40-HE0	151	5755	MCS0	15.50	15.43		
	002.118,40-1120	159	5795		15.50	15.39		
	802.11ac80-VHT0	155	5775	MCS0	15.50	15.47		
	802.11ax80-HE0	155	5775	MCS0	15.50	15.41		

除非另有說明,此報告結果僅對測試之樣品負責,同時此樣品僅保留90天。本報告未經本公司書面許可,不可部份複製。 This document is issued by the Company subject to its General Conditions of Service printed overleaf, available on request or accessible at <u>www.sgs.com/terms\_and\_conditions.htm</u> and for electronic format documents, subject to Terms and Conditions for Electronic Documents at <u>www.sgs.com/terms\_ad\_conditions.htm</u> and for electronic format therein. Any holder of this document is advised that information contained hereon reflects the Company's findings at the time of its intervention only and within the limits of Client's instructions, if any. The Company's sole responsibility is to its Client and this document does not exonerate parties to a transaction from exercising all their rights and obligations under the transaction documents. This document cannot be reproduced except in full, without prior written approval of the Company. Any unauthorized alteration, forgery or falsification of the content or appearance of this document is unlawful and offenders may be prosecuted to the fullest extent of the law.



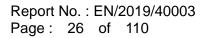
#### Notebook mode

Aux antenna									
Band	Mode	Channel	Frequency (MHz)	Data Rate	Max. Rated Avg. Power + Max. Tolerance (dBm)	Average power (dBm)			
		1	2412		19.50	19.43			
		2	2417		20.50	20.44			
		6	2437		20.50	20.43			
	802.11b	10	2457	1Mbps	20.50	20.41			
		11	2462		19.25	19.21			
		12	2467		17.50	17.50			
		13	2472		15.25	15.25			
		1	2412		17.00	16.89			
		2	2417		19.75	19.67			
		6	2437		19.75	19.69			
	802.11g	10	2457	6Mbps	19.75	19.68			
		11	2462		16.00	15.88			
		12	2467		13.50	13.42			
2450 MHz		13	2472		11.50	11.41			
2430 1011 12		1	2412		17.00	16.87			
		2	2417		19.75	19.69			
		6	2437		19.75	19.67			
	802.11n20-HT0	10	2457	MCS0	19.75	19.71			
		11	2462		16.00	15.90			
		12	2467		13.50	13.42			
		13	2472		11.50	11.40			
		1	2412		17.00	16.89			
		2	2417		19.75	19.71			
		6	2437		19.75	19.65			
	802.11ax20-HE0	10	2457	MCS0	19.75	19.68			
		11	2462		16.00	15.92			
		12	2467		13.50	13.38			
		13	2472		11.50	11.36			

Unless otherwise stated the results shown in this test report refer only to the sample(s) tested and such sample(s) are retained for 90 days only.

除非另有說明,此報告結果僅對測試之樣品負責,同時此樣品僅保留90天。本報告未經本公司書面許可,不可部份複製。 This document is issued by the Company subject to its General Conditions of Service printed overleaf, available on request or accessible at <u>www.sgs.com/terms\_and\_conditions.htm</u> and for electronic format documents, subject to Terms and Conditions for Electronic Documents at <u>www.sgs.com/terms\_ad\_conditions.htm</u> and for electronic format therein. Any holder of this document is advised that information contained hereon reflects the Company's findings at the time of its intervention only and within the limits of Client's instructions, if any. The Company's induced of this document is advised information contained reliefor reliefor the company's induced at the time of its intervention only and within the initial advised in the induced is a structure, and the company's induced at the time of its rights and obligations under the transaction document. This document cannot be reproduced except in full, without prior written approval of the Company. Any unauthorized alteration, forgery or falsification of the content or appearance of this document is unlawful and offenders may be prosecuted to the fullest extent of the law.

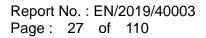
No.134,Wu Kung Road, New Taipei Industrial Park, Wuku District, New Taipei City, Taiwan 24803/新北市五股區新北產業園區五工路 134號 SGS Taiwan Ltd.





	Aux antenna									
Band	Mode	Channel	Frequency (MHz)	Data Rate	Max. Rated Avg. Power + Max. Tolerance (dBm)	Average power (dBm)				
		3	2422		16.50	16.38				
	802.11n40-HT0	4	2427		17.50	16.87				
		6	2437	MCS0	16.75	16.61				
		8	2447		16.00	15.92				
		9	2452		15.50	15.16				
		10	2457		12.50	12.36				
2450 MHz		11	2462		12.00	11.41				
2450 1011 12		3	2422		16.50	16.37				
		4	2427		17.50	16.91				
		6	2437		16.75	16.60				
	802.11ax40-HE0	8	2447	MCS0	16.00	15.90				
		9	2452		15.50	15.13				
		10	2457		12.50	12.38				
		11	2462		12.00	11.36				

除非另有說明,此報告結果僅對測試之樣品負責,同時此樣品僅保留90天。本報告未經本公司書面許可,不可部份複製。 This document is issued by the Company subject to its General Conditions of Service printed overleaf, available on request or accessible at <u>www.sgs.com/terms\_and\_conditions.htm</u> and for electronic format documents, subject to Terms and Conditions for Electronic Documents at <u>www.sgs.com/terms\_ad\_conditions.htm</u> and for electronic format therein. Any holder of this document is advised that information contained hereon reflects the Company's findings at the time of its intervention only and within the limits of Client's instructions, if any. The Company's sole responsibility is to its Client and this document does not exonerate parties to a transaction from exercising all their rights and obligations under the transaction documents. This document cannot be reproduced except in full, without prior written approval of the Company. Any unauthorized alteration, forgery or falsification of the content or appearance of this document is unlawful and offenders may be prosecuted to the fullest extent of the law.

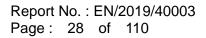




Aux antenna								
Band	Mode	Channel	Frequency (MHz)	Data Rate	Max. Rated Avg. Power + Max. Tolerance (dBm)	Average power (dBm)		
		36	5180		18.50	18.50		
	802.11a	40	5200	6Mbps	20.50	20.49		
	002.11a	44	5220	olviops	20.50	20.45		
		48	5240		20.50	20.48		
		36	5180		18.50	18.49		
	802.11n20-HT0	40	5200	MCS0	20.50	20.44		
	002.11120-F110	44	5220	IVICSU	20.50	20.43		
		48	5240		20.50	20.46		
		36	5180		18.50	18.47		
	802.11ac20-VHT0	40	5200	MCS0	20.50	20.45		
	002.118620-110	44	5220		20.50	20.48		
		48	5240		20.50	20.44		
5.15-5.25 GHz		36	5180		18.50	18.42		
5.15-5.25 GHz	802.11ax20-HE0	40	5200	MCS0	20.50	20.42		
	002.11ax20-HEU	44	5220	IVIC SU	20.50	20.47		
		48	5240		20.50	20.49		
	802.11n40-HT0	38	5190	MCS0	18.50	18.45		
	оuz.111140-п10	46	5230	IVICSU	20.50	20.41		
	802.11ac40-VHT0	38	5190	MCS0	18.50	18.44		
	002.118040-1110	46	5230	NIC30	20.50	20.42		
	802.11ax40-HE0	38	5190	MCS0	18.50	18.46		
	002.11ax40-11L0	46	5230	NIC30	20.50	20.45		
	802.11ac80-VHT0	42	5210	MCS0	18.50	18.47		
	802.11ax80-HE0	42	5210	MCS0	18.50	18.49		
	802.11ac160-VHT0	50	5250	MCS0	14.50	14.49		
	802.11ax160-HE0	50	5250	MCS0	14.50	14.49		

t (886-2) 2299-3279

除非另有說明,此報告結果僅對測試之樣品負責,同時此樣品僅保留90天。本報告未經本公司書面許可,不可部份複製。 This document is issued by the Company subject to its General Conditions of Service printed overleaf, available on request or accessible at <u>www.sgs.com/terms\_and\_conditions.htm</u> and for electronic format documents, subject to Terms and Conditions for Electronic Documents at <u>www.sgs.com/terms\_ad\_conditions.htm</u> and for electronic format therein. Any holder of this document is advised that information contained hereon reflects the Company's findings at the time of its intervention only and within the limits of Client's instructions, if any. The Company's sole responsibility is to its Client and this document does not exonerate parties to a transaction from exercising all their rights and obligations under the transaction documents. This document cannot be reproduced except in full, without prior written approval of the Company. Any unauthorized alteration, forgery or falsification of the content or appearance of this document is unlawful and offenders may be prosecuted to the fullest extent of the law.

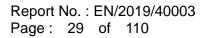




		Auxa	antenna			
Band	Mode	Channel	Frequency (MHz)	Data Rate	Max. Rated Avg. Power + Max. Tolerance (dBm)	Average power (dBm)
		52	5260		20.50	20.41
	802.11a	56	5280	6Mbpc	20.50	20.48
	002.11a	60	5300	6Mbps	20.50	20.49
		64	5320		17.75	17.75
		52	5260		20.50	20.43
	802.11n20-HT0	56	5280	MCS0	20.50	20.41
	002.11120-1110	60	5300	10000	20.50	20.44
		64	5320		17.75	17.68
		52	5260		20.50	20.42
	802.11ac20-VHT0	56	5280	MCS0	20.50	20.43
	002.118020-01110	60	5300		20.50	20.41
5.25-5.35 GHz		64	5320		17.75	17.69
0.20-0.00 0112		52	5260		20.50	20.39
	802.11ax20-HE0	56	5280	MCS0	20.50	20.44
	002.118720-1120	60	5300	NIC30	20.50	20.40
		64	5320		17.75	17.63
	802.11n40-HT0	54	5270	MCS0	20.50	20.42
	002.111140-1110	62	5310	WC00	17.00	17.00
	802.11ac40-VHT0	54	5270	MCS0	20.50	20.42
	002.11a0 <del>1</del> 0-1110	62	5310	10000	17.00	16.93
	802.11ax40-HE0	54	5270	MCS0	20.50	20.44
		62	5310		17.00	16.87
	802.11ac80-VHT0	58	5290	MCS0	18.25	18.15
	802.11ax80-HE0	58	5290	MCS0	18.25	18.14

除非另有說明,此報告結果僅對測試之樣品負責,同時此樣品僅保留90天。本報告未經本公司書面許可,不可部份複製。 This document is issued by the Company subject to its General Conditions of Service printed overleaf, available on request or accessible at <u>www.sgs.com/terms\_and\_conditions.htm</u> and for electronic format documents, subject to Terms and Conditions for Electronic Documents at <u>www.sgs.com/terms\_ad\_conditions.htm</u> and for electronic format therein. Any holder of this document is advised that information contained hereon reflects the Company's findings at the time of its intervention only and within the limits of Client's instructions, if any. The Company's sole responsibility is to its Client and this document does not exonerate parties to a transaction from exercising all their rights and obligations under the transaction documents. This document cannot be reproduced except in full, without prior written approval of the Company. Any unauthorized alteration, forgery or falsification of the content or appearance of this document is unlawful and offenders may be prosecuted to the fullest extent of the law.

No.134,Wu Kung Road, New Taipei Industrial Park, Wuku District, New Taipei City, Taiwan 24803/新北市五股區新北產業園區五工路 134號 SGS Taiwan Ltd. t (886-2) 2299-3279

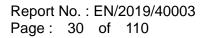




Aux antenna								
Band	Mode	Channel	Frequency (MHz)	Data Rate	Max. Rated Avg. Power + Max. Tolerance (dBm)	Average power (dBm)		
		100	5500		19.00	18.94		
		104	5520		20.50	20.45		
	802.11a	116	5580	6Mbpc	20.50	20.43		
	002.11a	120	5600	6Mbps	20.50	20.46		
		136	5680		20.50	20.49		
		140	5700		18.50	18.50		
		100	5500		19.00	18.92		
		104	5520		20.50	20.47		
	802.11n20-HT0	116	5580		20.50	20.44		
		120	5600	MCS0	20.50	20.43		
		136	5680		20.50	20.44		
		140	5700		18.50	18.45		
		144	5720		20.50	20.47		
5600 MHz		100	5500		19.00	18.99		
		104	5520		20.50	20.43		
		116	5580		20.50	20.46		
	802.11ac20-VHT0	120	5600	MCS0	20.50	20.44		
		136	5680		20.50	20.41		
		140	5700		18.50	18.48		
		144	5720		20.50	20.44		
		100	5500		19.00	18.99		
		104	5520		20.50	20.45		
		116	5580		20.50	20.44		
	802.11ax20-HE0	120	5600	MCS0	20.50	20.48		
		136	5680		20.50	20.43		
		140	5700		18.50	18.46		
		144	5720		20.50	20.43		

除非另有說明,此報告結果僅對測試之樣品負責,同時此樣品僅保留90天。本報告未經本公司書面許可,不可部份複製。 This document is issued by the Company subject to its General Conditions of Service printed overleaf, available on request or accessible at <u>www.sgs.com/terms\_and\_conditions.htm</u> and for electronic format documents, subject to Terms and Conditions for Electronic Documents at <u>www.sgs.com/terms\_ad\_conditions.htm</u> and for electronic format therein. Any holder of this document is advised that information contained hereon reflects the Company's findings at the time of its intervention only and within the limits of Client's instructions, if any. The Company's sole responsibility is to its Client and this document does not exonerate parties to a transaction from exercising all their rights and obligations under the transaction documents. This document cannot be reproduced except in full, without prior written approval of the Company. Any unauthorized alteration, forgery or falsification of the content or appearance of this document is unlawful and offenders may be prosecuted to the fullest extent of the law.

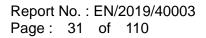
No.134,Wu Kung Road, New Taipei Industrial Park, Wuku District, New Taipei City, Taiwan 24803/新北市五股區新北產業園區五工路 134號 SGS Taiwan Ltd. t (886-2) 2299-3279





		Auxa	antenna			
Band	Mode	Channel	Frequency (MHz)	Data Rate	Max. Rated Avg. Power + Max. Tolerance (dBm)	Average power (dBm)
		102	5510		18.25	18.22
		110	5550		20.50	20.43
	802.11n40-HT0	118	5590	MCS0	20.50	20.42
		134	5670		18.75	18.70
		142	5710		20.50	20.45
		102	5510		18.25	18.24
	802.11ac40-VHT0	110	5550		20.50	20.46
		118	5590	MCS0	20.50	20.47
		134	5670		18.75	18.68
		142	5710		20.50	20.48
		102	5510		18.25	18.21
5600 MHz		110	5550		20.50	20.44
	802.11ax40-HE0	118	5590	MCS0	20.50	20.45
		134	5670		18.75	18.74
		142	5710		20.50	20.43
		106	5530		18.50	18.46
	802.11ac80-VHT0	122	5610	MCS0	19.50	19.49
		138	5690		20.50	20.46
		106	5530		18.50	18.47
	802.11ax80-HE0	122	5610	MCS0	19.50	19.48
		138	5690		20.50	20.46
	802.11ac160-VHT0	114	5570	MCS0	15.00	14.98
	802.11ax160-HE0	114	5570	MCS0	15.00	14.97

除非另有說明,此報告結果僅對測試之樣品負責,同時此樣品僅保留90天。本報告未經本公司書面許可,不可部份複製。 This document is issued by the Company subject to its General Conditions of Service printed overleaf, available on request or accessible at <u>www.sgs.com/terms\_and\_conditions.htm</u> and for electronic format documents, subject to Terms and Conditions for Electronic Documents at <u>www.sgs.com/terms\_ad\_conditions.htm</u> and for electronic format therein. Any holder of this document is advised that information contained hereon reflects the Company's findings at the time of its intervention only and within the limits of Client's instructions, if any. The Company's sole responsibility is to its Client and this document does not exonerate parties to a transaction from exercising all their rights and obligations under the transaction documents. This document cannot be reproduced except in full, without prior written approval of the Company. Any unauthorized alteration, forgery or falsification of the content or appearance of this document is unlawful and offenders may be prosecuted to the fullest extent of the law.





		Aux a	antenna			
Mode	Mode	Channel	Frequency (MHz)	Data Rate	Max. Rated Avg. Power + Max. Tolerance (dBm)	Average power (dBm)
		149	5745		20.50	20.50
	802.11a	157	5785	6Mbps	20.50	20.44
		165	5825		20.50	20.43
	802.11n20-HT0	149	5745		20.50	20.41
		157	5785	MCS0	20.50	20.46
		165	5825		20.50	20.41
	802.11ac20-VHT0	149	5745	MCS0	20.50	20.46
		157	5785		20.50	20.47
		165	5825		20.50	20.40
5800 MHz		149	5745		20.50	20.46
5000 MI 12	802.11ax20-HE0	157	5785	MCS0	20.50	20.47
		165	5825		20.50	20.40
	802.11n40-HT0	151	5755	MCS0	18.50	18.46
	002.11140-1110	159	5795	10000	20.00	19.99
	802.11ac40-VHT0	151	5755	MCS0	18.50	18.42
		159	5795	10000	20.00	19.97
	802.11ax40-HE0	151	5755	MCS0	18.50	18.42
	002.11ax+0-11E0	159	5795	10000	20.00	19.97
	802.11ac80-VHT0	155	5775	MCS0	18.50	18.43
	802.11ax80-HE0	155	5775	MCS0	18.50	18.43

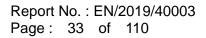
t (886-2) 2299-3279

除非另有說明,此報告結果僅對測試之樣品負責,同時此樣品僅保留90天。本報告未經本公司書面許可,不可部份複製。 This document is issued by the Company subject to its General Conditions of Service printed overleaf, available on request or accessible at <u>www.sgs.com/terms\_and\_conditions.htm</u> and for electronic format documents, subject to Terms and Conditions for Electronic Documents at <u>www.sgs.com/terms\_ad\_conditions.htm</u> and for electronic format therein. Any holder of this document is advised that information contained hereon reflects the Company's findings at the time of its intervention only and within the limits of Client's instructions, if any. The Company's sole responsibility is to its Client and this document does not exonerate parties to a transaction from exercising all their rights and obligations under the transaction documents. This document cannot be reproduced except in full, without prior written approval of the Company. Any unauthorized alteration, forgery or falsification of the content or appearance of this document is unlawful and offenders may be prosecuted to the fullest extent of the law.



Main antenna							
Band	Mode	Channel	Frequency (MHz)	Data Rate	Max. Rated Avg. Power + Max. Tolerance (dBm)	Average power (dBm)	
		1	2412		19.25	19.23	
		2	2417		20.50	20.41	
		6	2437		20.50	20.43	
	802.11b	10	2457	1Mbps	20.50	20.49	
		11	2462		19.25	19.21	
		12	2467		17.00	16.94	
		13	2472		14.50	14.48	
	802.11g	1	2412	6Mbps	17.00	16.98	
		2	2417		20.00	19.95	
		6	2437		20.00	19.94	
		10	2457		20.00	19.96	
		11	2462		16.00	15.92	
		12	2467		13.50	13.46	
0450 MU		13	2472		11.50	11.42	
2450 MHz	802.11n20-HT0	1	2412	MCS0	17.00	16.94	
		2	2417		20.00	19.96	
		6	2437		20.00	19.97	
		10	2457		20.00	19.96	
		11	2462		16.00	15.95	
		12	2467		13.50	13.42	
		13	2472		11.50	11.48	
		1	2412	MCS0	17.00	16.95	
		2	2417		20.00	19.98	
	802.11ax20-HE0	6	2437		20.00	19.93	
		10	2457		20.00	19.96	
		11	2462		16.00	15.95	
		12	2467		13.50	13.42	
		13	2472		11.50	11.43	

除非另有說明,此報告結果僅對測試之樣品負責,同時此樣品僅保留90天。本報告未經本公司書面許可,不可部份複製。 This document is issued by the Company subject to its General Conditions of Service printed overleaf, available on request or accessible at <u>www.sgs.com/terms\_and\_conditions.htm</u> and for electronic format documents, subject to Terms and Conditions for Electronic Documents at <u>www.sgs.com/terms\_ad\_conditions.htm</u> and for electronic format therein. Any holder of this document is advised that information contained hereon reflects the Company's findings at the time of its intervention only and within the limits of Client's instructions, if any. The Company's sole responsibility is to its Client and this document does not exonerate parties to a transaction from exercising all their rights and obligations under the transaction documents. This document cannot be reproduced except in full, without prior written approval of the Company. Any unauthorized alteration, forgery or falsification of the content or appearance of this document is unlawful and offenders may be prosecuted to the fullest extent of the law.



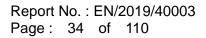


Main antenna							
Band	Mode	Channel	Frequency (MHz)	Data Rate	Max. Rated Avg. Power + Max. Tolerance (dBm)	Average power (dBm)	
		3	2422		16.50	16.45	
	802.11n40-HT0	4	2427	MCS0	17.00	16.99	
		6	2437		16.75	16.68	
		8	2447		16.00	15.92	
		9	2452		15.25	15.24	
		10	2457		12.50	12.44	
2450 MHz		11	2462		11.50	11.43	
	802.11ax40-HE0	3	2422	MCS0	16.50	16.49	
		4	2427		17.00	16.98	
		6	2437		16.75	16.67	
		8	2447		16.00	15.98	
		9	2452		15.25	15.19	
		10	2457		12.50	12.43	
		11	2462		11.50	11.43	

除非另有說明,此報告結果僅對測試之樣品負責,同時此樣品僅保留90天。本報告未經本公司書面許可,不可部份複製。 This document is issued by the Company subject to its General Conditions of Service printed overleaf, available on request or accessible at <u>www.sgs.com/terms\_and\_conditions.htm</u> and for electronic format documents, subject to Terms and Conditions for Electronic Documents at <u>www.sgs.com/terms\_ad\_conditions.htm</u> and for electronic format therein. Any holder of this document is advised that information contained hereon reflects the Company's findings at the time of its intervention only and within the limits of Client's instructions, if any. The Company's sole responsibility is to its Client and this document does not exonerate parties to a transaction from exercising all their rights and obligations under the transaction documents. This document cannot be reproduced except in full, without prior written approval of the Company. Any unauthorized alteration, forgery or falsification of the content or appearance of this document is unlawful and offenders may be prosecuted to the fullest extent of the law.

No.134,Wu Kung Road, New Taipei Industrial Park, Wuku District, New Taipei City, Taiwan 24803/新北市五股區新北產業園區五工路 134號 SGS Taiwan Ltd.

t (886-2) 2299-3279 台灣檢驗科技股份有限公司

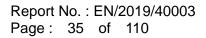




Main antenna						
Band	Mode	Channel	Frequency (MHz)	Data Rate	Max. Rated Avg. Power + Max. Tolerance (dBm)	Average power (dBm)
		36	5180		18.50	18.46
	802.11a	40	5200	6 Mbpo	20.50	20.45
	002.11a	44	5220	6Mbps	20.50	20.42
		48	5240		20.50	20.40
		36	5180		18.50	18.44
	802.11n20-HT0	40	5200	MCS0	20.50	20.46
	оо <u>с.</u> тп20-нто	44	5220	NIC30	20.50	20.49
		48	5240		20.50	20.47
	802.11ac20-VHT0	36	5180		18.50	18.47
		40	5200	MCS0	20.50	20.49
		44	5220	NIC30	20.50	20.47
		48	5240		20.50	20.48
5.15-5.25 GHz	802.11ax20-HE0	36	5180	MCS0	18.50	18.47
5.15-5.25 0112		40	5200		20.50	20.43
		44	5220		20.50	20.44
		48	5240		20.50	20.41
	802.11n40-HT0	38	5190	MCS0	18.50	18.45
		46	5230		20.50	20.49
	802.11ac40-VHT0	38	5190	MCS0	18.50	18.47
		46	5230		20.50	20.47
	802.11ax40-HE0	38	5190	MCS0	18.50	18.46
		46	5230	10000	20.50	20.49
	802.11ac80-VHT0	42	5210	MCS0	18.50	18.44
	802.11ax80-HE0	42	5210	MCS0	18.50	18.45
	802.11ac160-VHT0	50	5250	MCS0	14.50	14.45
	802.11ax160-HE0	50	5250	MCS0	14.50	14.44

t (886-2) 2299-3279

除非另有說明,此報告結果僅對測試之樣品負責,同時此樣品僅保留90天。本報告未經本公司書面許可,不可部份複製。 This document is issued by the Company subject to its General Conditions of Service printed overleaf, available on request or accessible at <u>www.sgs.com/terms\_and\_conditions.htm</u> and for electronic format documents, subject to Terms and Conditions for Electronic Documents at <u>www.sgs.com/terms\_ad\_conditions.htm</u> and for electronic format therein. Any holder of this document is advised that information contained hereon reflects the Company's findings at the time of its intervention only and within the limits of Client's instructions, if any. The Company's sole responsibility is to its Client and this document does not exonerate parties to a transaction from exercising all their rights and obligations under the transaction documents. This document cannot be reproduced except in full, without prior written approval of the Company. Any unauthorized alteration, forgery or falsification of the content or appearance of this document is unlawful and offenders may be prosecuted to the fullest extent of the law.

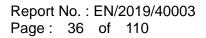




Main antenna						
Band	Mode	Channel	Frequency (MHz)	Data Rate	Max. Rated Avg. Power + Max. Tolerance (dBm)	Average power (dBm)
		52	5260		20.50	20.43
	802.11a	56	5280	GMbba	20.50	20.48
	602.11a	60	5300	6Mbps	20.50	20.45
		64	5320		17.75	17.74
		52	5260		20.50	20.40
	802.11n20-HT0	56	5280	MCS0	20.50	20.39
		60	5300	NICSU	20.50	20.37
		64	5320		17.75	17.62
	802.11ac20-VHT0	52	5260		20.50	20.37
		56	5280	MCS0	20.50	20.38
		60	5300	101000	20.50	20.44
5.25-5.35 GHz		64	5320		17.75	17.66
0.20-0.00 0112	802.11ax20-HE0	52	5260	MCS0	20.50	20.43
		56	5280		20.50	20.44
		60	5300		20.50	20.42
		64	5320		17.75	17.63
	802.11n40-HT0	54	5270	MCS0	20.50	20.44
		62	5310		17.00	16.93
	802.11ac40-VHT0	54	5270	MCS0	20.50	20.43
		62	5310		17.00	16.87
	802.11ax40-HE0	54	5270	MCS0	20.50	20.44
		62	5310		17.00	16.87
	802.11ac80-VHT0	58	5290	MCS0	18.25	18.17
	802.11ax80-HE0	58	5290	MCS0	18.25	18.12

t (886-2) 2299-3279

除非另有說明,此報告結果僅對測試之樣品負責,同時此樣品僅保留90天。本報告未經本公司書面許可,不可部份複製。 This document is issued by the Company subject to its General Conditions of Service printed overleaf, available on request or accessible at <u>www.sgs.com/terms\_and\_conditions.htm</u> and for electronic format documents, subject to Terms and Conditions for Electronic Documents at <u>www.sgs.com/terms\_ad\_conditions.htm</u> and for electronic format therein. Any holder of this document is advised that information contained hereon reflects the Company's findings at the time of its intervention only and within the limits of Client's instructions, if any. The Company's sole responsibility is to its Client and this document does not exonerate parties to a transaction from exercising all their rights and obligations under the transaction documents. This document cannot be reproduced except in full, without prior written approval of the Company. Any unauthorized alteration, forgery or falsification of the content or appearance of this document is unlawful and offenders may be prosecuted to the fullest extent of the law.

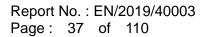




Main antenna						
Band	Mode	Channel	Frequency (MHz)	Data Rate	Max. Rated Avg. Power + Max. Tolerance (dBm)	Average power (dBm)
		100	5500		19.00	18.92
		104	5520		20.50	20.45
	802.11a	116	5580	GMbpo	20.50	20.47
	002.11a	120	5600	6Mbps	20.50	20.44
		136	5680		20.50	20.49
		140	5700		19.00	18.98
		100	5500		19.00	18.96
		104	5520		20.50	20.47
	802.11n20-HT0	116	5580	MCS0	20.50	20.44
		120	5600		20.50	20.48
		136	5680		20.50	20.46
		140	5700		19.00	18.99
		144	5720		20.50	20.43
5600 MHz	802.11ac20-VHT0	100	5500	MCS0	19.00	18.95
		104	5520		20.50	20.49
		116	5580		20.50	20.42
		120	5600		20.50	20.45
		136	5680		20.50	20.44
		140	5700		19.00	18.98
		144	5720		20.50	20.47
	802.11ax20-HE0	100	5500	MCS0	19.00	18.94
		104	5520		20.50	20.49
		116	5580		20.50	20.43
		120	5600		20.50	20.46
		136	5680		20.50	20.47
		140	5700		19.00	18.98
		144	5720		20.50	20.44

除非另有說明,此報告結果僅對測試之樣品負責,同時此樣品僅保留90天。本報告未經本公司書面許可,不可部份複製。 This document is issued by the Company subject to its General Conditions of Service printed overleaf, available on request or accessible at <u>www.sgs.com/terms\_and\_conditions.htm</u> and for electronic format documents, subject to Terms and Conditions for Electronic Documents at <u>www.sgs.com/terms\_ad\_conditions.htm</u> and for electronic format therein. Any holder of this document is advised that information contained hereon reflects the Company's findings at the time of its intervention only and within the limits of Client's instructions, if any. The Company's sole responsibility is to its Client and this document does not exonerate parties to a transaction from exercising all their rights and obligations under the transaction documents. This document cannot be reproduced except in full, without prior written approval of the Company. Any unauthorized alteration, forgery or falsification of the content or appearance of this document is unlawful and offenders may be prosecuted to the fullest extent of the law.

No.134,Wu Kung Road, New Taipei Industrial Park, Wuku District, New Taipei City, Taiwan 24803/新北市五股區新北產業園區五工路 134號 SGS Taiwan Ltd. t (886-2) 2299-3279



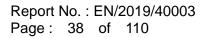


		Main a	antenna				
Band	Mode	Channel	Frequency (MHz)	Data Rate	Max. Rated Avg. Power + Max. Tolerance (dBm)	Average power (dBm)	
		102	5510		18.25	18.20	
		110	5550		20.50	20.43	
	802.11n40-HT0	118	5590	MCS0	20.50	20.42	
		134	5670		19.25	19.22	
		142	5710		20.50	20.45	
		102	5510		18.2518.1920.5020.42		
		110	5550		20.50	20.42	
	802.11ac40-VHT0	118	5590	MCS0	20.50	20.43	
		134	5670		19.25	19.21	
		142	5710		20.50	20.40	
		102	5510		18.25	18.24	
5600 MHz		110	5550		20.50	20.45	
	802.11ax40-HE0	118	5590	MCS0	20.50	20.46	
		134	5670		19.25	19.22	
		142	5710		20.50	20.45	
		106	5530		18.50	18.44	
	802.11ac80-VHT0	122	5610	MCS0	19.50	19.49	
		138	5690		20.50	20.48	
		106	5530		18.50	18.47	
	802.11ax80-HE0	122	5610	MCS0	19.50	19.45	
		138	5690		20.50	20.49	
	802.11ac160-VHT0	114	5570	MCS0	15.50	15.47	
	802.11ax160-HE0	114	5570	MCS0	15.50	15.42	

Unless otherwise stated the results shown in this test report refer only to the sample(s) tested and such sample(s) are retained for 90 days only.

t (886-2) 2299-3279

除非另有說明,此報告結果僅對測試之樣品負責,同時此樣品僅保留90天。本報告未經本公司書面許可,不可部份複製。 This document is issued by the Company subject to its General Conditions of Service printed overleaf, available on request or accessible at <u>www.sgs.com/terms\_and\_conditions.htm</u> and for electronic format documents, subject to Terms and Conditions for Electronic Documents at <u>www.sgs.com/terms\_ad\_conditions.htm</u> and for electronic format therein. Any holder of this document is advised that information contained hereon reflects the Company's findings at the time of its intervention only and within the limits of Client's instructions, if any. The Company's sole responsibility is to its Client and this document does not exonerate parties to a transaction from exercising all their rights and obligations under the transaction documents. This document cannot be reproduced except in full, without prior written approval of the Company. Any unauthorized alteration, forgery or falsification of the content or appearance of this document is unlawful and offenders may be prosecuted to the fullest extent of the law.





		Main a	antenna			
Mode	Mode	Channel	Frequency (MHz)	Data Rate	Max. Rated Avg. Power + Max. Tolerance (dBm)	Average power (dBm)
		149	5745		20.50	20.45
	802.11a	157	5785	6Mbps	20.50	20.42
		165	5825		20.50	20.49
		149	5745		20.50	20.43
	802.11n20-HT0	157	5785	MCS0	20.50	20.41
		165	5825		20.50	20.45
		149	5745		20.50	20.48
	802.11ac20-VHT0	157	5785	MCS0	20.50	20.43
		165	5825		20.50	20.42
5800 MHz		149	5745		20.50	20.48
3000 1011 12	802.11ax20-HE0	157	5785	MCS0	20.50	20.46
		165	5825		20.50	20.48
	802.11n40-HT0	151	5755	MCS0	20.50	20.49
	002.11140-1110	159	5795	MOOU	20.50	20.47
	802.11ac40-VHT0	151	5755	MCS0	20.50	20.42
		159	5795	10000	20.50	20.49
	802.11ax40-HE0	151	5755	MCS0	20.50	20.42
	002.11ax40-11L0	159	5795	10000	20.50	20.48
	802.11ac80-VHT0	155	5775	MCS0	18.75	18.68
	802.11ax80-HE0	155	5775	MCS0	18.75	18.72

Unless otherwise stated the results shown in this test report refer only to the sample(s) tested and such sample(s) are retained for 90 days only.

t (886-2) 2299-3279

除非另有說明,此報告結果僅對測試之樣品負責,同時此樣品僅保留90天。本報告未經本公司書面許可,不可部份複製。 This document is issued by the Company subject to its General Conditions of Service printed overleaf, available on request or accessible at <u>www.sgs.com/terms\_and\_conditions.htm</u> and for electronic format documents, subject to Terms and Conditions for Electronic Documents at <u>www.sgs.com/terms\_ad\_conditions.htm</u> and for electronic format therein. Any holder of this document is advised that information contained hereon reflects the Company's findings at the time of its intervention only and within the limits of Client's instructions, if any. The Company's sole responsibility is to its Client and this document does not exonerate parties to a transaction from exercising all their rights and obligations under the transaction documents. This document cannot be reproduced except in full, without prior written approval of the Company. Any unauthorized alteration, forgery or falsification of the content or appearance of this document is unlawful and offenders may be prosecuted to the fullest extent of the law.



### Bluetooth conducted power table:

			1Mbps		2MI	ops	3Mbps	
Mode	Channel	Frequency (MHz)	Max. Rated Avg. Power + Max. Tolerance (dBm)	Average power (dBm)	Max. Rated Avg. Power + Max. Tolerance (dBm)	Average power (dBm)	Max. Rated Avg. Power + Max. Tolerance (dBm)	Average power (dBm)
	CH 00	2402	9.50	8.99	5.50	5.50	5.50	5.49
BR/EDR	CH 39	2441	9.50	9.34	5.50	5.46	5.50	5.46
	CH 78	2480	9.50	9.33	5.50	5.47	5.50	5.50

Mode	Channel	Frequency	GFSK			
Mode Channel	Channer	(MHz)	Max. Rated Avg.Power + Max. Tolerance (dBm)	Average Output Power (dBm)		
	CH 00	2402		5.48		
LE	CH 19	2440	5.5	5.32		
	CH 39	2480		5.25		

Unless otherwise stated the results shown in this test report refer only to the sample(s) tested and such sample(s) are retained for 90 days only.

t (886-2) 2299-3279

除非另有說明,此報告結果僅對測試之樣品負責,同時此樣品僅保留90天。本報告未經本公司書面許可,不可部份複製。 This document is issued by the Company subject to its General Conditions of Service printed overleaf, available on request or accessible at <u>www.sgs.com/terms\_and\_conditions.htm</u> and for electronic format documents, subject to Terms and Conditions for Electronic Documents at <u>www.sgs.com/terms\_ad\_conditions.htm</u> and for electronic format therein. Any holder of this document is advised that information contained hereon reflects the Company's findings at the time of its intervention only and within the limits of Client's instructions, if any. The Company's sole responsibility is to its Client and this document does not exonerate parties to a transaction from exercising all their rights and obligations under the transaction documents. This document cannot be reproduced except in full, without prior written approval of the Company. Any unauthorized alteration, forgery or falsification of the content or appearance of this document is unlawful and offenders may be prosecuted to the fullest extent of the law.



# **1.4 Test Environment**

Ambient Temperature: 22±2° C Tissue Simulating Liquid: 22±2° C

# **1.5 Operation Description**

Use chipset specific software to control the EUT, and makes it transmit in maximum power. Measurements are performed respectively on the lowest, middle and highest channels of the operating band(s). The EUT is set to maximum power level during all tests, and at the beginning of each test the battery is fully charged.

The device is a convertible laptop computer with RF feature. The device will adjust the maximum output power for different user scenario and EUT was tested as below based on KDB inquiry.

# Tablet mode

Main/Aux antennas: Back/top/bottom/right/left sides\_0mm with reduced power

# Laptop mode

SAR measurement for Laptop SAR with full power is not required since the distance between antenna and user is > 20cm.

Note:

802.11b DSSS SAR Test Requirements:

- 1. SAR is measured for 2.4 GHz 802.11b DSSS mode using the highest measured maximum output power channel, when the reported SAR of the highest measured maximum output power channel for the exposure configuration is  $\leq$ 0.8 W/kg, no further SAR testing is required for 802.11b DSSS in that exposure configuration.
- 2. When the reported SAR is > 0.8 W/kg, SAR is required for that exposure configuration using the next highest measured output power channel. When any reported SAR is > 1.2 W/kg, SAR is required for the third channel; i.e., all channels require testing.

802.11g/n OFDM SAR Test Exclusion Requirements:

3. SAR is not required for 802.11g/n since the highest reported SAR for DSSS is adjusted by the ratio of OFDM to DSSS specified maximum output power and

Unless otherwise stated the results shown in this test report refer only to the sample(s) tested and such sample(s) are retained for 90 days only.

除非另有說明,此報告結果僅對測試之樣品負責,同時此樣品僅保留90天。本報告未經本公司書面許可,不可部份複製。 This document is issued by the Company subject to its General Conditions of Service printed overleaf, available on request or accessible at <u>www.sgs.com/terms\_and\_conditions.htm</u> and for electronic format documents, subject to Terms and Conditions for Electronic Documents at www.sqs.com/terms e-document.htm. Attention is drawn to the limitation of liability, indemnification and jurisdiction issues defined therein. Any holder of this document is advised that information contained hereon reflects the Company's findings at the time of its intervention only and within the limits of Client's instructions, if any. The Company's sole responsibility is to its Client and this document does not exonerate parties to a transaction from exercising all their rights and obligations under the transaction documents. This document cannot be reproduced except in full, without prior written approval of the Company. Any unauthorized alteration, forgery or falsification of the content or appearance of this document is unlawful and offenders may be prosecuted to the fullest extent of the law.



the adjusted SAR is  $\leq 1.2$  W/kg.

Initial Test Configuration:

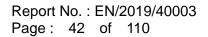
- 4. An initial test configuration is determined for OFDM transmission modes according to the channel bandwidth, modulation and data rate combination(s) with the highest maximum output power specified for production units in each standalone and aggregated frequency band.
- 5. SAR is measured using the highest measured maximum output power channel. When the reported SAR of the initial test configuration is > 0.8 W/kg, SAR measurement is required for the subsequent next highest measured output power channel(s) in the initial test configuration until the reported SAR is  $\leq 1.2$ W/kg or all required channels are tested.
- 6. Since the highest reported SAR for the initial test configuration is adjusted by the ratio of the subsequent test configuration to initial test configuration specified maximum output power and the adjusted SAR is  $\leq$  1.2 W/kg, SAR is not required for subsequent test configuration.
- 7. BT and WLAN Aux use the same antenna path, but they can't transmit at the same time.
- 8. According to KDB447498 D01, testing of other required channels is not required when the reported 1-g SAR for the highest output channel is  $\leq$  0.8 W/kg, when the transmission band is  $\leq$  100 MHz.
- 9. According to KDB865664 D01, SAR measurement variability must be assessed for each frequency band. When the original highest measured SAR is  $\geq 0.8$  W/kg, repeated that measurement once. Perform a second repeated measurement only if the ratio of largest to smallest SAR for the original and first repeated measurements is > 1.20 or when the original or repeated measurement is  $\geq$  1.45 W/kg (~10% from the 1-g SAR limit)
- 10.SAR test exclusion evaluation (based on KDB447498D01) for the surfaces/edges of tablet mode is not required since all the applicable surfaces/edges were tested.
- 11. There are two antenna vendors, one is AWAN, and another is HONG-BO. Both of them were measured fully and respectively.
- 12. Based on FCC guidance, general principles of KDB248227D01 can be applied to 802.11ax to determine initial test configuration with 802.11ax being considered as the highest 802.11 mode for the appropriate frequency band.

Unless otherwise stated the results shown in this test report refer only to the sample(s) tested and such sample(s) are retained for 90 days only.

t (886-2) 2299-3279 台灣檢驗科技股份有限公司

除非另有說明,此報告結果僅對測試之樣品負責,同時此樣品僅保留90天。本報告未經本公司書面許可,不可部份複製。 This document is issued by the Company subject to its General Conditions of Service printed overleaf, available on request or accessible at <u>www.sgs.com/terms\_and\_conditions.htm</u> and for electronic format documents, subject to Terms and Conditions for Electronic Documents at www.sqs.com/terms e-document.htm. Attention is drawn to the limitation of liability, indemnification and jurisdiction issues defined therein. Any holder of this document is advised that information contained hereon reflects the Company's findings at the time of its intervention only and within the limits of Client's instructions, if any. The Company's sole responsibility is to its Client and this document does not exonerate parties to a transaction from exercising all their rights and obligations under the transaction documents. This document cannot be reproduced except in full, without prior written approval of the Company. Any unauthorized alteration, forgery or falsification of the content or appearance of this document is unlawful and offenders may be prosecuted to the fullest extent of the law.

f (886-2) 2298-0488





# 1.6 Operating modes validation by power measurement

The device is a convertible laptop computer with predefined single fixed power to each device modes.

For the operating modes validation, the measured conducted output power is monitored qualitatively to identify the triggering characteristics and recorded quantitatively.

DUT operating mode	Lid Angle description	WLAN TX state		
Lid Close	0° ≤ Lid angle <35 °	No TX Transmission		
Notebook	35° ≤ Lid angle < 130°	Full Power Level		
Non-Notebook mode	$130^{\circ} \le \text{Lid angle} \le 360^{\circ}$	Reduced Power Level		
Stand mode	200° < Lid angle < 345°	Full Power Level		

Intel AX200NGW	WLA	AN Main	WLAN Aux		
Wireless technology	Full power (dBm)	Reduced power (dBm)	Full power (dBm)	Reduced power (dBm)	
WLAN802.11b	20.5	17.5	20.5	17.5	
WLAN802.11g	20	17.5	19.75	17.5	
WLAN802.11n(20M)	20	17.5	19.75	17.5	
WLAN802.11n(40M)	17	17	17.5	17.5	
WLAN802.11ax(20M)	20	17.5	19.75	17.5	
WLAN802.11ax(40M)	17	17	17.5	17.5	
WLAN802.11a 5.2GHz	20.5	15.5	20.5	15.5	
WLAN802.11n(20M) 5.2GHz	20.5	15.5	20.5	15.5	
WLAN802.11n(40M) 5.2GHz	20.5	15.5	20.5	15.5	
WLAN802.11ac(20M) 5.2GHz	20.5	15.5	20.5	15.5	
WLAN802.11ac(40M) 5.2GHz	20.5	15.5	20.5	15.5	
WLAN802.11ac(80M) 5.2GHz	18.5	15.5	18.5	15.5	
WLAN802.11ac(160M) 5.2GHz	14.5	14.5	14.5	14.5	
WLAN802.11ax(20M) 5.2GHz	20.5	15.5	20.5	15.5	
WLAN802.11ax(40M) 5.2GHz	20.5	15.5	20.5	15.5	
WLAN802.11ax(80M) 5.2GHz	18.5	15.5	18.5	15.5	
WLAN802.11ax(160M) 5.2GHz	14.5	14.5	14.5	14.5	
WLAN802.11a 5.3GHz	20.5	15.5	20.5	15.5	
WLAN802.11n(20M) 5.3GHz	20.5	15.5	20.5	15.5	
WLAN802.11n(40M) 5.3GHz	20.5	15.5	20.5	15.5	
WLAN802.11ac(20M) 5.3GHz	20.5	15.5	20.5	15.5	
WLAN802.11ac(40M) 5.3GHz	20.5	15.5	20.5	15.5	
WLAN802.11ac(80M) 5.3GHz	18.25	15.5	18.25	15.5	
WLAN802.11ax(20M) 5.3GHz	20.5	15.5	20.5	15.5	
WLAN802.11ax(40M) 5.3GHz	20.5	15.5	20.5	15.5	
WLAN802.11ax(80M) 5.3GHz	18.25	15.5	18.25	15.5	

Unless otherwise stated the results shown in this test report refer only to the sample(s) tested and such sample(s) are retained for 90 days only.

除非另有說明,此報告結果僅對測試之樣品負責,同時此樣品僅保留<sup>90</sup>天。本報告未經本公司書面許可,不可部份複製。 This document is issued by the Company subject to its General Conditions of Service printed overleaf, available on request or accessible at <u>www.sgs.com/terms\_and\_conditions.htm</u> and for electronic format documents, subject to Terms and Conditions for Electronic Documents at www.sqs.com/terms e-document.htm. Attention is drawn to the limitation of liability, indemnification and jurisdiction issues defined therein. Any holder of this document is advised that information contained hereon reflects the Company's findings at the time of its intervention only and within the limits of Client's instructions, if any. The Company's sole responsibility is to its Client and this document does not exonerate parties to a transaction from exercising all their rights and obligations under the transaction documents. This document cannot be reproduced except in full, without prior written approval of the Company. Any unauthorized alteration, forgery or falsification of the content or appearance of this document is unlawful and offenders may be prosecuted to the fullest extent of the law.

No.134,Wu Kung Road, New Taipei Industrial Park, Wuku District, New Taipei City, Taiwan 24803/新北市五股區新北產業園區五工路 134號 SGS Taiwan Ltd.

f (886-2) 2298-0488



#### Report No. : EN/2019/40003 Page: 43 of 110

Intel AX200NGW	WL	AN Main	WLAN Aux		
Wireless technology	Full power (dBm)	Reduced power (dBm)	Full power (dBm)	Reduced power (dBm)	
WLAN802.11a 5.6GHz	20.5	15.5	20.5	15.5	
WLAN802.11n(20M) 5.6GHz	20.5	15.5	20.5	15.5	
WLAN802.11n(40M) 5.6GHz	20.5	15.5	20.5	15.5	
WLAN802.11ac(20M) 5.6GHz	20.5	15.5	20.5	15.5	
WLAN802.11ac(40M) 5.6GHz	20.5	15.5	20.5	15.5	
WLAN802.11ac(80M) 5.6GHz	20.5	15.5	20.5	15.5	
WLAN802.11ac(160M) 5.6GHz	15.5	15.5	15	15.5	
WLAN802.11ax(20M) 5.6GHz	20.5	15.5	20.5	15.5	
WLAN802.11ax(40M) 5.6GHz	20.5	15.5	20.5	15.5	
WLAN802.11ax(80M) 5.6GHz	20.5	15.5	20.5	15.5	
WLAN802.11ax(160M) 5.6GHz	15.5	15.5	15	15	
WLAN802.11a 5.8GHz	20.5	15.5	20.5	15.5	
WLAN802.11n(20M) 5.8GHz	20.5	15.5	20.5	15.5	
WLAN802.11n(40M) 5.8GHz	20.5	15.5	20	15.5	
WLAN802.11ac(20M) 5.8GHz	20.5	15.5	20.5	15.5	
WLAN802.11ac(40M) 5.8GHz	20.5	15.5	20	15.5	
WLAN802.11ac(80M) 5.8GHz	18.75	15.5	18.5	15.5	
WLAN802.11ax(20M) 5.8GHz	20.5	15.5	20.5	15.5	
WLAN802.11ax(40M) 5.8GHz	20.5	15.5	20	15.5	
WLAN802.11ax(80M) 5.8GHz	18.75	15.5	18.5	15.5	

Unless otherwise stated the results shown in this test report refer only to the sample(s) tested and such sample(s) are retained for 90 days only.

除非另有說明,此報告結果僅對測試之樣品負責,同時此樣品僅保留90天。本報告未經本公司書面許可,不可部份複製。 This document is issued by the Company subject to its General Conditions of Service printed overleaf, available on request or accessible at <u>www.sgs.com/terms\_and\_conditions.htm</u> and for electronic format documents, subject to Terms and Conditions for Electronic Documents at <u>www.sgs.com/terms\_ad\_conditions.htm</u> and for electronic format therein. Any holder of this document is advised that information contained hereon reflects the Company's findings at the time of its intervention only and within the limits of Client's instructions, if any. The Company's sole responsibility is to its Client and this document does not exonerate parties to a transaction from exercising all their rights and obligations under the transaction documents. This document cannot be reproduced except in full, without prior written approval of the Company. Any unauthorized alteration, forgery or falsification of the content or appearance of this document is unlawful and offenders may be prosecuted to the fullest extent of the law.

```
www.tw.sgs.com
```



#### 1.6.1 Results and conclusion

The measured output power versus lid angle is tabulated in the following table, and the triggering verification complies with the device mode / power level declared by the manufacturer.

# Operating mode validation by power measurement

Antenna	Operation mode	Lid angle	802.11b	802.11ac(80M) 5.2G	802.11ac(80M) 5.3G	802.11ac(80M) 5.6G	802.11ac(160M) 5.6G	802.11ac(80M) 5.8G
		0°	n/a	n/a	n/a	n/a	n/a	n/a
		10°	n/a	n/a	n/a	n/a	n/a	n/a
		20°	n/a	n/a	n/a	n/a	n/a	n/a
	Lid close	30° 31°	n/a	n/a	n/a	n/a	n/a	n/a
	-	31° 32°	n/a n/a	n/a n/a	n/a n/a	n/a n/a	n/a n/a	n/a n/a
	· ·	33°	n/a	n/a	n/a	n/a	n/a	n/a
		34°	n/a	n/a	n/a	n/a	n/a	n/a
		35°	20.36	18.43	18.09	20.35	15.49	18.67
		36°	20.34	18.31	18.20	20.49	15.32	18.62
		37°	20.36	18.33	18.23	20.39	15.33	18.56
		38°	20.39	18.31	18.25	20.47	15.46	18.56
		39°	20.33	18.41	18.15	20.48	15.36	18.75
		40° 50°	20.33 20.45	18.50 18.50	18.20 18.11	20.49 20.41	15.32 15.45	18.56 18.58
		60°	20.45	18.48	18.21	20.41	15.39	18.62
		70°	20.31	18.48	18.18	20.33	15.33	18.64
	Notebook	80°	20.43	18.40	18.20	20.37	15.42	18.58
		90°	20.42	18.34	18.06	20.41	15.38	18.72
		100°	20.48	18.31	18.22	20.48	15.43	18.69
		110°	20.38	18.45	18.15	20.46	15.35	18.71
	[	120°	20.50	18.49	18.11	20.38	15.35	18.56
		125°	20.34	18.50	18.16	20.34	15.46	18.66
		126° 127°	20.34 20.49	18.31 18.41	18.16 18.06	20.40 20.36	15.49 15.34	18.67 18.72
		127° 128°	20.49	18.41 18.47	18.06	20.36	15.34	18.72
		120	20.44	18.33	18.13	20.35	15.34	18.68
		130°	17.42	15.45	15.41	15.36	15.31	15.49
		131°	17.38	15.39	15.40	15.39	15.42	15.49
		132°	17.38	15.45	15.33	15.48	15.32	15.32
		133°	17.36	15.42	15.36	15.35	15.36	15.48
		134°	17.31	15.47	15.42	15.45	15.50	15.38
		135°	17.41	15.48	15.32	15.46	15.42	15.35
		140° 150°	17.38	15.35	15.49	15.44	15.34	15.36
		160°	17.34	15.40 15.38	15.43 15.42	15.45 15.40	15.37 15.38	15.46 15.41
	-	170°	17.34	15.32	15.31	15.49	15.33	15.38
		180°	17.50	15.45	15.46	15.35	15.36	15.38
		190°	17.36	15.39	15.37	15.40	15.43	15.41
WLAN Main		200°	17.36	15.37	15.40	15.36	15.45	15.45
		210°	17.43	15.36	15.47	15.38	15.45	15.39
	Non-Notebook	220°	17.40	15.38	15.36	15.38	15.33	15.42
		230°	17.49	15.34	15.49	15.49	15.40	15.42
		240° 250°	17.46 17.40	15.44 15.43	15.40 15.34	15.47 15.36	15.46 15.33	15.49 15.35
		260°	17.40	15.47	15.49	15.43	15.37	15.45
		270°	17.50	15.38	15.39	15.31	15.42	15.49
		280°	17.36	15.49	15.39	15.48	15.49	15.45
		290°	17.43	15.42	15.41	15.31	15.50	15.35
		300°	17.42	15.38	15.33	15.46	15.42	15.48
		310°	17.37	15.49	15.40	15.47	15.49	15.45
		320°	17.39	15.34	15.44	15.33	15.46	15.43
		330° 340°	17.33 17.31	15.41 15.33	15.40 15.40	15.45 15.46	15.42 15.47	15.41 15.32
		340°	17.31	15.33	15.40	15.46	15.47	15.32
		360°	17.31	15.32	15.40	15.38	15.39	15.32
		201°	20.39	18.33	18.12	20.37	15.38	18.64
		202°	20.46	18.47	18.15	20.36	15.48	18.65
		203°	20.39	18.46	18.17	20.39	15.45	18.64
	[	204°	20.44	18.47	18.09	20.33	15.43	18.75
		205°	20.35	18.46	18.25	20.45	15.31	18.57
		210° 220°	20.43 20.44	18.32 18.42	18.10 18.18	20.35 20.31	15.44 15.41	18.72 18.73
		220°	20.44 20.40	18.42	18.18	20.31	15.41	18.73
		230 240°	20.40	18.34	18.10	20.35	15.43	18.61
		250°	20.44	18.42	18.18	20.33	15.40	18.70
		260°	20.36	18.45	18.20	20.44	15.43	18.57
	Stand	270°	20.32	18.47	18.23	20.41	15.31	18.57
		280°	20.48	18.36	18.07	20.36	15.31	18.62
	[	290°	20.38	18.46	18.11	20.40	15.48	18.75
		300°	20.48	18.34	18.22	20.41	15.43	18.66
		310° 320°	20.44 20.50	18.37 18.45	18.20 18.11	20.49	15.50 15.37	18.64 18.66
		320°	20.50	18.45	18.11 18.13	20.48	15.37	18.66
		330°	20.50	18.42	18.13	20.34	15.39	18.65
		340 341°	20.46	18.36	18.23	20.45	15.33	18.74
		342°	20.40	18.42	18.08	20.38	15.48	18.72
	1	343°	20.43	18.41	18.22	20.43	15.40	18.68
						20.37		

Unless otherwise stated the results shown in this test report refer only to the sample(s) tested and such sample(s) are retained for 90 days only.

t (886-2) 2299-3279

除非另有說明,此報告結果僅對測試之樣品負責,同時此樣品僅保留90天。本報告未經本公司書面許可,不可部份複製。 This document is issued by the Company subject to its General Conditions of Service printed overleaf, available on request or accessible at <u>www.sgs.com/terms\_and\_conditions.htm</u> and for electronic format documents, subject to Terms and Conditions for Electronic Documents at <u>www.sgs.com/terms\_ad\_conditions.htm</u> and for electronic format therein. Any holder of this document is advised that information contained hereon reflects the Company's findings at the time of its intervention only and within the limits of Client's instructions, if any. The Company's sole responsibility is to its Client and this document does not exonerate parties to a transaction from exercising all their rights and obligations under the transaction documents. This document cannot be reproduced except in full, without prior written approval of the Company. Any unauthorized alteration, forgery or falsification of the content or appearance of this document is unlawful and offenders may be prosecuted to the fullest extent of the law.

台灣檢驗科技股份有限公司

SGS Taiwan Ltd. 」 No.134,Wu Kung Road, New Taipei Industrial Park, Wuku District, New Taipei City, Taiwan 24803/新北市五股區新北產業園區五工路 134號 f (886-2) 2298-0488

www.tw.sas.com

Member of SGS Group



#### Report No. : EN/2019/40003 Page: 45 of 110

Antenna	Operation mode	Lid angle	802.11b	802.11ac(80M) 5.2G	802.11ac(80M) 5.3G	802.11ac(80M) 5.6G	802.11ac(160M) 5.6G	802.11ac(80M) 5.8G
		344°	20.31	18.50	18.24	20.47	15.33	18.62
		343°	20.38	18.44	18.14	20.41	15.37	18.68
		342° 341°	20.37 20.38	18.48 18.42	18.15 18.15	20.42 20.44	15.50 15.43	18.73 18.69
		340°	20.38	18.32	18.10	20.44	15.35	18.61
		330°	20.30	18.40	18.19	20.50	15.43	18.66
		320°	20.44	18.45	18.16	20.50	15.43	18.72
		310°	20.48	18.50	18.25	20.33	15.32	18.67
		300°	20.31	18.48	18.23	20.33	15.36	18.63
		290°	20.45	18.42	18.10	20.42	15.50	18.69
	Quartal.	280° 270°	20.50	18.42	18.24	20.50	15.34	18.68
	Stand	270° 260°	20.33	18.36 18.47	18.16 18.14	20.44	15.38 15.41	18.64 18.64
		250°	20.35	18.31	18.16	20.47	15.48	18.63
		240°	20.43	18.31	18.07	20.49	15.34	18.69
		230°	20.36	18.33	18.23	20.34	15.42	18.74
		220°	20.46	18.44	18.15	20.42	15.50	18.60
		210°	20.45	18.49	18.11	20.45	15.49	18.74
		205° 204°	20.48 20.34	18.49 18.42	18.21 18.07	20.31 20.32	15.31 15.32	18.67 18.67
		204 203°	20.34	18.42	18.06	20.32	15.50	18.67
		202°	20.47	18.43	18.09	20.33	15.33	18.61
		201°	20.34	18.45	18.18	20.36	15.41	18.74
		360°	17.39	15.37	15.35	15.39	15.36	15.33
		350°	17.40	15.37	15.36	15.50	15.38	15.40
		340°	17.42	15.46	15.39	15.45	15.50	15.36
		330° 320°	17.49 17.38	15.45 15.45	15.50 15.35	15.46 15.47	15.32 15.34	15.39 15.42
		310°	17.38	15.36	15.35	15.47	15.42	15.42
		300°	17.40	15.47	15.31	15.38	15.42	15.31
		290°	17.41	15.36	15.34	15.39	15.45	15.38
		280°	17.31	15.36	15.32	15.43	15.32	15.45
		270°	17.36	15.33	15.42	15.47	15.43	15.47
		260° 250°	17.47 17.36	15.49 15.42	15.34 15.48	15.34 15.31	15.48	15.50 15.37
		250°	17.36	15.42	15.48	15.31	15.41 15.46	15.37
		240 230°	17.32	15.36	15.37	15.43	15.37	15.36
	Non-Notebook	220°	17.37	15.43	15.48	15.38	15.33	15.39
		210°	17.42	15.35	15.45	15.45	15.46	15.39
WLAN Main		200°	17.35	15.38	15.45	15.45	15.42	15.31
		190°	17.43	15.37	15.36	15.48	15.32	15.40
		180° 170°	17.49 17.37	15.46 15.40	15.48 15.32	15.49 15.50	15.48 15.50	15.41 15.45
		160°	17.32	15.46	15.33	15.31	15.49	15.42
		150°	17.37	15.34	15.42	15.41	15.44	15.50
		140°	17.47	15.43	15.31	15.31	15.43	15.39
		135°	17.32	15.41	15.38	15.35	15.50	15.32
		134°	17.43	15.31	15.48	15.41	15.32	15.41
		133° 132°	17.37 17.50	15.47 15.43	15.44 15.47	15.47 15.47	15.35 15.31	15.46 15.42
		132*	17.50	15.43	15.47	15.47	15.31	15.42
		130°	17.40	15.33	15.31	15.50	15.47	15.50
		129°	20.37	18.50	18.08	20.49	15.46	18.62
		128°	20.46	18.46	18.24	20.50	15.42	18.72
		127°	20.33	18.41	18.10	20.39	15.48	18.64
		126°	20.44	18.36	18.09	20.36	15.41	18.69
		125° 120°	20.32 20.44	18.35 18.44	18.21 18.24	20.50 20.38	15.33 15.45	18.57 18.73
		110°	20.34	18.45	18.12	20.30	15.34	18.69
		100°	20.37	18.46	18.19	20.41	15.49	18.67
		90°	20.42	18.38	18.17	20.43	15.47	18.62
	Notebook	80°	20.32	18.46	18.09	20.48	15.35	18.71
		70°	20.42	18.50	18.07	20.40	15.31	18.69
		60° 50°	20.31 20.33	18.35 18.45	18.18 18.22	20.45 20.31	15.32 15.37	18.71 18.75
		40°	20.32	18.37	18.12	20.33	15.47	18.65
		39°	20.32	18.36	18.06	20.33	15.49	18.66
		38°	20.36	18.49	18.22	20.42	15.37	18.72
		37°	20.48	18.44	18.21	20.36	15.49	18.58
		36°	20.37	18.44	18.20	20.42	15.45	18.67
		35° 34°	20.48 n/a	18.48	18.09 n/a	20.36	15.32 n/a	18.74 n/a
		34- 33°	n/a n/a	n/a n/a	n/a n/a	n/a n/a	n/a n/a	n/a n/a
		33°	n/a	n/a	n/a	n/a	n/a	n/a
	Lid close	31°	n/a	n/a	n/a	n/a	n/a	n/a
	Liu ciose	30°	n/a	n/a	n/a	n/a	n/a	n/a
		20°	n/a	n/a	n/a	n/a	n/a	n/a
		10° 0°	n/a n/a	n/a	n/a n/a	n/a	n/a	n/a n/a
		U <sup>-</sup>	n/a	n/a	n/a	n/a	n/a	n/a

Unless otherwise stated the results shown in this test report refer only to the sample(s) tested and such sample(s) are retained for 90 days only.

t (886-2) 2299-3279

除非另有說明,此報告結果僅對測試之樣品負責,同時此樣品僅保留90天。本報告未經本公司書面許可,不可部份複製。 This document is issued by the Company subject to its General Conditions of Service printed overleaf, available on request or accessible at <u>www.sgs.com/terms\_and\_conditions.htm</u> and for electronic format documents, subject to Terms and Conditions for Electronic Documents at <u>www.sgs.com/terms\_ad\_conditions.htm</u> and for electronic format therein. Any holder of this document is advised that information contained hereon reflects the Company's findings at the time of its intervention only and within the limits of Client's instructions, if any. The Company's sole responsibility is to its Client and this document does not exonerate parties to a transaction from exercising all their rights and obligations under the transaction documents. This document cannot be reproduced except in full, without prior written approval of the Company. Any unauthorized alteration, forgery or falsification of the content or appearance of this document is unlawful and offenders may be prosecuted to the fullest extent of the law.

No.134,Wu Kung Road, New Taipei Industrial Park, Wuku District, New Taipei City, Taiwan 24803/新北市五股區新北產業園區五工路 134號 SGS Taiwan Ltd.

f (886-2) 2298-0488

www.tw.sgs.com

Member of SGS Group



#### Report No. : EN/2019/40003 Page: 46 of 110

Antenna	Operation mode	Lid angle	802.11b	802.11n(40M)	802.11ac(80M) 5.2G	802.11ac(80M) 5.3G	802.11ac(80M) 5.6G	802.11ac(160M) 5.6G	802.11ac(80M) 5.8G
		0°	n/a	n/a	n/a	n/a	n/a	n/a	n/a
		10° 20°	n/a n/a	n/a n/a	n/a n/a	n/a n/a	n/a n/a	n/a n/a	n/a n/a
	Lid close	30°	n/a	n/a	n/a	n/a	n/a	n/a	n/a
	Lid close	31°	n/a	n/a	n/a	n/a	n/a	n/a	n/a
		32° 33°	n/a	n/a	n/a	n/a	n/a	n/a	n/a
		33° 34°	n/a n/a	n/a n/a	n/a n/a	n/a n/a	n/a n/a	n/a n/a	n/a n/a
		35°	20.34	17.41	18.38	18.12	20.35	14.96	18.40
		36°	20.43	17.36	18.38	18.06	20.40	14.88	18.40
		37°	20.42	17.40	18.48	18.25	20.34	14.96	18.48
		38° 39°	20.35 20.37	17.38 17.31	18.31 18.44	18.18 18.22	20.49 20.40	14.88 14.88	18.31 18.44
		40°	20.43	17.42	18.32	18.17	20.48	14.91	18.39
		50°	20.50	17.47	18.36	18.18	20.31	14.98	18.39
		60°	20.32	17.35	18.39	18.08	20.45	14.97	18.34
		70°	20.41	17.38	18.40	18.18	20.47	14.92	18.44
	Notebook	80° 90°	20.42 20.33	17.39	18.50 18.31	18.20 18.14	20.48	14.91 14.98	18.46 18.32
		100°	20.33	17.40	18.46	18.10	20.42	14.99	18.36
		110°	20.37	17.34	18.44	18.13	20.38	14.92	18.44
		120°	20.43	17.35	18.47	18.10	20.38	14.88	18.34
		125°	20.43	17.33	18.36	18.22	20.48	14.95	18.42
		126°	20.36	17.36	18.50	18.07	20.40	14.84	18.35
		127°	20.48	17.38	18.41	18.21	20.46	14.90	18.38
		128° 129°	20.43 20.37	17.45 17.36	18.40 18.49	18.25 18.09	20.34 20.34	14.86 14.89	18.41 18.47
		129 130°	17.44	15.37	15.40	15.49	15.35	14.89	15.37
		131°	17.48	15.40	15.42	15.32	15.36	15.00	15.33
		132°	17.35	15.47	15.44	15.35	15.48	14.92	15.38
		133°	17.37	15.38	15.45	15.33	15.37	14.92	15.35
		134°	17.36	15.34	15.46	15.41	15.38	14.98	15.38
		135° 140°	17.40 17.37	15.33 15.47	15.46 15.33	15.45 15.45	15.39 15.39	14.86 14.95	15.34 15.44
		140°	17.37	15.38	15.33	15.45	15.39	14.95	15.50
		160°	17.47	15.36	15.39	15.42	15.49	14.81	15.40
		170°	17.36	15.50	15.49	15.34	15.41	14.87	15.31
		180°	17.49	15.48	15.32	15.43	15.35	14.82	15.35
WLAN Aux		190°	17.40	15.35	15.36	15.45	15.33	14.83	15.32
		200°	17.43	15.34	15.37	15.49	15.39	14.87	15.42
	Non-Notebook	210° 220°	17.46 17.35	15.50 15.40	15.48 15.44	15.33 15.36	15.35 15.43	15.00 14.96	15.39 15.32
		220°	17.35	15.40	15.44	15.36	15.43	14.95	15.32
		240°	17.40	15.35	15.41	15.50	15.38	14.86	15.36
		250°	17.45	15.33	15.31	15.49	15.47	14.95	15.40
		260° 270°	17.47 17.48	15.49 15.47	15.45 15.31	15.42 15.49	15.44 15.37	14.95 14.94	15.48 15.48
		270°	17.48	15.47	15.31	15.49	15.37	14.94	15.48
		290°	17.50	15.41	15.44	15.43	15.32	14.89	15.38
		300°	17.33	15.45	15.34	15.45	15.40	14.92	15.32
		310° 320°	17.35 17.34	15.34 15.46	15.48 15.31	15.43 15.48	15.40 15.40	14.88 14.97	15.49 15.41
		330°	17.35	15.50	15.43	15.35	15.31	14.97	15.35
		340°	17.44	15.49	15.36	15.46	15.50	14.82	15.35
		350° 360°	17.35 17.32	15.33 15.37	15.38 15.46	15.50 15.35	15.44 15.46	14.81 14.87	15.38 15.46
		201°	20.46	15.37	15.46	18.25	20.42	14.87	18.38
		202°	20.32	17.43	18.37	18.16	20.48	14.92	18.36
		203° 204°	20.49 20.33	17.43 17.49	18.34 18.46	18.21 18.19	20.48 20.44	14.87 14.90	18.43 18.48
		204° 205°	20.33	17.49	18.46	18.19	20.44	14.90	18.48
		210°	20.46	17.32	18.39	18.23	20.42	14.89	18.46
		220°	20.47	17.31	18.32	18.25	20.43	14.88	18.39
		230° 240°	20.45 20.34	17.40 17.38	18.31 18.44	18.11 18.24	20.34 20.31	14.87 14.90	18.31 18.38
		240°	20.34	17.45	18.44	18.18	20.50	14.90	18.41
		260°	20.49	17.49	18.39	18.21	20.31	14.85	18.37
	Stand	270°	20.49	17.43	18.36	18.12	20.49	14.89	18.35
		280°	20.31	17.48	18.38	18.12	20.37	14.83	18.31
		290° 300°	20.34 20.41	17.31 17.32	18.35 18.38	18.21 18.19	20.31 20.35	15.00 14.84	18.42 18.44
		310°	20.41	17.32	18.38	18.19	20.35	14.81	18.49
		320°	20.41	17.40	18.44	18.24	20.47	14.92	18.39
		330°	20.35	17.43	18.33	18.15	20.44	14.86	18.41
		340°	20.32	17.46	18.34	18.12	20.37	14.99	18.40
		341°	20.41	17.33	18.43	18.14	20.32	14.97	18.38
		342° 343°	20.49 20.43	17.34 17.41	18.44 18.50	18.25 18.14	20.44 20.44	14.91 14.89	18.35 18.34
		343° 344°	20.43	17.41	18.50	18.14	20.44	14.89	18.34
			20.72	11.55	10.00	10.12	20.00	14.33	10.40

Unless otherwise stated the results shown in this test report refer only to the sample(s) tested and such sample(s) are retained for 90 days only.

t (886-2) 2299-3279

除非另有說明,此報告結果僅對測試之樣品負責,同時此樣品僅保留90天。本報告未經本公司書面許可,不可部份複製。 This document is issued by the Company subject to its General Conditions of Service printed overleaf, available on request or accessible at <u>www.sgs.com/terms\_and\_conditions.htm</u> and for electronic format documents, subject to Terms and Conditions for Electronic Documents at <u>www.sgs.com/terms\_ad\_conditions.htm</u> and for electronic format therein. Any holder of this document is advised that information contained hereon reflects the Company's findings at the time of its intervention only and within the limits of Client's instructions, if any. The Company's sole responsibility is to its Client and this document does not exonerate parties to a transaction from exercising all their rights and obligations under the transaction documents. This document cannot be reproduced except in full, without prior written approval of the Company. Any unauthorized alteration, forgery or falsification of the content or appearance of this document is unlawful and offenders may be prosecuted to the fullest extent of the law.

No.134,Wu Kung Road, New Taipei Industrial Park, Wuku District, New Taipei City, Taiwan 24803/新北市五股區新北產業園區五工路 134號 SGS Taiwan Ltd.

f (886-2) 2298-0488



#### Report No. : EN/2019/40003 Page: 47 of 110

Antenna	Operation mode	Lid angle	802.11b	802.11n(40M)	802.11ac(80M) 5.2G	802.11ac(80M) 5.3G	802.11ac(80M) 5.6G	802.11ac(160M) 5.6G	802.11ac(80M) 5.8G
		344°	20.43	17.33	18.47	18.06	20.32	15.00	18.43
		343°	20.34	17.47	18.39	18.19	20.38	14.84	18.36
		342°	20.38	17.45	18.39	18.18	20.39	14.95	18.33
		341° 340°	20.44 20.32	17.38 17.31	18.49 18.39	18.23 18.16	20.35 20.38	15.00 14.91	18.46 18.45
		340 330°	20.32	17.39	18.47	18.12	20.38	14.91	18.38
		320°	20.48	17.36	18.36	18.10	20.38	14.82	18.39
		310°	20.48	17.47	18.32	18.15	20.50	14.94	18.42
		300°	20.36	17.44	18.34	18.08	20.34	14.96	18.44
		290°	20.35	17.35	18.36	18.16	20.38	14.85	18.49
		280° 270°	20.47 20.49	17.31 17.39	18.39 18.48	18.21 18.09	20.38 20.40	14.87 14.99	18.40 18.44
	Stand	260°	20.49	17.33	18.34	18.11	20.40	14.85	18.35
		250°	20.38	17.42	18.40	18.19	20.31	14.94	18.45
		240°	20.42	17.46	18.50	18.12	20.42	14.96	18.40
		230°	20.41	17.35	18.32	18.08	20.31	14.82	18.34
		220°	20.37	17.36	18.50	18.15	20.43	14.84	18.50
		210°	20.48	17.43	18.33	18.14	20.33	14.93	18.47
		205°	20.32	17.35	18.36	18.25	20.33	14.90	18.37
		204°	20.49	17.49	18.39	18.14	20.50	14.87	18.33
		203°	20.37	17.44	18.46	18.10	20.34	14.90	18.45
		202°	20.48 20.32	17.33	18.36	18.22	20.38	15.00	18.46
		201° 360°	20.32	17.38 15.40	18.41 15.47	18.10 15.34	20.33 15.41	14.87 14.96	18.38 15.44
		350°	17.40	15.40	15.47	15.34	15.35	14.90	15.34
		350 340°	17.33	15.32	15.45	15.48	15.39	14.91	15.48
		330°	17.38	15.40	15.41	15.37	15.39	14.98	15.31
		320°	17.43	15.40	15.31	15.46	15.43	14.87	15.38
		310°	17.48	15.36	15.48	15.46	15.32	14.95	15.34
		300°	17.42	15.33	15.35	15.33	15.44	14.98	15.41
		290°	17.37	15.38	15.39	15.50	15.35	15.00	15.49
		280°	17.41	15.44	15.48	15.46	15.31	14.92	15.34
		270°	17.41	15.46	15.38	15.48	15.33	14.93	15.48
		260°	17.45	15.46	15.45	15.48	15.34	14.82	15.37
		250°	17.42	15.31	15.37	15.42	15.34	14.97	15.37
		240° 230°	17.46 17.49	15.41 15.41	15.40 15.34	15.36 15.45	15.38	14.85 14.92	15.48 15.45
	Non-Notebook	230°	17.49	15.45	15.46	15.45	15.38 15.32	14.92	15.39
WI AN Aux		220 210°	17.45	15.46	15.33	15.40	15.40	14.85	15.43
WLAN AUX		210°	17.39	15.36	15.38	15.33	15.31	14.85	15.49
		190°	17.49	15.32	15.44	15.45	15.49	14.81	15.36
		180°	17.36	15.48	15.40	15.44	15.47	14.92	15.50
		170°	17.34	15.44	15.43	15.44	15.36	14.98	15.49
		160°	17.45	15.37	15.39	15.45	15.44	14.84	15.46
		150°	17.40	15.39	15.50	15.35	15.35	14.83	15.47
		140°	17.34	15.35	15.44	15.41	15.41	14.98	15.35
		135° 134°	17.41 17.39	15.34 15.38	15.49 15.35	15.43 15.31	15.49 15.40	14.87 14.98	15.40 15.32
		134 133°	17.39	15.31	15.46	15.33	15.49	14.98	15.31
		132°	17.42	15.34	15.33	15.41	15.47	14.89	15.33
		131°	17.44	15.48	15.49	15.47	15.50	14.99	15.31
		130°	17.38	15.41	15.41	15.41	15.33	14.92	15.44
		129° 128°	20.38 20.45	17.42 17.40	18.47 18.48	18.18 18.18	20.38 20.33	14.94 14.98	18.35 18.33
		128	20.43	17.38	18.36	18.11	20.33	14.96	18.46
		126°	20.48	17.38	18.49	18.12	20.49	14.84	18.42
		125°	20.39	17.42	18.47	18.20	20.33	15.00	18.50
		120° 110°	20.35 20.37	17.35 17.49	18.45 18.37	18.17 18.20	20.43 20.41	14.95 14.91	18.33 18.50
		100°	20.37	17.49	18.37	18.20	20.41	14.91	18.38
		90°	20.33	17.47	18.45	18.10	20.37	14.84	18.35
	Notebook	80°	20.41	17.33	18.48	18.22	20.32	14.96	18.31
		70°	20.33	17.31	18.39	18.09	20.37	14.90	18.48
		60° 50°	20.39 20.48	17.42 17.45	18.47 18.35	18.08 18.16	20.41 20.42	14.90 14.87	18.48 18.35
		40°	20.48	17.45	18.35	18.10	20.42	14.87	18.50
		39°	20.50	17.37	18.36	18.25	20.32	14.89	18.41
		38°	20.45	17.38	18.36	18.23	20.33	14.99	18.42
		37°	20.32	17.39	18.41	18.22	20.50	14.95	18.39
		36°	20.50	17.42	18.34	18.09	20.44	14.97	18.48
		35°	20.35	17.31	18.37	18.24	20.45	14.98	18.36
		34°	n/a	n/a	n/a	n/a	n/a	n/a	n/a
		33°	n/a	n/a	n/a	n/a	n/a	n/a	n/a
		32° 31°	n/a n/a	n/a n/a	n/a n/a	n/a n/a	n/a n/a	n/a n/a	n/a n/a
	Lid close	31° 30°	n/a n/a	n/a n/a	n/a n/a	n/a n/a	n/a n/a	n/a n/a	n/a n/a
		20°	n/a	n/a	n/a n/a	n/a n/a	n/a n/a	n/a	n/a
		20 <sup>-</sup> 10°	n/a	n/a	n/a n/a	n/a n/a	n/a n/a	n/a	n/a n/a
		0°	n/a	n/a	n/a	n/a	n/a	n/a	n/a
		v	100	194	100	100	100	100	104

Unless otherwise stated the results shown in this test report refer only to the sample(s) tested and such sample(s) are retained for 90 days only.

t (886-2) 2299-3279

除非另有說明,此報告結果僅對測試之樣品負責,同時此樣品僅保留90天。本報告未經本公司書面許可,不可部份複製。 This document is issued by the Company subject to its General Conditions of Service printed overleaf, available on request or accessible at <u>www.sgs.com/terms\_and\_conditions.htm</u> and for electronic format documents, subject to Terms and Conditions for Electronic Documents at <u>www.sgs.com/terms\_ad\_conditions.htm</u> and for electronic format therein. Any holder of this document is advised that information contained hereon reflects the Company's findings at the time of its intervention only and within the limits of Client's instructions, if any. The Company's induced of this document is advised information contained reliefor reliefor the company's induced at the time of its intervention only and within the initial contained information contained reliefor reliefor the company's induced at the time of its relieformer and the induced at the time of its client as a structure of the induced at the time of its client as a structure of the company's induced at the time of its client as a structure of the induced at the time of its client as a structure of the its client as a structure of the company's induced at the time of its client as a structure of the time o prosecuted to the fullest extent of the law.

No.134,Wu Kung Road, New Taipei Industrial Park, Wuku District, New Taipei City, Taiwan 24803/新北市五股區新北產業園區五工路 134號 SGS Taiwan Ltd.

f (886-2) 2298-0488

```
www.tw.sgs.com
```

Member of SGS Group



# 1.7 The SAR Measurement System

A block diagram of the SAR measurement System is given in Fig. a. This SAR Measurement System uses a Computer-controlled 3-D stepper motor system (SPEAG DASY 5 professional system). The model EX3DV4 field probe is used to determine the internal electric fields. The SAR can be obtained from the equation SAR=  $\sigma$  (|Ei|<sup>2</sup>)/  $\rho$  where  $\sigma$  and  $\rho$  are the conductivity and mass density of the tissue-simulant.

The DASY 5 system for performing compliance tests consists of the following items:

- 1. A standard high precision 6-axis robot (Staubli RX family) with controller, teach pendant and software. An arm extension is for accommodating the data acquisition electronics (DAE).
- 2. A dosimetric probe, i.e., an isotropic E-field probe optimized and calibrated for usage intissue simulating liquid. The probe is equipped with an optical surface detector system.
- 3. A data acquisition electronics (DAE) which performs the signal amplification, signal multiplexing, AD-conversion, offset measurements, mechanical surface detection, collision detection, etc. The unit is battery powered with standard or rechargeable batteries. The signal is optically transmitted to the EOC.

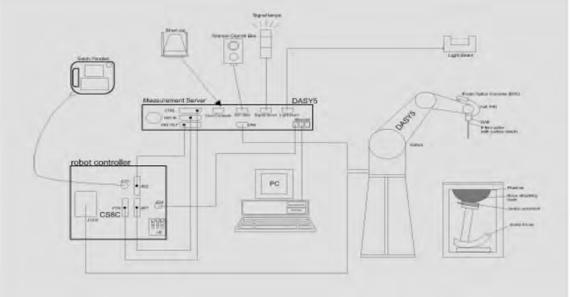


Fig. a The block diagram of SAR system

f (886-2) 2298-0488

Unless otherwise stated the results shown in this test report refer only to the sample(s) tested and such sample(s) are retained for 90 days only.

除非另有說明,此報告結果僅對測試之樣品負責,同時此樣品僅保留90天。本報告未經本公司書面許可,不可部份複製。 This document is issued by the Company subject to its General Conditions of Service printed overleaf, available on request or accessible at <u>www.sgs.com/terms\_and\_conditions.htm</u> and for electronic format documents, subject to Terms and Conditions for Electronic Documents at www.sqs.com/terms e-document.htm. Attention is drawn to the limitation of liability, indemnification and jurisdiction issues defined therein. Any holder of this document is advised that information contained hereon reflects the Company's findings at the time of its intervention only and within the limits of Client's instructions, if any. The Company's sole responsibility is to its Client and this document does not exonerate parties to a transaction from exercising all their rights and obligations under the transaction documents. This document cannot be reproduced except in full, without prior written approval of the Company. Any unauthorized alteration, forgery or falsification of the content or appearance of this document is unlawful and offenders may be prosecuted to the fullest extent of the law.



- 4. The Electro-optical converter (EOC) performs the conversion between optical and electrical of the signals for the digital communication to the DAE and for the analog signal from the optical surface detection. The EOC is connected to the measurement server.
- 5. The function of the measurement server is to perform the time critical tasks such as signal filtering, control of the robot operation and fast movement interrupts.
- 6. A probe alignment unit which improves the (absolute) accuracy of the probe positioning.
- 7. A computer operating Windows 7.
- 8. DASY 5 software.
- Remote control with teach pendant and additional circuitry for robot safety such as warning lamps, etc.
- Tissue simulating liquid mixed according to the given recipes. 10.
- 11. Validation dipole kits allowing to validate the proper functioning of the system.

Unless otherwise stated the results shown in this test report refer only to the sample(s) tested and such sample(s) are retained for 90 days only.

除非另有說明,此報告結果僅對測試之樣品負責,同時此樣品僅保留90天。本報告未經本公司書面許可,不可部份複製。 This document is issued by the Company subject to its General Conditions of Service printed overleaf, available on request or accessible at <u>www.sgs.com/terms\_and\_conditions.htm</u> and for electronic format documents, subject to Terms and Conditions for Electronic Documents at www.sqs.com/terms e-document.htm. Attention is drawn to the limitation of liability, indemnification and jurisdiction issues defined therein. Any holder of this document is advised that information contained hereon reflects the Company's findings at the time of its intervention only and within the limits of Client's instructions, if any. The Company's sole responsibility is to its Client and this document does not exonerate parties to a transaction from exercising all their rights and obligations under the transaction documents. This document cannot be reproduced except in full, without prior written approval of the Company. Any unauthorized alteration, forgery or falsification of the content or appearance of this document is unlawful and offenders may be prosecuted to the fullest extent of the law.



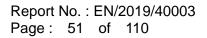
# **1.8 System Components**

# **EX3DV4 E-Field Probe**

Construction	Symmetrical design with triangular core Built-in shielding against static charges PEEK enclosure material (resistant to organic solvents, e.g., DGBE)					
Calibration	Basic Broad Band Calibration in air Conversion Factors (CF) for HSL 2450/5200/5300/5600/5800 MHz Additional CF for other liquids and frequencies upon request					
Frequency	10 MHz to > 6 GHz					
Directivity	± 0.3 dB in HSL (rotation around probe axis) ± 0.5 dB in tissue material (rotation normal to probe axis)					
Dynamic	$10 \mu\text{W/g}$ to > 100 mW/g					
Range	Linearity: $\pm 0.2$ dB (noise: typically < 1 $\mu$ W/g)					
Dimensions	Tip diameter: 2.5 mm					
Application	High precision dosimetric measurements in any exposure scenario (e.g., very strong gradient fields). Only probe which enables compliance testing for frequencies up to 6 GHz with precision o better 30%.					

Unless otherwise stated the results shown in this test report refer only to the sample(s) tested and such sample(s) are retained for 90 days only.

除非另有說明,此報告結果僅對測試之樣品負責,同時此樣品僅保留90天。本報告未經本公司書面許可,不可部份複製。 This document is issued by the Company subject to its General Conditions of Service printed overleaf, available on request or accessible at <u>www.sgs.com/terms\_and\_conditions.htm</u> and for electronic format documents, subject to Terms and Conditions for Electronic Documents at <u>www.sgs.com/terms\_ad\_conditions.htm</u> and for electronic format therein. Any holder of this document is advised that information contained hereon reflects the Company's findings at the time of its intervention only and within the limits of Client's instructions, if any. The Company's induced of this document is advised information contained reliefor reliefor the company's induced at the time of its intervention only and within the initial contained information contained reliefor reliefor the company's induced at the time of its relieformer and the induced at the time of its client as a structure of the induced at the time of its client as a structure of the company's induced at the time of its client as a structure of the induced at the time of its client as a structure of the its client as a structure of the company's induced at the time of its client as a structure of the time o prosecuted to the fullest extent of the law.





<b>DU</b>		
РН	ANI	OM

Model	ELI
Construction	The ELI phantom is used for compliance testing of handheld and body-mounted wireless devices in the frequency range of 30 MHz to 6 GHz. ELI is fully compatible with the IEC 62209-2 standard and all known tissue simulating liquids. ELI has been optimized regarding its performance and can be integrated into our standard phantom tables. A cover prevents evaporation of the liquid. Reference markings on the phantom allow installation of the complete setup, including all predefined phantom positions and measurement grids, by teaching three points. The phantom is compatible with all SPEAG dosimetric probes and dipoles.
Shell Thickness	2 ± 0.2 mm
Filling Volume	Approx. 30 liters
Dimensions	Major axis: 600 mm Minor axis: 400 mm

#### **DEVICE HOLDER**

Construction	The device holder (Supporter) for Notebook is made by POM (polyoxymethylene resin ) , which is non-metal and non-conductive. The height can be adjusted to fit varies kind of notebooks.	
		Device Holder

Unless otherwise stated the results shown in this test report refer only to the sample(s) tested and such sample(s) are retained for 90 days only.

除非另有說明,此報告結果僅對測試之樣品負責,同時此樣品僅保留90天。本報告未經本公司書面許可,不可部份複製。 This document is issued by the Company subject to its General Conditions of Service printed overleaf, available on request or accessible at <u>www.sgs.com/terms\_and\_conditions.htm</u> and for electronic format documents, subject to Terms and Conditions for Electronic Documents at <u>www.sgs.com/terms\_ad\_conditions.htm</u> and for electronic format therein. Any holder of this document is advised that information contained hereon reflects the Company's findings at the time of its intervention only and within the limits of Client's instructions, if any. The Company's induced of this document is advised information contained reliefor reliefor the company's induced at the time of its intervention only and within the initial contained information contained reliefor reliefor the company's induced at the time of its relieformer and the induced at the time of its client as a structure of the induced at the time of its client as a structure of the company's induced at the time of its client as a structure of the induced at the time of its client as a structure of the its client as a structure of the company's induced at the time of its client as a structure of the time o prosecuted to the fullest extent of the law.

f (886-2) 2298-0488



# **1.9 SAR System Verification**

The microwave circuit arrangement for system verification is sketched in Fig. b. The daily system accuracy verification occurs within the flat section of the SAM phantom. A SAR measurement was performed to see if the measured SAR was within +/- 10% from the target SAR values. These tests were done at 2450/5200/5300/5600/5800 MHz. The tests were conducted on the same days as the measurement of the DUT. The obtained results from the system accuracy verification are displayed in the table 1 (SAR values are normalized to 1W forward power delivered to the dipole). During the tests, the liquid depth above the ear reference points was  $\geq$  15 cm  $\pm$  5 mm (frequency  $\leq$  3 GHz) or  $\geq$  10 cm  $\pm$  5 mm (frequency > 3 G Hz) in all the cases. It is seen that the system is operating within its specification, as the results are within acceptable tolerance of the reference values.

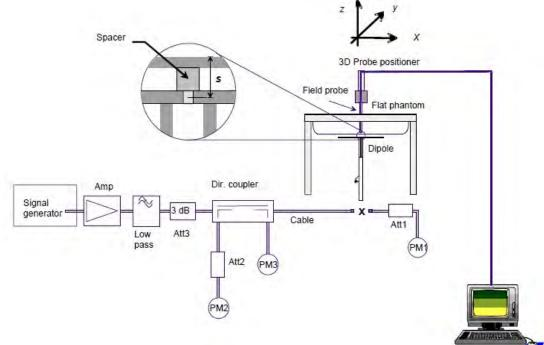


Fig. b The block diagram of system verification

t (886-2) 2299-3279 台灣檢驗科技股份有限公司

f (886-2) 2298-0488

Unless otherwise stated the results shown in this test report refer only to the sample(s) tested and such sample(s) are retained for 90 days only.

除非另有說明,此報告結果僅對測試之樣品負責,同時此樣品僅保留90天。本報告未經本公司書面許可,不可部份複製。 This document is issued by the Company subject to its General Conditions of Service printed overleaf, available on request or accessible at <u>www.sgs.com/terms\_and\_conditions.htm</u> and for electronic format documents, subject to Terms and Conditions for Electronic Documents at www.sqs.com/terms e-document.htm. Attention is drawn to the limitation of liability, indemnification and jurisdiction issues defined therein. Any holder of this document is advised that information contained hereon reflects the Company's findings at the time of its intervention only and within the limits of Client's instructions, if any. The Company's sole responsibility is to its Client and this document does not exonerate parties to a transaction from exercising all their rights and obligations under the transaction documents. This document cannot be reproduced except in full, without prior written approval of the Company. Any unauthorized alteration, forgery or falsification of the content or appearance of this document is unlawful and offenders may be prosecuted to the fullest extent of the law.



Validation Kit	S/N	Frequ (Mł		1W Target SAR-1g (mW/g)	Pin=250mW Measured SAR-1g (mW/g)	Measured SAR-1g normalized to 1W (mW/g)	Deviation (%)	Measured Date
D2450V2	727	2450	Body	50.8	13.1	52.4	3.15%	Apr. 01, 2019

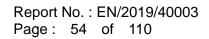
Validation Kit	S/N	Frequ (Mł	-	1W Target SAR-1g (mW/g)	Pin=100mW Measured SAR-1g (mW/g)	Measured SAR-1g normalized to 1W (mW/g)	Deviation (%)	Measured Date
			Body	75.2	7.24	72.4	-3.72%	Apr. 02, 2019
D5GHzV2	1040	5300	Body	76.4	7.47	74.7	-2.23%	Apr. 03, 2019
DOGHZVZ	1040	5600	Body	81.5	7.92	79.2	-2.82%	Apr. 06, 2019
		5800	Body	77.3	7.56	75.6	-2.20%	Apr. 07, 2019

Table 1. Results of system validation

Unless otherwise stated the results shown in this test report refer only to the sample(s) tested and such sample(s) are retained for 90 days only.

除非另有說明,此報告結果僅對測試之樣品負責,同時此樣品僅保留90天。本報告未經本公司書面許可,不可部份複製。 This document is issued by the Company subject to its General Conditions of Service printed overleaf, available on request or accessible at <u>www.sgs.com/terms\_and\_conditions.htm</u> and for electronic format documents, subject to Terms and Conditions for Electronic Documents at <u>www.sgs.com/terms\_and\_conditions.htm</u> and for electronic format therein. Any holder of this document is advised that information contained hereon reflects the Company's findings at the time of its intervention only and within the limits of Client's instructions, if any. The Company's induced of this document is advised information contained reliefor reliefor the company's induced at the time of its intervention only and within the initial contained information contained reliefor reliefor the company's induced at the time of its relieformer and the induced at the time of its client as a structure of the induced at the time of its client as a structure of the company's induced at the time of its client as a structure of the induced at the time of its client as a structure of the its client as a structure of the company's induced at the time of its client as a structure of the time o prosecuted to the fullest extent of the law.

```
www.tw.sgs.com
```





# 1.10 Tissue Simulant Fluid for the Frequency Band

The dielectric properties for this Head-simulant fluid were measured by using the Agilent Model 85070E Dielectric Probe (rates frequency band 200 MHz to 20 GHz) in conjunction with Network Analyzer.

All dielectric parameters of tissue simulates were measured within 24 hours of SAR measurements. The measured conductivity and permittivity are all within ± 5% of the target values.

The depth of the tissue simulant in the flat section of the phantom was  $\geq 15$  cm  $\pm 5$ mm (Frequency  $\leq$ 3G) or  $\geq$  10 cm  $\pm$  5 mm (Frequency >3G) during all tests. (Fig. 2)

Tissue Type	Measurement Date	Measured Frequency (MHz)	Target Dielectric Constant, εr	Target Conductivity, σ (S/m)	Measured Dielectric Constant, εr	Measured Conductivity , σ (S/m)	% dev ɛr	% dev σ
		2402.00	52.764	1.904	54.063	1.901	2.46%	-0.16%
		2412.00	52.751	1.914	54.025	1.914	2.42%	0.02%
		2427.00	52.731	1.928	53.995	1.929	2.40%	0.05%
		2437.00	52.717	1.938	53.946	1.945	2.33%	0.38%
	Apr, 01. 2019	2441.00	52.712	1.941	53.935	1.947	2.32%	0.29%
		2447.00	52.704	1.947	53.925	1.961	2.32%	0.71%
		2450.00	52.700	1.950	53.921	1.970	2.32%	1.03%
		2462.00	52.685	1.967	53.902	1.976	2.31%	0.46%
		2480.00	52.662	1.993	53.833	2.001	2.22%	0.42%
Body	Apr, 02. 2019	5200.00	49.014	5.299	49.234	5.184	0.45%	-2.18%
	Api, 02. 2019	5210.00	49.001	5.311	49.201	5.209	0.41%	-1.92%
	Apr, 03. 2019	5290.00	48.892	5.404	48.899	5.331	0.01%	-1.36%
	Api, 03. 2019	5300.00	48.879	5.416	48.891	5.343	0.03%	-1.35%
		5530.00	48.566	5.685	48.149	5.709	-0.86%	0.43%
	Apr 06 2010	5600.00	48.471	5.766	47.985	5.817	-1.00%	0.88%
	Apr, 06. 2019	5610.00	48.458	5.778	47.921	5.844	-1.11%	1.14%
		5690.00	48.349	5.872	47.681	5.985	-1.38%	1.93%
	Apr 07 2010	5775.00	48.261	5.947	47.426	6.108	-1.73%	2.70%
	Apr, 07. 2019	5800.00	48.200	6.000	47.323	6.148	-1.82%	2.47%

Table 2. Dielectric Parameters of Tissue Simulant Fluid

Unless otherwise stated the results shown in this test report refer only to the sample(s) tested and such sample(s) are retained for 90 days only.

t (886-2) 2299-3279

台灣檢驗科技股份有限公司

f (886-2) 2298-0488

除非另有說明,此報告結果僅對測試之樣品負責,同時此樣品僅保留<sup>90</sup>天。本報告未經本公司書面許可,不可部份複製。 This document is issued by the Company subject to its General Conditions of Service printed overleaf, available on request or accessible at <u>www.sgs.com/terms\_and\_conditions.htm</u> and for electronic format documents, subject to Terms and Conditions for Electronic Documents at www.sqs.com/terms e-document.htm. Attention is drawn to the limitation of liability, indemnification and jurisdiction issues defined therein. Any holder of this document is advised that information contained hereon reflects the Company's findings at the time of its intervention only and within the limits of Client's instructions, if any. The Company's sole responsibility is to its Client and this document does not exonerate parties to a transaction from exercising all their rights and obligations under the transaction documents. This document cannot be reproduced except in full, without prior written approval of the Company. Any unauthorized alteration, forgery or falsification of the content or appearance of this document is unlawful and offenders may be prosecuted to the fullest extent of the law.



Report No. : EN/2019/40003 Page: 55 of 110

# The composition of the tissue simulating liquid:

<b>F</b>				Ingi	redient			Tatal
Frequency (MHz)	Mode	DGMBE	Water	Salt	Preventol D-7	Cellulose	Sugar	Total amount
2450M	Body	301.7ml	698.3ml		—		—	1.0L(Kg)

# Body Simulating Liquids for 5 GHz, Manufactured by SPEAG:

Ingredients	Water	Esters, Emulsifiers, Inhibitors	Sodium and Salt
(% by weight)	60-80	20-40	0-1.5

Table 3. Recipes for Tissue Simulating Liquid

Unless otherwise stated the results shown in this test report refer only to the sample(s) tested and such sample(s) are retained for 90 days only.

除非另有說明,此報告結果僅對測試之樣品負責,同時此樣品僅保留90天。本報告未經本公司書面許可,不可部份複製。 This document is issued by the Company subject to its General Conditions of Service printed overleaf, available on request or accessible at <u>www.sgs.com/terms\_and\_conditions.htm</u> and for electronic format documents, subject to Terms and Conditions for Electronic Documents at <u>www.sgs.com/terms\_ad\_conditions.htm</u> and for electronic format therein. Any holder of this document is advised that information contained hereon reflects the Company's findings at the time of its intervention only and within the limits of Client's instructions, if any. The Company's sole responsibility is to its Client and this document does not exonerate parties to a transaction from exercising all their rights and obligations under the transaction documents. This document cannot be reproduced except in full, without prior written approval of the Company. Any unauthorized alteration, forgery or falsification of the content or appearance of this document is unlawful and offenders may be prosecuted to the fullest extent of the law.

No.134,Wu Kung Road, New Taipei Industrial Park, Wuku District, New Taipei City, Taiwan 24803/新北市五股區新北產業園區五工路 134 號 SGS Taiwan Ltd. t (886-2) 2299-3279

台灣檢驗科技股份有限公司

f (886-2) 2298-0488



# 1.11 Evaluation Procedures

The entire evaluation of the spatial peak values is performed within the Post-processing engine (SEMCAD). The system always gives the maximum values for the 1 g and 10 g cubes. The algorithm to find the cube with highest averaged SAR is divided into the following stages:

- 1. The extraction of the measured data (grid and values) from the Zoom Scan.
- 2. The calculation of the SAR value at every measurement point based on all stored data (A/D values and measurement parameters)
- 3. The generation of a high-resolution mesh within the measured volume
- 4. The interpolation of all measured values from the measurement grid to the high-resolution grid
- 5. The extrapolation of the entire 3-D field distribution to the phantom surface over the distance from sensor to surface
- 6. The calculation of the averaged SAR within masses of 1g and 10g.

The probe is calibrated at the center of the dipole sensors that is located 1 to 2.7mm away from the probe tip. During measurements, the probe stops shortly above the phantom surface, depending on the probe and the surface detecting system. Both distances are included as parameters in the probe configuration file. The software always knows exactly how far away the measured point is from the surface. As the probe cannot directly measure at the surface, the values between the deepest measured point and the surface must be extrapolated. The angle between the probe axis and the surface normal line is less than 30 degree.

In the Area Scan, the gradient of the interpolation function is evaluated to find all the extreme of the SAR distribution. The uncertainty on the locations of the extreme is less than 1/20 of the grid size. Only local maximum within -2 dB of the global maximum are searched and passed for the Cube Scan measurement. In the Cube Scan, the interpolation function is used to extrapolate the Peak SAR from the lowest measurement points to the inner phantom surface (the extrapolation distance). The uncertainty increases with the extrapolation distance. To keep the uncertainty within 1% for the 1 g and 10 g cubes, the extrapolation distance should not be larger than 5mm.

The maximum search is automatically performed after each area scan measurement. It is based on splines in two or three dimensions. The procedure can find the maximum for most SAR distributions even with relatively large grid spacing. After the area scanning measurement, the probe is automatically moved to a position at the interpolated maximum. The following scan can directly use this position for reference, e.g., for a finer resolution grid or the cube evaluations. The 1g and 10g peak evaluations are only available for the predefined cube 7x7x7 scans. The routines are verified and optimized for the grid dimensions used in these cube measurements.

The measured volume of 30x30x30mm contains about 30g of tissue.

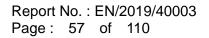
The first procedure is an extrapolation (incl. Boundary correction) to get the points between the lowest measured plane and the surface. The next step uses 3D

Unless otherwise stated the results shown in this test report refer only to the sample(s) tested and such sample(s) are retained for 90 days only.

t (886-2) 2299-3279

除非另有說明,此報告結果僅對測試之樣品負責,同時此樣品僅保留<sup>90</sup>天。本報告未經本公司書面許可,不可部份複製。 This document is issued by the Company subject to its General Conditions of Service printed overleaf, available on request or accessible at <u>www.sgs.com/terms\_and\_conditions.htm</u> and for electronic format documents, subject to Terms and Conditions for Electronic Documents at www.sqs.com/terms e-document.htm. Attention is drawn to the limitation of liability, indemnification and jurisdiction issues defined therein. Any holder of this document is advised that information contained hereon reflects the Company's findings at the time of its intervention only and within the limits of Client's instructions, if any. The Company's sole responsibility is to its Client and this document does not exonerate parties to a transaction from exercising all their rights and obligations under the transaction documents. This document cannot be reproduced except in full, without prior written approval of the Company. Any unauthorized alteration, forgery or falsification of the content or appearance of this document is unlawful and offenders may be prosecuted to the fullest extent of the law.

f (886-2) 2298-0488





interpolation to get all points within the measured volume. In the last step, a 1g cube is placed numerically into the volume and its averaged SAR is calculated. This cube is the moved around until the highest averaged SAR is found. If the highest SAR is found at the edge of the measured volume, the system will issue a warning: higher SAR values might be found outside of the measured volume. In that case the cube measurement can be repeated, using the new interpolated maximum as the center.

# 1.12 Probe Calibration Procedures

For the calibration of E-field probes in lossy liquids, an electric field with an accurately known field strength must be produced within the measured liquid. For standardization purposes it would be desirable if all measurements which are necessary to assess the correct field strength would be traceable to standardized measurement procedures. In the following two different calibration techniques are summarized:

# **1.12.1 Transfer Calibration with Temperature Probes**

In lossy liquids the specific absorption rate (SAR) is related both to the electric field (E) and the temperature gradient ( $\delta T / \delta t$ ) in the liquid.

$$SAR = C \frac{\delta T}{\delta t}$$
,

whereby  $\sigma$  is the conductivity,  $\rho$  the density and c the heat capacity of the liquid.

Hence, the electric field in lossy liquid can be measured indirectly by measuring the temperature gradient in the liquid. Non-disturbing temperature probes (optical probes or thermistor probes with resistive lines) with high spatial resolution (<1-2 mm) and fast reaction time (<1 s) are available and can be easily calibrated with high precision [1]. The setup and the exciting source have no influence on the calibration; only the relative positioning uncertainties of the standard temperature probe and the E-field probe to be calibrated must be considered. However, several problems limit the available accuracy of probe calibrations with temperature probes:

f (886-2) 2298-0488

Unless otherwise stated the results shown in this test report refer only to the sample(s) tested and such sample(s) are retained for 90 days only.

除非另有說明,此報告結果僅對測試之樣品負責,同時此樣品僅保留<sup>90</sup>天。本報告未經本公司書面許可,不可部份複製。 This document is issued by the Company subject to its General Conditions of Service printed overleaf, available on request or accessible at <u>www.sgs.com/terms\_and\_conditions.htm</u> and for electronic format documents, subject to Terms and Conditions for Electronic Documents at www.sqs.com/terms e-document.htm. Attention is drawn to the limitation of liability, indemnification and jurisdiction issues defined therein. Any holder of this document is advised that information contained hereon reflects the Company's findings at the time of its intervention only and within the limits of Client's instructions, if any. The Company's sole responsibility is to its Client and this document does not exonerate parties to a transaction from exercising all their rights and obligations under the transaction documents. This document cannot be reproduced except in full, without prior written approval of the Company. Any unauthorized alteration, forgery or falsification of the content or appearance of this document is unlawful and offenders may be prosecuted to the fullest extent of the law.



- The temperature gradient is not directly measurable but must be evaluated from temperature measurements at different time steps. Special precaution is necessary to avoid measurement errors caused by temperature gradients due to energy equalizing effects or convection currents in the liquid. Such effects cannot be completely avoided, as the measured field itself destroys the thermal equilibrium in the liquid. With a careful setup these errors can be kept small.
- The measured volume around the temperature probe is not well defined. It is difficult to calculate the energy transfer from a surrounding gradient temperature field into the probe. These effects must be considered, since temperature probes are calibrated in liquid with homogeneous temperatures. There is no traceable standard for temperature rise measurements.
- The calibration depends on the assessment of the specific density, the heat capacity and the conductivity of the medium. While the specific density and heat capacity can be measured accurately with standardized procedures (~ 2% for c; much better for  $\rho$ ), there is no standard for the measurement of the conductivity. Depending on the method and liquid, the error can well exceed  $\pm 5\%$ .
- Temperature rise measurements are not very sensitive and therefore are often performed at a higher power level than the E-field measurements. The nonlinearities in the system (e.g., power measurements, different components, etc.) must be considered.

Considering these problems, the possible accuracy of the calibration of E-field probes with temperature gradient measurements in a carefully designed setup is about ±10% (RSS) [2]. Recently, a setup which is a combination of the waveguide techniques and the thermal measurements was presented in [3]. The estimated uncertainty of the setup is  $\pm 5\%$  (RSS) when the same liquid is used for the calibration and for actual measurements and ±7-9% (RSS) when not, which is in good agreement with the estimates given in [2].

# 1.12.2 Calibration with Analytical Fields

In this method a technical setup is used in which the field can be calculated analytically from measurements of other physical magnitudes (e.g., input power). This corresponds to the standard field method for probe calibration in air; however, there is no standard defined for fields in lossy liquids.

When using calculated fields in lossy liquids for probe calibration, several points must be considered in the assessment of the uncertainty:

- The setup must enable accurate determination of the incident power.
- The accuracy of the calculated field strength will depend on the assessment of the dielectric parameters of the liquid.
- Due to the small wavelength in liquids with high permittivity, even small

Unless otherwise stated the results shown in this test report refer only to the sample(s) tested and such sample(s) are retained for 90 days only.

除非另有說明,此報告結果僅對測試之樣品負責,同時此樣品僅保留<sup>90</sup>天。本報告未經本公司書面許可,不可部份複製。 This document is issued by the Company subject to its General Conditions of Service printed overleaf, available on request or accessible at <u>www.sgs.com/terms\_and\_conditions.htm</u> and for electronic format documents, subject to Terms and Conditions for Electronic Documents at www.sqs.com/terms e-document.htm. Attention is drawn to the limitation of liability, indemnification and jurisdiction issues defined therein. Any holder of this document is advised that information contained hereon reflects the Company's findings at the time of its intervention only and within the limits of Client's instructions, if any. The Company's sole responsibility is to its Client and this document does not exonerate parties to a transaction from exercising all their rights and obligations under the transaction documents. This document cannot be reproduced except in full, without prior written approval of the Company. Any unauthorized alteration, forgery or falsification of the content or appearance of this document is unlawful and offenders may be prosecuted to the fullest extent of the law.

SGS Taiwan Ltd. 1 No.134,Wu Kung Road, New Taipei Industrial Park, Wuku District, New Taipei City, Taiwan 24803/新北市五股區新北產業園區五工路134號 f (886-2) 2298-0488 台灣檢驗科技股份有限公司 www.tw.sas.com



Report No. : EN/2019/40003 Page: 59 of 110

setups might be above the resonant cutoff frequencies. The field distribution in the setup must be carefully checked for conformity with the theoretical field distribution.

#### References

- 1. N. Kuster, Q. Balzano, and J.C. Lin, Eds., Mobile Communications Safety, Chapman & Hall, London, 1997.
- K. Meier, M. Burkhardt, T. Schmid, and N. Kuster, \Broadband 2. calibration of E-field probes in lossy media", IEEE Transactions on Microwave Theory and Techniques, vol. 44, no. 10, pp. 1954{1962, Oct. 1996.
- K. Jokela, P. Hyysalo, and L. Puranen, \Calibration of specific 3. absorption rate (SAR) probes in waveguide at 900 MHz", IEEE Transactions on Instrumentation and Measurements, vol. 47, no. 2, pp. 432{438, Apr. 1998.

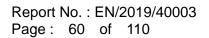
Unless otherwise stated the results shown in this test report refer only to the sample(s) tested and such sample(s) are retained for 90 days only.

t (886-2) 2299-3279

除非另有說明,此報告結果僅對測試之樣品負責,同時此樣品僅保留90天。本報告未經本公司書面許可,不可部份複製。 This document is issued by the Company subject to its General Conditions of Service printed overleaf, available on request or accessible at <u>www.sgs.com/terms\_and\_conditions.htm</u> and for electronic format documents, subject to Terms and Conditions for Electronic Documents at www.sqs.com/terms e-document.htm. Attention is drawn to the limitation of liability, indemnification and jurisdiction issues defined therein. Any holder of this document is advised that information contained hereon reflects the Company's findings at the time of its intervention only and within the limits of Client's instructions, if any. The Company's sole responsibility is to its Client and this document does not exonerate parties to a transaction from exercising all their rights and obligations under the transaction documents. This document cannot be reproduced except in full, without prior written approval of the Company. Any unauthorized alteration, forgery or falsification of the content or appearance of this document is unlawful and offenders may be prosecuted to the fullest extent of the law.

SGS Taiwan Ltd. No.134,Wu Kung Road, New Taipei Industrial Park, Wuku District, New Taipei City, Taiwan 24803/新北市五股區新北產業園區五工路 134號

```
www.tw.sas.com
```





# 1.13 Test Standards and Limits

According to FCC 47CFR §2.1093(d) The limits to be used for evaluation are based generally on criteria published by the American National Standards Institute (ANSI) for localized specific absorption rate ("SAR") in Section 4.2 of "IEEE Standard for Safety Levels with Respect to Human Exposure to Radio Frequency Electromagnetic Fields, 3 kHz to 300 GHz," ANSI/IEEE C95.1, By the Institute of Electrical and Electronics Engineers, Inc., New York, New York 10017. These criteria for SAR evaluation are similar to those recommended by the National Council on Radiation Protection and Measurements (NCRP) in "Biological Effects and Exposure Criteria for Radio frequency Electromagnetic Fields," NCRP Report No. 86, Section 17.4.5. Copyright NCRP, 1986, Bethesda, Maryland 20814. SAR is a measure of the rate of energy absorption due to exposure to an RF transmitting source. SAR values have been related to threshold levels for potential biological hazards. The criteria to be used are specified in paragraphs (d)(1) and (d)(2) of this section and shall apply for portable devices transmitting in the frequency range from 100 kHz to 6 GHz. Portable devices that transmit at frequencies above 6 GHz are to be evaluated in terms of the MPE limits specified in § 1.1310 of this chapter. Measurements and calculations to demonstrate compliance with MPE field strength or power density limits for devices operating above 6 GHz should be made at a minimum distance of 5 cm from the radiating source.

- Limits for Occupational/Controlled exposure: 0.4 W/kg as averaged over the (1) whole-body and spatial peak SAR not exceeding 8 W/kg as averaged over any 1 gram of tissue (defined as a tissue volume in the shape of a cube). Exceptions are the hands, wrists, feet and ankles where the spatial peak SAR shall not exceed 20 W/kg, as averaged over an 10 grams of tissue (defined as a tissue volume in the shape of a cube).
- Occupational/Controlled limits apply when persons are exposed as a (2) consequence of their employment provided these persons are fully aware of and exercise control over their exposure. Awareness of exposure can be accomplished by use of warning labels or by specific training or education through appropriate means, such as an RF safety program in a work environment.
- Limits for General Population/Uncontrolled exposure: 0.08 W/kg as (3) averaged over the whole-body and spatial peak SAR not exceeding 1.6 W/kg as averaged over any 1 gram of tissue (defined as a tissue volume in the shape of a cube). Exceptions are the hands, wrists, feet and ankles where the spatial peak SAR shall not exceed 4 W/kg, as averaged over any 10 grams of tissue (defined as a tissue volume in the shape of a cube). General Population/Uncontrolled limits apply when the general public may be exposed, or when persons that are exposed as a consequence of their employment may not be fully aware of the potential for exposure or do not

Unless otherwise stated the results shown in this test report refer only to the sample(s) tested and such sample(s) are retained for 90 days only.

t (886-2) 2299-3279

除非另有說明,此報告結果僅對測試之樣品負責,同時此樣品僅保留<sup>90</sup>天。本報告未經本公司書面許可,不可部份複製。 This document is issued by the Company subject to its General Conditions of Service printed overleaf, available on request or accessible at <u>www.sgs.com/terms\_and\_conditions.htm</u> and for electronic format documents, subject to Terms and Conditions for Electronic Documents at www.sqs.com/terms e-document.htm. Attention is drawn to the limitation of liability, indemnification and jurisdiction issues defined therein. Any holder of this document is advised that information contained hereon reflects the Company's findings at the time of its intervention only and within the limits of Client's instructions, if any. The Company's sole responsibility is to its Client and this document does not exonerate parties to a transaction from exercising all their rights and obligations under the transaction documents. This document cannot be reproduced except in full, without prior written approval of the Company. Any unauthorized alteration, forgery or falsification of the content or appearance of this document is unlawful and offenders may be prosecuted to the fullest extent of the law.



exercise control over their exposure. Warning labels placed on consumer devices such as cellular telephones will not be sufficient reason to allow these devices to be evaluated subject to limits for occupational/controlled exposure in paragraph (d)(1) of this section. (Table 4.)

Human Exposure	Uncontrolled Environment General Population	Controlled Environment Occupational		
Spatial Peak SAR (Brain)	1.60 W/kg	8.00 W/kg		
Spatial Average SAR (Whole Body)	0.08 W/kg	0.40 W/kg		
Spatial Peak SAR (Hands/Feet/Ankle/Wrist)	4.00 W/kg	20.00 W/kg		

Table 4. RF exposure limits

Notes:

- 1. Uncontrolled environments are defined as locations where there is potential exposure of individuals who have no knowledge or control of their potential exposure.
- 2. Controlled environments are defined as locations where there is potential exposure of individuals who have knowledge of their potential exposure and can exercise control over their exposure.

Unless otherwise stated the results shown in this test report refer only to the sample(s) tested and such sample(s) are retained for 90 days only.

除非另有說明,此報告結果僅對測試之樣品負責,同時此樣品僅保留90天。本報告未經本公司書面許可,不可部份複製。 This document is issued by the Company subject to its General Conditions of Service printed overleaf, available on request or accessible at <u>www.sgs.com/terms\_and\_conditions.htm</u> and for electronic format documents, subject to Terms and Conditions for Electronic Documents at www.sqs.com/terms e-document.htm. Attention is drawn to the limitation of liability, indemnification and jurisdiction issues defined therein. Any holder of this document is advised that information contained hereon reflects the Company's findings at the time of its intervention only and within the limits of Client's instructions, if any. The Company's sole responsibility is to its Client and this document does not exonerate parties to a transaction from exercising all their rights and obligations under the transaction documents. This document cannot be reproduced except in full, without prior written approval of the Company. Any unauthorized alteration, forgery or falsification of the content or appearance of this document is unlawful and offenders may be prosecuted to the fullest extent of the law.



# 2. Summary of Results

# 2.1 Decision rules

Reported measurement data comply with IEEE 1528-2013: Determining compliance shall be based on the results of the compliance measurement, not taking into account measurement instrumentation uncertainty.

# 2.2 Summary of Results

#### AWAN

## WLAN Antenna (Tablet mode)

Antenna	Mode	Position	Distance (mm)	СН	Freq. (MHz)	Max. Rated Avg. Power + Max.	Measured Avg. Power	Scaling	Averaged SAR over 1g (W/kg)		Plot page
			(11111)			Tolerance (dBm)	(dBm)		Measured	Reported	page
		Back side	0	1	2412	17.50	17.50	100.00%	0.156	0.156	-
		Top side	0	1	2412	17.50	17.50	100.00%	0.593	0.593	75
	WLAN 802.11b	Bottom side	0	1	2412	17.50	17.50	100.00%	0.151	0.151	-
		Right side	0	1	2412	17.50	17.50	100.00%	0.057	0.057	-
		Left side	0	1	2412	17.50	17.50	100.00%	0.153	0.153	-
		Back side	0	42	5210	15.50	15.44	101.39%	0.044	0.045	-
		Top side	0	42	5210	15.50	15.44	101.39%	0.386	0.391	76
	WLAN 802.11ac(80M) 5.2G	Bottom side	0	42	5210	15.50	15.44	101.39%	0.051	0.052	-
		Right side	0	42	5210	15.50	15.44	101.39%	0.032	0.032	-
		Left side	0	42	5210	15.50	15.44	101.39%	0.047	0.048	-
		Back side	0	58	5290	15.50	15.49	100.23%	0.041	0.041	-
	WLAN 802.11ac(80M) 5.3G	Top side	0	58	5290	15.50	15.49	100.23%	0.214	0.214	77
		Bottom side	0	58	5290	15.50	15.49	100.23%	0.042	0.042	-
		Right side	0	58	5290	15.50	15.49	100.23%	0.034	0.034	-
Main		Left side	0	58	5290	15.50	15.49	100.23%	0.039	0.039	-
IVIEIITI		Back side	0	138	5690	15.50	15.48	100.46%	0.038	0.038	-
		Top side	0	138	5690	15.50	15.48	100.46%	0.194	0.195	78
	WLAN 802.11ac(80M) 5.6G	Bottom side	0	138	5690	15.50	15.48	100.46%	0.039	0.039	-
		Right side	0	138	5690	15.50	15.48	100.46%	0.030	0.030	-
		Left side	0	138	5690	15.50	15.48	100.46%	0.035	0.035	-
		Back side	0	114	5570	15.50	15.41	102.09%	0.041	0.042	-
		Top side	0	114	5570	15.50	15.41	102.09%	0.228	0.233	79
	WLAN 802.11ac(160M) 5.6G	Bottom side	0	114	5570	15.50	15.41	102.09%	0.046	0.047	-
		Right side	0	114	5570	15.50	15.41	102.09%	0.034	0.035	-
		Left side	0	114	5570	15.50	15.41	102.09%	0.033	0.033	-
		Back side	0	155	5775	15.50	15.47	100.69%	0.042	0.042	-
		Top side	0	155	5775	15.50	15.47	100.69%	0.254	0.256	80
	WLAN 802.11ac(80M) 5.8G	Bottom side	0	155	5775	15.50	15.47	100.69%	0.047	0.047	-
		Right side	0	155	5775	15.50	15.47	100.69%	0.035	0.035	-
		Left side	0	155	5775	15.50	15.47	100.69%	0.035	0.036	-

Unless otherwise stated the results shown in this test report refer only to the sample(s) tested and such sample(s) are retained for 90 days only.

除非另有說明,此報告結果僅對測試之樣品負責,同時此樣品僅保留<sup>90</sup>天。本報告未經本公司書面許可,不可部份複製。 This document is issued by the Company subject to its General Conditions of Service printed overleaf, available on request or accessible at <u>www.sgs.com/terms\_and\_conditions.htm</u> and for electronic format documents, subject to Terms and Conditions for Electronic Documents at www.sqs.com/terms e-document.htm. Attention is drawn to the limitation of liability, indemnification and jurisdiction issues defined therein. Any holder of this document is advised that information contained hereon reflects the Company's findings at the time of its intervention only and within the limits of Client's instructions, if any. The Company's sole responsibility is to its Client and this document does not exonerate parties to a transaction from exercising all their rights and obligations under the transaction documents. This document cannot be reproduced except in full, without prior written approval of the Company. Any unauthorized alteration, forgery or falsification of the content or appearance of this document is unlawful and offenders may be prosecuted to the fullest extent of the law.

No.134,Wu Kung Road, New Taipei Industrial Park, Wuku District, New Taipei City, Taiwan 24803/新北市五股區新北產業園區五工路 134號 SGS Taiwan Ltd.

台灣檢驗科技股份有限公司

t (886-2) 2299-3279

f (886-2) 2298-0488



# WLAN Aux Antenna (Tablet mode)

Antenna	Mode	Position	Distance (mm)	СН	Freq. (MHz)	Max. Rated Avg. Power + Max.	Measured Avg. Power	Scaling	Averaged S (W	AR over 1g /kg)	Plot page
			(11111)		(111112)	Tolerance (dBm)	(dBm)		Measured	Reported	page
		Back side	0	11	2462	17.50	17.46	100.93%	0.104	0.105	-
	WLAN 802.11b	Top side	0	11	2462	17.50	17.46	100.93%	0.441	0.445	81
		Bottom side	0	11	2462	17.50	17.46	100.93%	0.074	0.075	-
		Right side	0	11	2462	17.50	17.46	100.93%	0.021	0.021	-
		Left side	0	11	2462	17.50	17.46	100.93%	0.028	0.028	-
		Back side	0	4	2427	17.50	17.40	102.33%	0.121	0.124	-
		Top side	0	4	2427	17.50	17.40	102.33%	0.605	0.619	82
		Top side	0	6	2437	16.75	16.72	100.69%	0.589	0.593	-
	WLAN 802.11n(40M)	Top side	0	8	2447	16.00	16.00	100.00%	0.576	0.576	-
		Bottom side	0	4	2427	17.50	17.40	102.33%	0.081	0.083	-
		Right side	0	4	2427	17.50	17.40	102.33%	0.030	0.031	•
		Left side	0	4	2427	17.50	17.40	102.33%	0.036	0.037	•
		Back side	0	39	2441	9.50	9.34	103.75%	0.010	0.011	-
		Top side	0	39	2441	9.50	9.34	103.75%	0.054	0.056	83
	Bluetooth (GFSK)	Bottom side	0	39	2441	9.50	9.34	103.75%	0.006	0.006	-
		Right side	0	39	2441	9.50	9.34	103.75%	0.002	0.002	-
		Left side	0	39	2441	9.50	9.34	103.75%	0.003	0.003	-
		Back side	0	42	5210	15.50	15.48	100.46%	0.165	0.166	-
	WLAN 802.11ac(80M) 5.2G	Top side	0	42	5210	15.50	15.48	100.46%	0.598	0.601	84
		Bottom side	0	42	5210	15.50	15.48	100.46%	0.119	0.120	-
		Right side	0	42	5210	15.50	15.48	100.46%	0.059	0.059	-
		Left side	0	42	5210	15.50	15.48	100.46%	0.069	0.069	-
Aux		Back side	0	58	5290	15.50	15.48	100.46%	0.177	0.178	-
		Top side	0	58	5290	15.50	15.48	100.46%	0.623	0.626	85
	WLAN 802.11ac(80M) 5.3G	Bottom side	0	58	5290	15.50	15.48	100.46%	0.121	0.122	-
		Right side	0	58	5290	15.50	15.48	100.46%	0.068	0.068	-
		Left side	0	58	5290	15.50	15.48	100.46%	0.072	0.073	-
		Back side	0	138	5690	15.50	15.49	100.23%	0.214	0.214	-
		Top side	0	106	5530	15.50	15.46	100.93%	0.811	0.819	-
		Top side	0	122	5610	15.50	15.43	101.62%	0.804	0.817	-
	WLAN 802.11ac(80M) 5.6G	Top side	0	138	5690	15.50	15.49	100.23%	0.831	0.833	86
	WLAN 0U2. I Iac(OUW) 5.0G	Top side*	0	138	5690	15.50	15.49	100.23%	0.822	0.824	-
		Bottom side	0	138	5690	15.50	15.49	100.23%	0.135	0.135	-
		Right side	0	138	5690	15.50	15.49	100.23%	0.082	0.083	-
		Left side	0	138	5690	15.50	15.49	100.23%	0.084	0.084	-
		Back side	0	114	5570	15.50	15.46	100.93%	0.142	0.143	-
		Top side	0	114	5570	15.50	15.46	100.93%	0.449	0.453	87
	WLAN 802.11ac(160M) 5.6G	Bottom side	0	114	5570	15.50	15.46	100.93%	0.093	0.094	-
		Right side	0	114	5570	15.50	15.46	100.93%	0.046	0.047	-
		Left side	0	114	5570	15.50	15.46	100.93%	0.052	0.053	-
		Back side	0	155	5755	15.50	15.49	100.23%	0.182	0.182	-
		Top side	0	155	5755	15.50	15.49	100.23%	0.768	0.770	88
	WLAN 802.11ac(80M) 5.8G	Bottom side	0	155	5755	15.50	15.49	100.23%	0.128	0.128	-
		Right side	0	155	5755	15.50	15.49	100.23%	0.073	0.073	-
		Left side	0	155	5755	15.50	15.49	100.23%	0.075	0.075	-

\* - repeated at the highest SAR measurement according to the KDB 865664 D01

Unless otherwise stated the results shown in this test report refer only to the sample(s) tested and such sample(s) are retained for 90 days only.

t (886-2) 2299-3279

除非另有說明,此報告結果僅對測試之樣品負責,同時此樣品僅保留90天。本報告未經本公司書面許可,不可部份複製。 This document is issued by the Company subject to its General Conditions of Service printed overleaf, available on request or accessible at <u>www.sgs.com/terms\_and\_conditions.htm</u> and for electronic format documents, subject to Terms and Conditions for Electronic Documents at <u>www.sgs.com/terms\_and\_conditions.htm</u> and for electronic format therein. Any holder of this document is advised that information contained hereon reflects the Company's findings at the time of its intervention only and within the limits of Client's instructions, if any. The Company's sole responsibility is to its Client and this document does not exonerate parties to a transaction from exercising all their rights and obligations under the transaction documents. This document cannot be reproduced except in full, without prior written approval of the Company. Any unauthorized alteration, forgery or falsification of the content or appearance of this document is unlawful and offenders may be prosecuted to the fullest extent of the law.

No.134,Wu Kung Road, New Taipei Industrial Park, Wuku District, New Taipei City, Taiwan 24803/新北市五股區新北產業園區五工路 134 號 SGS Taiwan Ltd.

f (886-2) 2298-0488



# **HONG-BO**

# WLAN Antenna (Tablet mode)

Antenna	Mode	Position	Distance (mm)	СН	Freq. (MHz)	Max. Rated Avg. Power + Max.	Measured Avg. Power	Scaling	Averaged SAR over 1g (W/kg)		Plot page
			()		()	Tolerance (dBm)	(dBm)		Measured	Reported	P3-
		Back side	0	1	2412	17.50	17.50	100.00%	0.165	0.165	-
		Top side	0	1	2412	17.50	17.50	100.00%	0.552	0.552	89
	WLAN 802.11b	Bottom side	0	1	2412	17.50	17.50	100.00%	0.038	0.038	-
		Right side	0	1	2412	17.50	17.50	100.00%	0.023	0.023	-
		Left side	0	1	2412	17.50	17.50	100.00%	0.031	0.031	-
		Back side	0	42	5210	15.50	15.44	101.39%	0.102	0.103	-
		Top side	0	42	5210	15.50	15.44	101.39%	0.666	0.675	90
	WLAN 802.11ac(80M) 5.2G	Bottom side	0	42	5210	15.50	15.44	101.39%	0.054	0.055	-
		Right side	0	42	5210	15.50	15.44	101.39%	0.096	0.097	-
		Left side	0	42	5210	15.50	15.44	101.39%	0.011	0.011	-
		Back side	0	58	5290	15.50	15.49	100.23%	0.106	0.106	-
		Top side	0	58	5290	15.50	15.49	100.23%	0.690	0.692	91
	WLAN 802.11ac(80M) 5.3G	Bottom side	0	58	5290	15.50	15.49	100.23%	0.055	0.056	-
		Right side	0	58	5290	15.50	15.49	100.23%	0.097	0.097	-
		Left side	0	58	5290	15.50	15.49	100.23%	0.012	0.012	-
		Back side	0	138	5690	15.50	15.48	100.46%	0.167	0.168	-
Main		Top side	0	106	5530	15.50	15.46	100.93%	1.010	1.019	-
		Top side	0	138	5690	15.50	15.48	100.46%	1.060	1.065	92
	WLAN 802.11ac(80M) 5.6G	Top side*	0	138	5690	15.50	15.48	100.46%	1.040	1.045	-
		Bottom side	0	138	5690	15.50	15.48	100.46%	0.081	0.082	-
		Right side	0	138	5690	15.50	15.48	100.46%	0.148	0.149	-
		Left side	0	138	5690	15.50	15.48	100.46%	0.017	0.017	-
		Back side	0	114	5570	15.50	15.41	102.09%	0.095	0.097	-
		Top side	0	114	5570	15.50	15.41	102.09%	0.676	0.690	93
	WLAN 802.11ac(160M) 5.6G	Bottom side	0	114	5570	15.50	15.41	102.09%	0.054	0.055	-
		Right side	0	114	5570	15.50	15.41	102.09%	0.095	0.097	-
		Left side	0	114	5570	15.50	15.41	102.09%	0.010	0.011	-
		Back side	0	155	5775	15.50	15.47	100.69%	0.152	0.153	-
		Top side	0	155	5775	15.50	15.47	100.69%	0.948	0.955	94
	W/LAN 902 11cc/90M 5 90	Top side*	0	155	5775	15.50	15.47	100.69%	0.942	0.949	-
	WLAN 802.11ac(80M) 5.8G	Bottom side	0	155	5775	15.50	15.47	100.69%	0.071	0.071	-
		Right side	0	155	5775	15.50	15.47	100.69%	0.144	0.145	-
		Left side	0	155	5775	15.50	15.47	100.69%	0.016	0.016	-

\* - repeated at the highest SAR measurement according to the KDB 865664 D01

Unless otherwise stated the results shown in this test report refer only to the sample(s) tested and such sample(s) are retained for 90 days only.

除非另有說明,此報告結果僅對測試之樣品負責,同時此樣品僅保留90天。本報告未經本公司書面許可,不可部份複製。 This document is issued by the Company subject to its General Conditions of Service printed overleaf, available on request or accessible at <u>www.sgs.com/terms\_and\_conditions.htm</u> and for electronic format documents, subject to Terms and Conditions for Electronic Documents at <u>www.sgs.com/terms\_ad\_conditions.htm</u> and for electronic format therein. Any holder of this document is advised that information contained hereon reflects the Company's findings at the time of its intervention only and within the limits of Client's instructions, if any. The Company's sole responsibility is to its Client and this document does not exonerate parties to a transaction from exercising all their rights and obligations under the transaction documents. This document cannot be reproduced except in full, without prior written approval of the Company. Any unauthorized alteration, forgery or falsification of the content or appearance of this document is unlawful and offenders may be prosecuted to the fullest extent of the law.

No.134,Wu Kung Road, New Taipei Industrial Park, Wuku District, New Taipei City, Taiwan 24803/新北市五股區新北產業園區五工路 134 號 SGS Taiwan Ltd.

t (886-2) 2299-3279 台灣檢驗科技股份有限公司

f (886-2) 2298-0488



# WLAN Aux Antenna (Tablet mode)

Antenna	Mode	Position	Distance (mm)	СН	Freq. (MHz)	Max. Rated Avg. Power + Max.	Measured Avg. Power	Scaling	Averaged S (W)		Plot page
			()		(	Tolerance (dBm)	(dBm)		Measured	Reported	page
		Back side	0	11	2462	17.50	17.46	100.93%	0.127	0.128	-
		Top side	0	11	2462	17.50	17.46	100.93%	0.479	0.483	95
	WLAN 802.11b	Bottom side	0	11	2462	17.50	17.46	100.93%	0.032	0.032	-
		Right side	0	11	2462	17.50	17.46	100.93%	0.022	0.022	-
		Left side	0	11	2462	17.50	17.46	100.93%	0.017	0.017	-
		Back side	0	4	2427	17.50	17.40	102.33%	0.197	0.202	-
		Top side	0	4	2427	17.50	17.40	102.33%	0.728	0.745	96
		Top side	0	6	2437	16.75	16.72	100.69%	0.639	0.643	-
	WLAN 802.11n(40M)	Top side	0	8	2447	16.00	16.00	100.00%	0.588	0.588	-
		Bottom side	0	4	2427	17.50	17.40	102.33%	0.048	0.049	-
		Right side	0	4	2427	17.50	17.40	102.33%	0.033	0.033	-
		Left side	0	4	2427	17.50	17.40	102.33%	0.027	0.027	-
		Back side	0	39	2441	9.50	9.34	103.75%	0.030	0.031	-
		Top side	0	39	2441	9.50	9.34	103.75%	0.069	0.071	97
	Bluetooth (GFSK)	Bottom side	0	39	2441	9.50	9.34	103.75%	0.007	0.007	-
		Right side	0	39	2441	9.50	9.34	103.75%	0.005	0.006	-
		Left side	0	39	2441	9.50	9.34	103.75%	0.004	0.004	-
		Back side	0	42	5210	15.50	15.48	100.46%	0.131	0.132	-
		Top side	0	42	5210	15.50	15.48	100.46%	0.550	0.553	98
	WLAN 802.11ac(80M) 5.2G	Bottom side	0	42	5210	15.50	15.48	100.46%	0.109	0.110	-
		Right side	0	42	5210	15.50	15.48	100.46%	0.061	0.061	-
Aux		Left side	0	42	5210	15.50	15.48	100.46%	0.057	0.058	-
		Back side	0	58	5290	15.50	15.48	100.46%	0.057	0.117	-
	WLAN 802.11ac(80M) 5.3G	Top side	0	58	5290	15.50	15.48	100.46%	0.483	0.485	99
		Bottom side	0	58	5290	15.50	15.48	100.46%	0.097	0.097	-
		Right side	0	58	5290	15.50	15.48	100.46%	0.054	0.054	-
		Left side	0	58	5290	15.50	15.48	100.46%	0.050	0.050	-
		Back side	0	138	5690	15.50	15.49	100.23%	0.184	0.184	-
		Top side	0	138	5690	15.50	15.49	100.23%	0.048           0.033           0.027           0.030           0.069           0.007           0.005           0.004           0.131           0.550           0.004           0.131           0.550           0.004           0.131           0.550           0.061           0.057           0.116           0.483           0.097           0.054           0.050           0.184           0.760           0.153           0.086           0.723           0.139           0.085           0.078           0.164	0.762	100
	WLAN 802.11ac(80M) 5.6G	Bottom side	0	138	5690	15.50	15.49	100.23%	0.153	0.153	-
		Right side	0	138	5690	15.50	15.49	100.23%	0.086	0.086	
		Left side	0	138	5690	15.50	15.49	100.23%	0.080	0.080	-
		Back side	0	114	5570	15.50	15.46	100.93%	0.165	0.167	
		Top side	0	114	5570	15.50	15.46	100.93%	0.723	0.730	101
	WLAN 802.11ac(160M) 5.6G	Bottom side	0	114	5570	15.50	15.46	100.93%	0.139	0.140	-
		Right side	0	114	5570	15.50	15.46	100.93%	0.085	0.086	-
		Left side	0	114	5570	15.50	15.46	100.93%	0.078	0.078	-
		Back side	0	155	5775	15.50	15.49	100.23%		0.164	-
		Top side	0	155	5775	15.50	15.49	100.23%	0.687	0.689	102
	WLAN 802.11ac(80M) 5.8G	Bottom side	0	155	5775	15.50	15.49	100.23%	0.108	0.108	-
		Right side	0	155	5775	15.50	15.49	100.23%	0.080	0.080	
		Left side	0	155	5775	15.50	15.49	100.23%	0.068	0.068	

Note:

Scaling =  $\frac{\text{reported SAR}}{\text{measured SAR}} = \frac{P2(mW)}{P1(mW)} = 10^{\left(\frac{P2-P1}{10}\right)(dBm)}$ Reported SAR = measured SAR \* (scaling)

Where P2 is maximum specified power, P1 is measured conducted power

#### 2.3 Reporting statements of conformity

The conformity statement in this report is based solely on the test results, measurement uncertainty is excluded.

Unless otherwise stated the results shown in this test report refer only to the sample(s) tested and such sample(s) are retained for 90 days only.

除非另有說明,此報告結果僅對測試之樣品負責,同時此樣品僅保留<sup>90</sup>天。本報告未經本公司書面許可,不可部份複製。 This document is issued by the Company subject to its General Conditions of Service printed overleaf, available on request or accessible at <u>www.sgs.com/terms\_and\_conditions.htm</u> and for electronic format documents, subject to Terms and Conditions for Electronic Documents at www.sqs.com/terms e-document.htm. Attention is drawn to the limitation of liability, indemnification and jurisdiction issues defined therein. Any holder of this document is advised that information contained hereon reflects the Company's findings at the time of its intervention only and within the limits of Client's instructions, if any. The Company's sole responsibility is to its Client and this document does not exonerate parties to a transaction from exercising all their rights and obligations under the transaction documents. This document cannot be reproduced except in full, without prior written approval of the Company. Any unauthorized alteration, forgery or falsification of the content or appearance of this document is unlawful and offenders may be prosecuted to the fullest extent of the law.



# 3. Simultaneous Transmission Analysis

# Simultaneous Transmission Scenarios:

Simultaneous Transmit Configurations	Body
2.4GHz WLAN MIMO	Yes
5GHz WLAN MIMO	Yes
BT + 2.4GHz WLAN Main	Yes
BT + 5GHz WLAN Main	Yes

Note:

1. Bluetooth and WLAN Aux share the same antenna path, and BT can transmit with WLAN Main simultaneously.

2. For 2.4/5GHz WLAN Main and Aux antennas, the maximum output power of each antenna during simultaneous transmission is the same with that used in standalone transmission, and we used the sum of 1-g SAR provision in KDB447498D01 to exclude the simultaneous transmitted SAR measurement.

Unless otherwise stated the results shown in this test report refer only to the sample(s) tested and such sample(s) are retained for 90 days only.

除非另有說明,此報告結果僅對測試之樣品負責,同時此樣品僅保留<sup>90</sup>天。本報告未經本公司書面許可,不可部份複製。 This document is issued by the Company subject to its General Conditions of Service printed overleaf, available on request or accessible at <u>www.sgs.com/terms\_and\_conditions.htm</u> and for electronic format documents, subject to Terms and Conditions for Electronic Documents at www.sqs.com/terms e-document.htm. Attention is drawn to the limitation of liability, indemnification and jurisdiction issues defined therein. Any holder of this document is advised that information contained hereon reflects the Company's findings at the time of its intervention only and within the limits of Client's instructions, if any. The Company's sole responsibility is to its Client and this document does not exonerate parties to a transaction from exercising all their rights and obligations under the transaction documents. This document cannot be reproduced except in full, without prior written approval of the Company. Any unauthorized alteration, forgery or falsification of the content or appearance of this document is unlawful and offenders may be prosecuted to the fullest extent of the law.

No.134,Wu Kung Road, New Taipei Industrial Park, Wuku District, New Taipei City, Taiwan 24803/新北市五股區新北產業園區五工路134號 SGS Taiwan Ltd.

t (886-2) 2299-3279 台灣檢驗科技股份有限公司

```
www.tw.sas.com
```



# 3.1 Estimated SAR calculation

According to KDB447498 D01v06 – When standalone SAR test exclusion applies to an antenna that transmits simultaneously with other antennas, the standalone SAR must be estimated according to following to determine simultaneous transmission SAR test exclusion:

Estimated SAR =  $\frac{\text{Max. tune up power (mW)}}{\text{Min. test separation distance(mm)}} \times \frac{\sqrt{f(\text{GHz})}}{7.5}$ 

If the minimum test separation distance is < 5mm, a distance of 5mm is used for estimated SAR calculation. When the test separation distance is >50mm, the 0.4W/kg is used for SAR-1g.

# 3.2 SPLSR evaluation and analysis

Per KDB447498D01, when the sum of SAR is larger than the limit, SAR test exclusion is determined by the SAR sum to peak location separation ratio(SPLSR).

The simultaneous transmitting antennas in each operating mode and exposure condition combination must be considered one pair at a time to determine the SAR to peak location separation ratio to qualify for test exclusion.

The ratio is determined by (SAR1 + SAR2)^1.5/Ri, rounded to two decimal digits, and must be  $\leq$  0.04 for all antenna pairs in the configuration to qualify for 1-g SAR test exclusion.

SAR1 and SAR2 are the highest reported or estimated SAR for each antenna in the pair, and Ri is the separation distance between the peak SAR locations for the antenna pair in mm.

When standalone test exclusion applies, SAR is estimated; the peak location is assumed to be at the feed-point or geometric center of the antenna.

Unless otherwise stated the results shown in this test report refer only to the sample(s) tested and such sample(s) are retained for 90 days only.

除非另有說明,此報告結果僅對測試之樣品負責,同時此樣品僅保留90天。本報告未經本公司書面許可,不可部份複製。 This document is issued by the Company subject to its General Conditions of Service printed overleaf, available on request or accessible at <u>www.sgs.com/terms\_and\_conditions.htm</u> and for electronic format documents, subject to Terms and Conditions for Electronic Documents at www.sqs.com/terms e-document.htm. Attention is drawn to the limitation of liability, indemnification and jurisdiction issues defined therein. Any holder of this document is advised that information contained hereon reflects the Company's findings at the time of its intervention only and within the limits of Client's instructions, if any. The Company's sole responsibility is to its Client and this document does not exonerate parties to a transaction from exercising all their rights and obligations under the transaction documents. This document cannot be reproduced except in full, without prior written approval of the Company. Any unauthorized alteration, forgery or falsification of the content or appearance of this document is unlawful and offenders may be prosecuted to the fullest extent of the law.



#### AWAN

2.4 GHz WLAN MIMO

No.	Conditions	Position	Max. WLAN Main	Max. WLAN Aux	SAR Sum	SPLSR
	2.4 GHz WLAN Main + WLAN Aux	Back side	0.156	0.124	0.280	ΣSAR<1.6, Not required
		Top side	0.593	0.619	1.212	ΣSAR<1.6, Not required
1		Bottom side	0.151	0.083	0.234	ΣSAR<1.6, Not required
		Right side	0.057	0.031	0.088	ΣSAR<1.6, Not required
		Left side	0.153	0.037	0.190	ΣSAR<1.6, Not required

Unless otherwise stated the results shown in this test report refer only to the sample(s) tested and such sample(s) are retained for 90 days only.

除非另有說明,此報告結果僅對測試之樣品負責,同時此樣品僅保留90天。本報告未經本公司書面許可,不可部份複製。 This document is issued by the Company subject to its General Conditions of Service printed overleaf, available on request or accessible at <u>www.sgs.com/terms\_and\_conditions.htm</u> and for electronic format documents, subject to Terms and Conditions for Electronic Documents at <u>www.sgs.com/terms\_ad\_conditions.htm</u> and for electronic format therein. Any holder of this document is advised that information contained hereon reflects the Company's findings at the time of its intervention only and within the limits of Client's instructions, if any. The Company's sole responsibility is to its Client and this document does not exonerate parties to a transaction from exercising all their rights and obligations under the transaction documents. This document cannot be reproduced except in full, without prior written approval of the Company. Any unauthorized alteration, forgery or falsification of the content or appearance of this document is unlawful and offenders may be prosecuted to the fullest extent of the law.

No.134,Wu Kung Road, New Taipei Industrial Park, Wuku District, New Taipei City, Taiwan 24803/新北市五股區新北產業園區五工路 134 號 SGS Taiwan Ltd.

t (886-2) 2299-3279

台灣檢驗科技股份有限公司

f (886-2) 2298-0488

www.tw.sgs.com

Member of SGS Group



# **5 GHz WLAN MIMO**

No.	Conditions	Position	Max. WLAN Main	Max. WLAN Aux	SAR Sum	SPLSR
	5 GHz WLAN Main + WLAN Aux	Back side	0.045	0.214	0.259	ΣSAR<1.6, Not required
		Top side	0.391	0.833	1.224	ΣSAR<1.6, Not required
2		Bottom side	0.052	0.135	0.187	ΣSAR<1.6, Not required
		Right side	0.035	0.083	0.118	ΣSAR<1.6, Not required
		Left side	0.048	0.084	0.132	ΣSAR<1.6, Not required

Unless otherwise stated the results shown in this test report refer only to the sample(s) tested and such sample(s) are retained for 90 days only.

除非另有說明,此報告結果僅對測試之樣品負責,同時此樣品僅保留90天。本報告未經本公司書面許可,不可部份複製。 This document is issued by the Company subject to its General Conditions of Service printed overleaf, available on request or accessible at <u>www.sgs.com/terms\_and\_conditions.htm</u> and for electronic format documents, subject to Terms and Conditions for Electronic Documents at <u>www.sgs.com/terms\_ad\_conditions.htm</u> and for electronic format therein. Any holder of this document is advised that information contained hereon reflects the Company's findings at the time of its intervention only and within the limits of Client's instructions, if any. The Company's sole responsibility is to its Client and this document does not exonerate parties to a transaction from exercising all their rights and obligations under the transaction documents. This document cannot be reproduced except in full, without prior written approval of the Company. Any unauthorized alteration, forgery or falsification of the content or appearance of this document is unlawful and offenders may be prosecuted to the fullest extent of the law.

No.134,Wu Kung Road, New Taipei Industrial Park, Wuku District, New Taipei City, Taiwan 24803/新北市五股區新北產業園區五工路 134號 SGS Taiwan Ltd.

t (886-2) 2299-3279 台灣檢驗科技股份有限公司

```
www.tw.sgs.com
```



#### **BT+ 2.4GHz WLAN Main**

No.	Conditions	Position	Max. WLAN Main	ВТ	SAR Sum	SPLSR
	3 2.4 GHz WLAN Main + BT	Back side	0.156	0.011	0.167	ΣSAR<1.6, Not required
		Top side	0.593	0.056	0.649	ΣSAR<1.6, Not required
3		Bottom side	0.151	0.006	0.157	ΣSAR<1.6, Not required
		Right side	0.057	0.002	0.059	ΣSAR<1.6, Not required
		Left side	0.153	0.003	0.156	ΣSAR<1.6, Not required

#### **BT+ 5GHz WLAN Main**

No.	Conditions	Position	Max. WLAN Main	BT	SAR Sum	SPLSR	
	4 5 GHz WLAN Main + BT	Back side	0.045	0.011	0.056	ΣSAR<1.6, Not required	
		Top side	0.391	0.056	0.447	ΣSAR<1.6, Not required	
4			Bottom side	0.052	0.006	0.058	ΣSAR<1.6, Not required
		Right side	0.035	0.002	0.037	ΣSAR<1.6, Not required	
		Left side	0.048	0.003	0.051	ΣSAR<1.6, Not required	

Unless otherwise stated the results shown in this test report refer only to the sample(s) tested and such sample(s) are retained for 90 days only.

除非另有說明,此報告結果僅對測試之樣品負責,同時此樣品僅保留90天。本報告未經本公司書面許可,不可部份複製。 This document is issued by the Company subject to its General Conditions of Service printed overleaf, available on request or accessible at <u>www.sgs.com/terms\_and\_conditions.htm</u> and for electronic format documents, subject to Terms and Conditions for Electronic Documents at <u>www.sgs.com/terms\_ad\_conditions.htm</u> and for electronic format therein. Any holder of this document is advised that information contained hereon reflects the Company's findings at the time of its intervention only and within the limits of Client's instructions, if any. The Company's sole responsibility is to its Client and this document does not exonerate parties to a transaction from exercising all their rights and obligations under the transaction documents. This document cannot be reproduced except in full, without prior written approval of the Company. Any unauthorized alteration, forgery or falsification of the content or appearance of this document is unlawful and offenders may be prosecuted to the fullest extent of the law.

No.134,Wu Kung Road, New Taipei Industrial Park, Wuku District, New Taipei City, Taiwan 24803/新北市五股區新北產業園區五工路 134 號 SGS Taiwan Ltd. t (886-2) 2299-3279

台灣檢驗科技股份有限公司

f (886-2) 2298-0488



### **HONG-BO**

2.4 GHz WLAN MIMO

No.	Conditions	Position	Max. WLAN Main	Max. WLAN Aux	SAR Sum	SPLSR
	2.4 GHz WLAN Main + WLAN Aux	Back side	0.165	0.202	0.367	ΣSAR<1.6, Not required
		Top side	0.552	0.745	1.297	ΣSAR<1.6, Not required
1		Bottom side	0.038	0.049	0.087	ΣSAR<1.6, Not required
		Right side	0.023	0.033	0.056	ΣSAR<1.6, Not required
		Left side	0.031	0.027	0.058	ΣSAR<1.6, Not required

Unless otherwise stated the results shown in this test report refer only to the sample(s) tested and such sample(s) are retained for 90 days only.

除非另有說明,此報告結果僅對測試之樣品負責,同時此樣品僅保留90天。本報告未經本公司書面許可,不可部份複製。 This document is issued by the Company subject to its General Conditions of Service printed overleaf, available on request or accessible at <u>www.sgs.com/terms\_and\_conditions.htm</u> and for electronic format documents, subject to Terms and Conditions for Electronic Documents at <u>www.sgs.com/terms\_ad\_conditions.htm</u> and for electronic format therein. Any holder of this document is advised that information contained hereon reflects the Company's findings at the time of its intervention only and within the limits of Client's instructions, if any. The Company's sole responsibility is to its Client and this document does not exonerate parties to a transaction from exercising all their rights and obligations under the transaction documents. This document cannot be reproduced except in full, without prior written approval of the Company. Any unauthorized alteration, forgery or falsification of the content or appearance of this document is unlawful and offenders may be prosecuted to the fullest extent of the law.

No.134,Wu Kung Road, New Taipei Industrial Park, Wuku District, New Taipei City, Taiwan 24803/新北市五股區新北產業園區五工路 134 號 SGS Taiwan Ltd.

t (886-2) 2299-3279 台灣檢驗科技股份有限公司



## **5 GHz WLAN MIMO**

No.	Conditions	Position	Max. WLAN Main	Max. WLAN Aux	SAR Sum	SPLSR
		Back side	0.168	0.184	0.352	ΣSAR<1.6, Not required
		Top side	1.065	0.762	1.827	Analyzed as below
2	5 GHz WLAN Main + WLAN Aux	Bottom side	0.082	0.153	0.235	ΣSAR<1.6, Not required
		Right side	0.149	0.086	0.235	ΣSAR<1.6, Not required
		Left side	0.017	0.080	0.097	ΣSAR<1.6, Not required

#### 5 GHz WLAN MIMO

Conditions	Position	SAR Value	)			ΣSAR (W/kg)	Peak Location Separation	SPLSR	Simultaneous Transmission
		(W/kg)	x	У	Z	(W/Kg)	Distance (mm)		SAR Test
WLAN Main	Top side	1.065	-1.16	-6.82	-0.37	1.827	144.02	0.017	SPLSR<0.04,
WLAN Aux	Top side	0.762	-1.16	7.58	-0.15	1.027	144.02	0.017	Not required
Тор	View		-1			_	_		
WLAN Main				WLA	N Aux				
440									

Unless otherwise stated the results shown in this test report refer only to the sample(s) tested and such sample(s) are retained for 90 days only.

t (886-2) 2299-3279

除非另有說明,此報告結果僅對測試之樣品負責,同時此樣品僅保留90天。本報告未經本公司書面許可,不可部份複製。 This document is issued by the Company subject to its General Conditions of Service printed overleaf, available on request or accessible at <u>www.sgs.com/terms\_and\_conditions.htm</u> and for electronic format documents, subject to Terms and Conditions for Electronic Documents at <u>www.sgs.com/terms\_ad\_conditions.htm</u> and for electronic format therein. Any holder of this document is advised that information contained hereon reflects the Company's findings at the time of its intervention only and within the limits of Client's instructions, if any. The Company's sole responsibility is to its Client and this document does not exonerate parties to a transaction from exercising all their rights and obligations under the transaction documents. This document cannot be reproduced except in full, without prior written approval of the Company. Any unauthorized alteration, forgery or falsification of the content or appearance of this document is unlawful and offenders may be prosecuted to the fullest extent of the law.



#### **BT+ 2.4GHz WLAN Main**

No.	Conditions	Position	Max. WLAN Main	ВТ	SAR Sum	SPLSR
3		Back side	0.165	0.031	0.196	ΣSAR<1.6, Not required
	2.4 GHz WLAN Main + BT	Top side	0.552	0.071	0.623	ΣSAR<1.6, Not required
		Bottom side	0.038	0.007	0.045	ΣSAR<1.6, Not required
		Right side	0.023	0.006	0.029	ΣSAR<1.6, Not required
		Left side	0.031	0.004	0.035	ΣSAR<1.6, Not required

#### **BT+ 5GHz WLAN Main**

No.	Conditions	Position	Max. WLAN Main	BT	SAR Sum	SPLSR
	5 GHz WLAN Main + BT	Back side	0.168	0.031	0.199	ΣSAR<1.6, Not required
		Top side	1.065	0.071	1.136	ΣSAR<1.6, Not required
4		Bottom side	0.082	0.007	0.089	ΣSAR<1.6, Not required
		Right side	0.149	0.006	0.155	ΣSAR<1.6, Not required
		Left side	0.017	0.004	0.021	ΣSAR<1.6, Not required

Unless otherwise stated the results shown in this test report refer only to the sample(s) tested and such sample(s) are retained for 90 days only.

除非另有說明,此報告結果僅對測試之樣品負責,同時此樣品僅保留90天。本報告未經本公司書面許可,不可部份複製。 This document is issued by the Company subject to its General Conditions of Service printed overleaf, available on request or accessible at <u>www.sgs.com/terms\_and\_conditions.htm</u> and for electronic format documents, subject to Terms and Conditions for Electronic Documents at <u>www.sgs.com/terms\_ad\_conditions.htm</u> and for electronic format therein. Any holder of this document is advised that information contained hereon reflects the Company's findings at the time of its intervention only and within the limits of Client's instructions, if any. The Company's sole responsibility is to its Client and this document does not exonerate parties to a transaction from exercising all their rights and obligations under the transaction documents. This document cannot be reproduced except in full, without prior written approval of the Company. Any unauthorized alteration, forgery or falsification of the content or appearance of this document is unlawful and offenders may be prosecuted to the fullest extent of the law.

No.134,Wu Kung Road, New Taipei Industrial Park, Wuku District, New Taipei City, Taiwan 24803/新北市五股區新北產業園區五工路 134 號 SGS Taiwan Ltd. t (886-2) 2299-3279

台灣檢驗科技股份有限公司

f (886-2) 2298-0488



# 4. Instruments List

Manufacturer	Device	Туре	Serial number	Date of last calibration	Date of next calibration
SPEAG	Dosimetric E-Field Probe	EX3DV4	3770	Apr.25,2018	Apr.24,2019
SPEAG	System Validation	D2450V2	727	Apr.24,2018	Apr.23,2019
SF LAG	Dipole	D5GHzV2	1040	Jun.28,2018	Jun.27,2019
SPEAG	Data acquisition Electronics	DAE4	856	Apr.21,2018	Apr.20,2019
SPEAG	Software	DASY 52 52.8.8	N/A	Calibration not required	Calibration not required
SPEAG	Phantom	ELI	N/A	Calibration not required	Calibration not required
Agilent	Network Analyzer	E5071C	MY46107530	Feb.23,2019	Feb.22,2020
Agilent	Dielectric Probe Kit	85070E	MY44300677	Calibration not required	Calibration not required
Agilent	Dual-directional	772D	MY52180142	Jul.04,2018	Jul.03,2019
Agiient	coupler	778D	MY52180302	Jul.05,2018	Jul.04,2019
Agilent	Signal Generator	N5181A	MY52180142	Jul.04,2018	Jul.03,2019
Agilent	Power Meter	ML2496A	1326001	Aug.09,2018	Aug.02,2019
Acilont	Power Sensor	MA2411B	1315048	Aug.09,2018	Aug.02,2019
Agilent	Power Sensor	MAZ411D	1315049	Aug.09,2018	Aug.02,2019
Changzhou Xinwang	Digital thermometer	PT1	EC14011603	Jul.06,2018	Jul.05,2019
TECPEL	Digital thermometer	DTM-303A	TP131515	Jul.17,2018	Jul.16,2019

Unless otherwise stated the results shown in this test report refer only to the sample(s) tested and such sample(s) are retained for 90 days only.

除非另有說明,此報告結果僅對測試之樣品負責,同時此樣品僅保留90天。本報告未經本公司書面許可,不可部份複製。 This document is issued by the Company subject to its General Conditions of Service printed overleaf, available on request or accessible at <u>www.sgs.com/terms\_and\_conditions.htm</u> and for electronic format documents, subject to Terms and Conditions for Electronic Documents at <u>www.sgs.com/terms\_ad\_conditions.htm</u> and for electronic format therein. Any holder of this document is advised that information contained hereon reflects the Company's findings at the time of its intervention only and within the limits of Client's instructions, if any. The Company's sole responsibility is to its Client and this document does not exonerate parties to a transaction from exercising all their rights and obligations under the transaction documents. This document cannot be reproduced except in full, without prior written approval of the Company. Any unauthorized alteration, forgery or falsification of the content or appearance of this document is unlawful and offenders may be prosecuted to the fullest extent of the law.

f (886-2) 2298-0488



Report No. : EN/2019/40003 Page: 75 of 110

# 5. Measurements

Date: 2019/4/1

## WLAN 802.11b Body Top side CH 1 Main 0mm

Communication System: WLAN 2.45G; Frequency: 2412 MHz; Duty Cycle: 1:1 Medium parameters used: f = 2412 MHz;  $\sigma$  = 1.914 S/m;  $\epsilon_r$  = 54.025;  $\rho$  = 1000 kg/m<sup>3</sup> Phantom section: Flat Section Ambient temperature: 22.5°C; Liquid temperature: 22.1°C

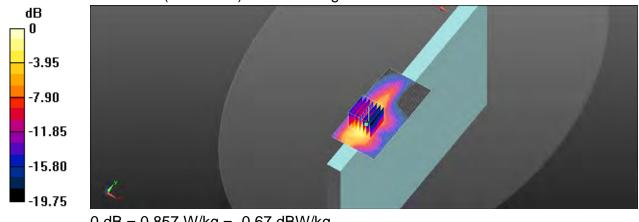
**DASY5** Configuration:

- Probe: EX3DV4 SN3770; ConvF(7.59, 7.59, 7.59); Calibrated: 2018/4/25;
- Sensor-Surface: 2mm (Mechanical Surface Detection)
- Electronics: DAE4 Sn856; Calibrated: 2018/4/21
- Phantom: ELI
- DASY52 52.8.8(1258); SEMCAD X 14.6.10(7373)

Area Scan (51x101x1): Interpolated grid: dx=12 mm, dy=12 mm Maximum value of SAR (interpolated) = 0.855 W/kg

Zoom Scan (7x7x7)/Cube 0: Measurement grid: dx=5mm, dy=5mm, dz=5mm Reference Value = 2.981 V/m; Power Drift = 0.11 dB Peak SAR (extrapolated) = 1.17 W/kg

SAR(1 g) = 0.593 W/kg; SAR(10 g) = 0.273 W/kg Maximum value of SAR (measured) = 0.857 W/kg



0 dB = 0.857 W/kg = -0.67 dBW/kg

除非另有說明,此報告結果僅對測試之樣品負責,同時此樣品僅保留90天。本報告未經本公司書面許可,不可部份複製。 This document is issued by the Company subject to its General Conditions of Service printed overleaf, available on request or accessible at <u>www.sgs.com/terms\_and\_conditions.htm</u> and for electronic format documents, subject to Terms and Conditions for Electronic Documents at www.sqs.com/terms e-document.htm. Attention is drawn to the limitation of liability, indemnification and jurisdiction issues defined therein. Any holder of this document is advised that information contained hereon reflects the Company's findings at the time of its intervention only and within the limits of Client's instructions, if any. The Company's sole responsibility is to its Client and this document does not exonerate parties to a transaction from exercising all their rights and obligations under the transaction documents. This document cannot be reproduced except in full, without prior written approval of the Company. Any unauthorized alteration, forgery or falsification of the content or appearance of this document is unlawful and offenders may be prosecuted to the fullest extent of the law.

No.134,Wu Kung Road, New Taipei Industrial Park, Wuku District, New Taipei City, Taiwan 24803/新北市五股區新北產業園區五工路 134號 SGS Taiwan Ltd.

t (886-2) 2299-3279 台灣檢驗科技股份有限公司

```
www.tw.sas.com
```

Unless otherwise stated the results shown in this test report refer only to the sample(s) tested and such sample(s) are retained for 90 days only.



Report No. : EN/2019/40003 Page: 76 of 110

Date: 2019/4/2

## WLAN 802.11ac(80M) 5.2G\_Body\_Top side\_CH 42\_Main\_0mm

Communication System: WLAN 5G; Frequency: 5210 MHz; Duty Cycle: 1:1 Medium parameters used: f = 5210 MHz;  $\sigma$  = 5.209 S/m;  $\epsilon_r$  = 49.201;  $\rho$  = 1000 kg/m<sup>3</sup> Phantom section: Flat Section Ambient temperature: 22.4°C; Liquid temperature: 22.2°C

**DASY5** Configuration:

- Probe: EX3DV4 SN3770; ConvF(4.65, 4.65, 4.65); Calibrated: 2018/4/25;
- Sensor-Surface: 2mm (Mechanical Surface Detection)
- Electronics: DAE4 Sn856; Calibrated: 2018/4/21
- Phantom: ELI
- DASY52 52.8.8(1258); SEMCAD X 14.6.10(7373)

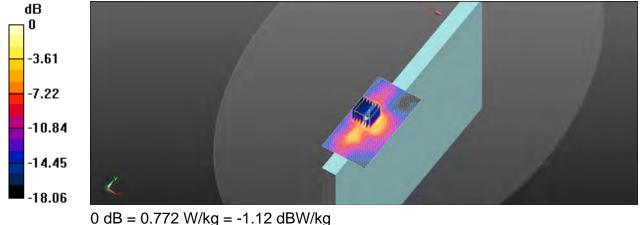
Area Scan (61x121x1): Interpolated grid: dx=10 mm, dy=10 mm

Maximum value of SAR (interpolated) = 0.698 W/kg

# Zoom Scan (7x7x12)/Cube 0: Measurement grid: dx=4mm, dy=4mm, dz=2mm

Reference Value = 1.134 V/m; Power Drift = 0.14 dB Peak SAR (extrapolated) = 1.69 W/kg SAR(1 g) = 0.386 W/kg; SAR(10 g) = 0.122 W/kg

Maximum value of SAR (measured) = 0.772 W/kg



Unless otherwise stated the results shown in this test report refer only to the sample(s) tested and such sample(s) are retained for 90 days only.

除非另有說明,此報告結果僅對測試之樣品負責,同時此樣品僅保留90天。本報告未經本公司書面許可,不可部份複製。 This document is issued by the Company subject to its General Conditions of Service printed overleaf, available on request or accessible at <u>www.sgs.com/terms\_and\_conditions.htm</u> and for electronic format documents, subject to Terms and Conditions for Electronic Documents at www.sqs.com/terms e-document.htm. Attention is drawn to the limitation of liability, indemnification and jurisdiction issues defined therein. Any holder of this document is advised that information contained hereon reflects the Company's findings at the time of its intervention only and within the limits of Client's instructions, if any. The Company's sole responsibility is to its Client and this document does not exonerate parties to a transaction from exercising all their rights and obligations under the transaction documents. This document cannot be reproduced except in full, without prior written approval of the Company. Any unauthorized alteration, forgery or falsification of the content or appearance of this document is unlawful and offenders may be prosecuted to the fullest extent of the law.

No.134,Wu Kung Road, New Taipei Industrial Park, Wuku District, New Taipei City, Taiwan 24803/新北市五股區新北產業園區五工路 134號 SGS Taiwan Ltd.

t (886-2) 2299-3279 台灣檢驗科技股份有限公司

f (886-2) 2298-0488



Report No. : EN/2019/40003 Page: 77 of 110

Date: 2019/4/3

## WLAN 802.11ac(80M) 5.3G\_Body\_Top side\_CH 58\_Main\_0mm

Communication System: WLAN 5G; Frequency: 5290 MHz; Duty Cycle: 1:1 Medium parameters used: f = 5290 MHz;  $\sigma$  = 5.331 S/m;  $\epsilon_r$  = 48.9;  $\rho$  = 1000 kg/m<sup>3</sup> Phantom section: Flat Section Ambient temperature: 22.3°C; Liquid temperature: 22.6°C

**DASY5** Configuration:


- Probe: EX3DV4 SN3770; ConvF(4.65, 4.65, 4.65); Calibrated: 2018/4/25;
- Sensor-Surface: 2mm (Mechanical Surface Detection)
- Electronics: DAE4 Sn856; Calibrated: 2018/4/21
- Phantom: ELI
- DASY52 52.8.8(1258); SEMCAD X 14.6.10(7373)

Area Scan (61x121x1): Interpolated grid: dx=10 mm, dy=10 mm

Maximum value of SAR (interpolated) = 0.396 W/kg

#### Zoom Scan (7x7x12)/Cube 0: Measurement grid: dx=4mm, dy=4mm, dz=2mm

Reference Value = 1.433 V/m; Power Drift = 0.07 dB Peak SAR (extrapolated) = 0.901 W/kg SAR(1 g) = 0.214 W/kg; SAR(10 g) = 0.074 W/kg Maximum value of SAR (measured) = 0.416 W/kg



Unless otherwise stated the results shown in this test report refer only to the sample(s) tested and such sample(s) are retained for 90 days only.

除非另有說明,此報告結果僅對測試之樣品負責,同時此樣品僅保留90天。本報告未經本公司書面許可,不可部份複製。 This document is issued by the Company subject to its General Conditions of Service printed overleaf, available on request or accessible at <u>www.sgs.com/terms\_and\_conditions.htm</u> and for electronic format documents, subject to Terms and Conditions for Electronic Documents at www.sqs.com/terms e-document.htm. Attention is drawn to the limitation of liability, indemnification and jurisdiction issues defined therein. Any holder of this document is advised that information contained hereon reflects the Company's findings at the time of its intervention only and within the limits of Client's instructions, if any. The Company's sole responsibility is to its Client and this document does not exonerate parties to a transaction from exercising all their rights and obligations under the transaction documents. This document cannot be reproduced except in full, without prior written approval of the Company. Any unauthorized alteration, forgery or falsification of the content or appearance of this document is unlawful and offenders may be prosecuted to the fullest extent of the law.

No.134,Wu Kung Road, New Taipei Industrial Park, Wuku District, New Taipei City, Taiwan 24803/新北市五股區新北產業園區五工路 134號 SGS Taiwan Ltd.

t (886-2) 2299-3279 台灣檢驗科技股份有限公司

f (886-2) 2298-0488



Report No. : EN/2019/40003 Page: 78 of 110

Date: 2019/4/6

## WLAN 802.11ac(80M) 5.6G\_Body\_Top side\_CH 138\_Main\_0mm

Communication System: WLAN 5G; Frequency: 5690 MHz; Duty Cycle: 1:1 Medium parameters used: f = 5690 MHz;  $\sigma$  = 5.985 S/m;  $\epsilon_r$  = 47.681;  $\rho$  = 1000 kg/m<sup>3</sup> Phantom section: Flat Section Ambient temperature: 22.1°C; Liquid temperature: 22.3°C

**DASY5** Configuration:


- Probe: EX3DV4 SN3770; ConvF(4.38, 4.38, 4.38); Calibrated: 2018/4/25;
- Sensor-Surface: 2mm (Mechanical Surface Detection)
- Electronics: DAE4 Sn856; Calibrated: 2018/4/21
- Phantom: ELI
- DASY52 52.8.8(1258); SEMCAD X 14.6.10(7373)

Area Scan (61x121x1): Interpolated grid: dx=10 mm, dy=10 mm

Maximum value of SAR (interpolated) = 0.341 W/kg

#### Zoom Scan (7x7x12)/Cube 0: Measurement grid: dx=4mm, dy=4mm, dz=2mm

Reference Value = 1.927 V/m; Power Drift = -0.12 dB Peak SAR (extrapolated) = 1.20 W/kg SAR(1 g) = 0.194 W/kg; SAR(10 g) = 0.063 W/kg Maximum value of SAR (measured) = 0.377 W/kg



Unless otherwise stated the results shown in this test report refer only to the sample(s) tested and such sample(s) are retained for 90 days only.

除非另有說明,此報告結果僅對測試之樣品負責,同時此樣品僅保留90天。本報告未經本公司書面許可,不可部份複製。 This document is issued by the Company subject to its General Conditions of Service printed overleaf, available on request or accessible at <u>www.sgs.com/terms\_and\_conditions.htm</u> and for electronic format documents, subject to Terms and Conditions for Electronic Documents at www.sqs.com/terms e-document.htm. Attention is drawn to the limitation of liability, indemnification and jurisdiction issues defined therein. Any holder of this document is advised that information contained hereon reflects the Company's findings at the time of its intervention only and within the limits of Client's instructions, if any. The Company's sole responsibility is to its Client and this document does not exonerate parties to a transaction from exercising all their rights and obligations under the transaction documents. This document cannot be reproduced except in full, without prior written approval of the Company. Any unauthorized alteration, forgery or falsification of the content or appearance of this document is unlawful and offenders may be prosecuted to the fullest extent of the law.

No.134,Wu Kung Road, New Taipei Industrial Park, Wuku District, New Taipei City, Taiwan 24803/新北市五股區新北產業園區五工路 134號 SGS Taiwan Ltd.

t (886-2) 2299-3279 台灣檢驗科技股份有限公司

```
www.tw.sas.com
```



Report No. : EN/2019/40003 Page: 79 of 110

Date: 2019/4/6

## WLAN 802.11ac(160M) 5.8G\_Body\_Top side\_CH 114\_Main\_0mm

Communication System: WLAN 5G; Frequency: 5570 MHz; Duty Cycle: 1:1 Medium parameters used: f = 5570 MHz;  $\sigma$  = 5.774 S/m;  $\epsilon_r$  = 48.043;  $\rho$  = 8000 kg/m<sup>3</sup> Phantom section: Flat Section Ambient temperature: 22.1°C; Liquid temperature: 22.3°C

**DASY5** Configuration:

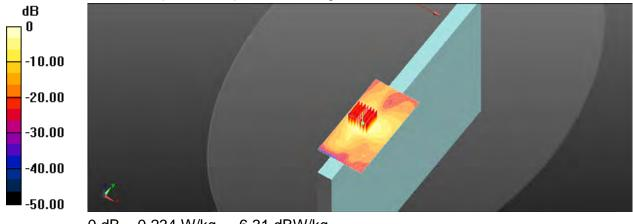
- Probe: EX3DV4 SN3770; ConvF(4.38, 4.38, 4.38); Calibrated: 2018/4/25;
- Sensor-Surface: 2mm (Mechanical Surface Detection)
- Electronics: DAE4 Sn856; Calibrated: 2018/4/21
- Phantom: ELI
- DASY52 52.8.8(1258); SEMCAD X 14.6.10(7373)

Area Scan (61x121x1): Interpolated grid: dx=10 mm, dy=10 mm

Maximum value of SAR (interpolated) = 0.207 W/kg

#### Zoom Scan (7x7x12)/Cube 0: Measurement grid: dx=4mm, dy=4mm, dz=2mm

Reference Value = 1.755 V/m; Power Drift = 0.09 dB Peak SAR (extrapolated) = 0.565 W/kg SAR(1 g) = 0.228 W/kg; SAR(10 g) = 0.101 W/kg Maximum value of SAR (measured) = 0.234 W/kg



0 dB = 0.234 W/kg = -6.31 dBW/kg

除非另有說明,此報告結果僅對測試之樣品負責,同時此樣品僅保留90天。本報告未經本公司書面許可,不可部份複製。 This document is issued by the Company subject to its General Conditions of Service printed overleaf, available on request or accessible at <u>www.sgs.com/terms\_and\_conditions.htm</u> and for electronic format documents, subject to Terms and Conditions for Electronic Documents at www.sqs.com/terms e-document.htm. Attention is drawn to the limitation of liability, indemnification and jurisdiction issues defined therein. Any holder of this document is advised that information contained hereon reflects the Company's findings at the time of its intervention only and within the limits of Client's instructions, if any. The Company's sole responsibility is to its Client and this document does not exonerate parties to a transaction from exercising all their rights and obligations under the transaction documents. This document cannot be reproduced except in full, without prior written approval of the Company. Any unauthorized alteration, forgery or falsification of the content or appearance of this document is unlawful and offenders may be prosecuted to the fullest extent of the law.

Unless otherwise stated the results shown in this test report refer only to the sample(s) tested and such sample(s) are retained for 90 days only.



Report No. : EN/2019/40003 Page: 80 of 110

Date: 2019/4/7

## WLAN 802.11ac(80M) 5.8G\_Body\_Top side\_CH 155\_Main\_0mm

Communication System: WLAN 5G; Frequency: 5775 MHz; Duty Cycle: 1:1 Medium parameters used: f = 5775 MHz;  $\sigma$  = 6.108 S/m;  $\epsilon_r$  = 47.426;  $\rho$  = 1000 kg/m<sup>3</sup> Phantom section: Flat Section Ambient temperature: 21.9°C; Liquid temperature: 22.2°C

**DASY5** Configuration:

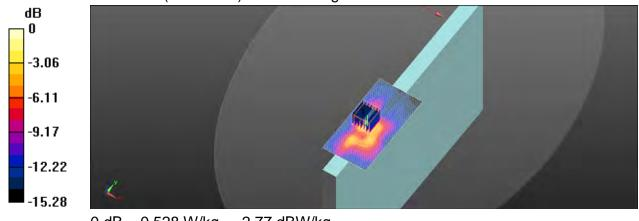
- Probe: EX3DV4 SN3770; ConvF(4.38, 4.38, 4.38); Calibrated: 2018/4/25;
- Sensor-Surface: 2mm (Mechanical Surface Detection)
- Electronics: DAE4 Sn856; Calibrated: 2018/4/21
- Phantom: ELI
- DASY52 52.8.8(1258); SEMCAD X 14.6.10(7373)

Area Scan (61x121x1): Interpolated grid: dx=10 mm, dy=10 mm

Maximum value of SAR (interpolated) = 0.430 W/kg

# Zoom Scan (7x7x12)/Cube 0: Measurement grid: dx=4mm, dy=4mm, dz=2mm

Reference Value = 1.398 V/m; Power Drift = 0.05 dB Peak SAR (extrapolated) = 1.45 W/kg SAR(1 g) = 0.254 W/kg; SAR(10 g) = 0.083 W/kg Maximum value of SAR (measured) = 0.528 W/kg



0 dB = 0.528 W/kg = -2.77 dBW/kg

Unless otherwise stated the results shown in this test report refer only to the sample(s) tested and such sample(s) are retained for 90 days only.

除非另有說明,此報告結果僅對測試之樣品負責,同時此樣品僅保留90天。本報告未經本公司書面許可,不可部份複製。 This document is issued by the Company subject to its General Conditions of Service printed overleaf, available on request or accessible at <u>www.sgs.com/terms\_and\_conditions.htm</u> and for electronic format documents, subject to Terms and Conditions for Electronic Documents at www.sqs.com/terms e-document.htm. Attention is drawn to the limitation of liability, indemnification and jurisdiction issues defined therein. Any holder of this document is advised that information contained hereon reflects the Company's findings at the time of its intervention only and within the limits of Client's instructions, if any. The Company's sole responsibility is to its Client and this document does not exonerate parties to a transaction from exercising all their rights and obligations under the transaction documents. This document cannot be reproduced except in full, without prior written approval of the Company. Any unauthorized alteration, forgery or falsification of the content or appearance of this document is unlawful and offenders may be prosecuted to the fullest extent of the law.

No.134,Wu Kung Road, New Taipei Industrial Park, Wuku District, New Taipei City, Taiwan 24803/新北市五股區新北產業園區五工路 134號 SGS Taiwan Ltd.

t (886-2) 2299-3279 台灣檢驗科技股份有限公司



Report No. : EN/2019/40003 Page: 81 of 110

Date: 2019/4/1

### WLAN 802.11b\_Body\_Top side\_CH 11\_Aux\_0mm

Communication System: WLAN 2.45G; Frequency: 2462 MHz; Duty Cycle: 1:1 Medium parameters used: f = 2462 MHz;  $\sigma$  = 1.976 S/m;  $\epsilon_r$  = 53.902;  $\rho$  = 1000 kg/m<sup>3</sup> Phantom section: Flat Section Ambient temperature: 22.5°C; Liquid temperature: 22.1°C

**DASY5** Configuration:

- Probe: EX3DV4 SN3770; ConvF(7.59, 7.59, 7.59); Calibrated: 2018/4/25;
- Sensor-Surface: 2mm (Mechanical Surface Detection)
- Electronics: DAE4 Sn856; Calibrated: 2018/4/21
- Phantom: ELI
- DASY52 52.8.8(1258); SEMCAD X 14.6.10(7373)

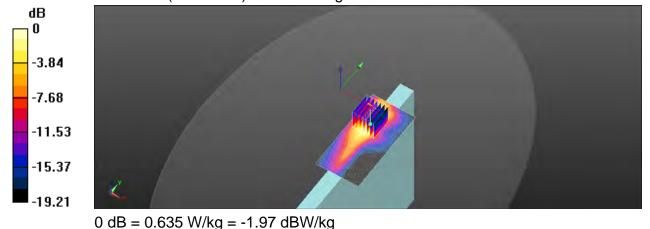
Area Scan (51x101x1): Interpolated grid: dx=12 mm, dy=12 mm

Maximum value of SAR (interpolated) = 0.671 W/kg

#### Zoom Scan (7x7x7)/Cube 0: Measurement grid: dx=5mm, dy=5mm, dz=5mm

Reference Value = 2.475 V/m; Power Drift = 0.08 dB Peak SAR (extrapolated) = 0.884 W/kg SAR(1 g) = 0.441 W/kg; SAR(10 g) = 0.203 W/kg

Maximum value of SAR (measured) = 0.635 W/kg



Unless otherwise stated the results shown in this test report refer only to the sample(s) tested and such sample(s) are retained for 90 days only.

除非另有說明,此報告結果僅對測試之樣品負責,同時此樣品僅保留90天。本報告未經本公司書面許可,不可部份複製。 This document is issued by the Company subject to its General Conditions of Service printed overleaf, available on request or accessible at <u>www.sgs.com/terms\_and\_conditions.htm</u> and for electronic format documents, subject to Terms and Conditions for Electronic Documents at www.sqs.com/terms e-document.htm. Attention is drawn to the limitation of liability, indemnification and jurisdiction issues defined therein. Any holder of this document is advised that information contained hereon reflects the Company's findings at the time of its intervention only and within the limits of Client's instructions, if any. The Company's sole responsibility is to its Client and this document does not exonerate parties to a transaction from exercising all their rights and obligations under the transaction documents. This document cannot be reproduced except in full, without prior written approval of the Company. Any unauthorized alteration, forgery or falsification of the content or appearance of this document is unlawful and offenders may be prosecuted to the fullest extent of the law.



Report No. : EN/2019/40003 Page: 82 of 110

Date: 2019/4/1

#### WLAN 802.11n(40M)\_Body\_Top side\_CH 4\_Aux\_0mm

Communication System: WLAN 2.45G; Frequency: 2427 MHz; Duty Cycle: 1:1 Medium parameters used: f = 2427 MHz;  $\sigma$  = 1.929 S/m;  $\epsilon_r$  = 53.995;  $\rho$  = 1000 kg/m<sup>3</sup> Phantom section: Flat Section Ambient temperature: 22.5°C; Liquid temperature: 22.1°C

**DASY5** Configuration:

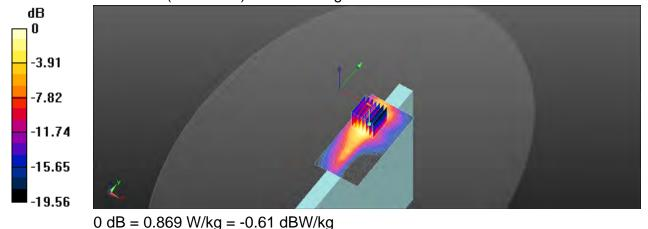
- Probe: EX3DV4 SN3770; ConvF(7.59, 7.59, 7.59); Calibrated: 2018/4/25;
- Sensor-Surface: 2mm (Mechanical Surface Detection)
- Electronics: DAE4 Sn856; Calibrated: 2018/4/21
- Phantom: ELI
- DASY52 52.8.8(1258); SEMCAD X 14.6.10(7373)

Area Scan (51x101x1): Interpolated grid: dx=12 mm, dy=12 mm

Maximum value of SAR (interpolated) = 0.903 W/kg

#### Zoom Scan (7x7x7)/Cube 0: Measurement grid: dx=5mm, dy=5mm, dz=5mm

Reference Value = 3.234 V/m; Power Drift = 0.07 dB Peak SAR (extrapolated) = 1.20 W/kg SAR(1 g) = 0.605 W/kg; SAR(10 g) = 0.280 W/kg Maximum value of SAR (measured) = 0.869 W/kg



Unless otherwise stated the results shown in this test report refer only to the sample(s) tested and such sample(s) are retained for 90 days only.

f (886-2) 2298-0488

除非另有說明,此報告結果僅對測試之樣品負責,同時此樣品僅保留90天。本報告未經本公司書面許可,不可部份複製。 This document is issued by the Company subject to its General Conditions of Service printed overleaf, available on request or accessible at <u>www.sgs.com/terms\_and\_conditions.htm</u> and for electronic format documents, subject to Terms and Conditions for Electronic Documents at www.sqs.com/terms e-document.htm. Attention is drawn to the limitation of liability, indemnification and jurisdiction issues defined therein. Any holder of this document is advised that information contained hereon reflects the Company's findings at the time of its intervention only and within the limits of Client's instructions, if any. The Company's sole responsibility is to its Client and this document does not exonerate parties to a transaction from exercising all their rights and obligations under the transaction documents. This document cannot be reproduced except in full, without prior written approval of the Company. Any unauthorized alteration, forgery or falsification of the content or appearance of this document is unlawful and offenders may be prosecuted to the fullest extent of the law.



Report No. : EN/2019/40003 Page: 83 of 110

Date: 2019/4/1

#### Bluetooth(GFSK)\_Body\_Top side\_CH 39\_Aux\_0mm

Communication System: Bluetooth; Frequency: 2441 MHz; Duty Cycle: 1:1 Medium parameters used: f = 2441 MHz;  $\sigma$  = 1.947 S/m;  $\epsilon_r$  = 53.925;  $\rho$  = 1000 kg/m<sup>3</sup> Phantom section: Flat Section Ambient temperature: 22.5°C; Liquid temperature: 22.1°C

**DASY5** Configuration:

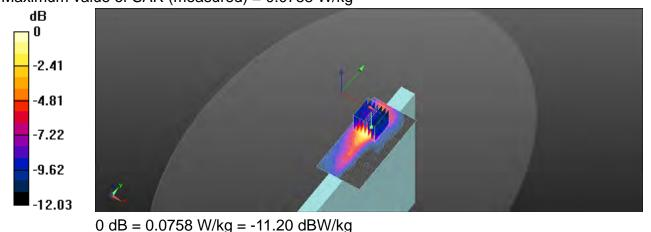
- Probe: EX3DV4 SN3770; ConvF(7.59, 7.59, 7.59); Calibrated: 2018/4/25;
- Sensor-Surface: 2mm (Mechanical Surface Detection)
- Electronics: DAE4 Sn856; Calibrated: 2018/4/21
- Phantom: ELI
- DASY52 52.8.8(1258); SEMCAD X 14.6.10(7373)

Area Scan (51x101x1): Interpolated grid: dx=12 mm, dy=12 mm

Maximum value of SAR (interpolated) = 0.0801 W/kg

#### Zoom Scan (7x7x7)/Cube 0: Measurement grid: dx=5mm, dy=5mm, dz=5mm

Reference Value = 1.270 V/m; Power Drift = 0.05 dB Peak SAR (extrapolated) = 0.109 W/kg SAR(1 g) = 0.054 W/kg; SAR(10 g) = 0.027 W/kg Maximum value of SAR (measured) = 0.0758 W/kg



Unless otherwise stated the results shown in this test report refer only to the sample(s) tested and such sample(s) are retained for 90 days only.

除非另有說明,此報告結果僅對測試之樣品負責,同時此樣品僅保留90天。本報告未經本公司書面許可,不可部份複製。 This document is issued by the Company subject to its General Conditions of Service printed overleaf, available on request or accessible at <u>www.sgs.com/terms\_and\_conditions.htm</u> and for electronic format documents, subject to Terms and Conditions for Electronic Documents at www.sqs.com/terms e-document.htm. Attention is drawn to the limitation of liability, indemnification and jurisdiction issues defined therein. Any holder of this document is advised that information contained hereon reflects the Company's findings at the time of its intervention only and within the limits of Client's instructions, if any. The Company's sole responsibility is to its Client and this document does not exonerate parties to a transaction from exercising all their rights and obligations under the transaction documents. This document cannot be reproduced except in full, without prior written approval of the Company. Any unauthorized alteration, forgery or falsification of the content or appearance of this document is unlawful and offenders may be prosecuted to the fullest extent of the law.

No.134,Wu Kung Road, New Taipei Industrial Park, Wuku District, New Taipei City, Taiwan 24803/新北市五股區新北產業園區五工路 134號 SGS Taiwan Ltd.

t (886-2) 2299-3279 台灣檢驗科技股份有限公司

f (886-2) 2298-0488



Report No. : EN/2019/40003 Page: 84 of 110

Date: 2019/4/2

### WLAN 802.11ac(80M) 5.2G\_Body\_Top side\_CH 42\_Aux\_0mm

Communication System: WLAN 5G; Frequency: 5210 MHz; Duty Cycle: 1:1 Medium parameters used: f = 5210 MHz;  $\sigma$  = 5.209 S/m;  $\epsilon_r$  = 49.201;  $\rho$  = 1000 kg/m<sup>3</sup> Phantom section: Flat Section Ambient temperature: 22.4°C; Liquid temperature: 22.2°C

**DASY5** Configuration:

- Probe: EX3DV4 SN3770; ConvF(4.65, 4.65, 4.65); Calibrated: 2018/4/25;
- Sensor-Surface: 2mm (Mechanical Surface Detection)
- Electronics: DAE4 Sn856; Calibrated: 2018/4/21
- Phantom: ELI
- DASY52 52.8.8(1258); SEMCAD X 14.6.10(7373)

Area Scan (61x121x1): Interpolated grid: dx=10 mm, dy=10 mm

Maximum value of SAR (interpolated) = 1.15 W/kg

Zoom Scan (7x7x12)/Cube 0: Measurement grid: dx=4mm, dy=4mm, dz=2mm

Reference Value = 1.915 V/m; Power Drift = 0.09 dB

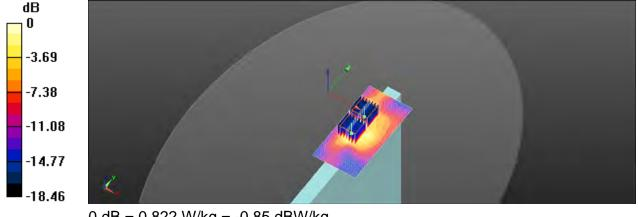
Peak SAR (extrapolated) = 2.83 W/kg

SAR(1 g) = 0.598 W/kg; SAR(10 g) = 0.190 W/kg

Maximum value of SAR (measured) = 1.21 W/kg

Zoom Scan (7x7x12)/Cube 1: Measurement grid: dx=4mm, dy=4mm, dz=2mm Reference Value = 1.915 V/m; Power Drift = 0.09 dB Peak SAR (extrapolated) = 1.76 W/kg

SAR(1 g) = 0.439 W/kg; SAR(10 g) = 0.150 W/kg Maximum value of SAR (measured) = 0.822 W/kg



0 dB = 0.822 W/kg = -0.85 dBW/kg

Unless otherwise stated the results shown in this test report refer only to the sample(s) tested and such sample(s) are retained for 90 days only.

f (886-2) 2298-0488

除非另有說明,此報告結果僅對測試之樣品負責,同時此樣品僅保留90天。本報告未經本公司書面許可,不可部份複製。 This document is issued by the Company subject to its General Conditions of Service printed overleaf, available on request or accessible at <u>www.sgs.com/terms\_and\_conditions.htm</u> and for electronic format documents, subject to Terms and Conditions for Electronic Documents at www.sqs.com/terms e-document.htm. Attention is drawn to the limitation of liability, indemnification and jurisdiction issues defined therein. Any holder of this document is advised that information contained hereon reflects the Company's findings at the time of its intervention only and within the limits of Client's instructions, if any. The Company's sole responsibility is to its Client and this document does not exonerate parties to a transaction from exercising all their rights and obligations under the transaction documents. This document cannot be reproduced except in full, without prior written approval of the Company. Any unauthorized alteration, forgery or falsification of the content or appearance of this document is unlawful and offenders may be prosecuted to the fullest extent of the law.



Report No. : EN/2019/40003 Page: 85 of 110

Date: 2019/4/3

## WLAN 802.11ac(80M) 5.3G\_Body\_Top side\_CH 58\_Aux\_0mm

Communication System: WLAN 5G; Frequency: 5290 MHz; Duty Cycle: 1:1 Medium parameters used: f = 5290 MHz;  $\sigma$  = 5.331 S/m;  $\epsilon_r$  = 48.899;  $\rho$  = 1000 kg/m<sup>3</sup> Phantom section: Flat Section Ambient temperature: 22.3°C; Liquid temperature: 22.6°C

**DASY5** Configuration:

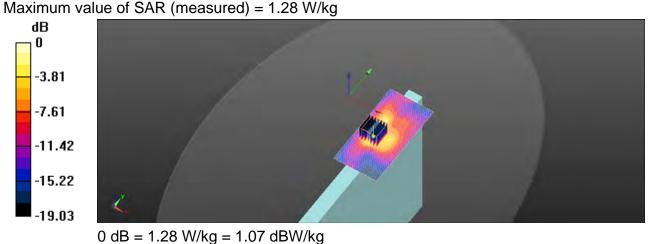
- Probe: EX3DV4 SN3770; ConvF(4.65, 4.65, 4.65); Calibrated: 2018/4/25;
- Sensor-Surface: 2mm (Mechanical Surface Detection)
- Electronics: DAE4 Sn856; Calibrated: 2018/4/21
- Phantom: ELI
- DASY52 52.8.8(1258); SEMCAD X 14.6.10(7373)

Area Scan (61x121x1): Interpolated grid: dx=10 mm, dy=10 mm

Maximum value of SAR (interpolated) = 1.22 W/kg

#### Zoom Scan (7x7x12)/Cube 0: Measurement grid: dx=4mm, dy=4mm, dz=2mm

Reference Value = 1.621 V/m; Power Drift = 0.18 dB Peak SAR (extrapolated) = 2.89 W/kg SAR(1 g) = 0.623 W/kg; SAR(10 g) = 0.199 W/kg



Unless otherwise stated the results shown in this test report refer only to the sample(s) tested and such sample(s) are retained for 90 days only.

除非另有說明,此報告結果僅對測試之樣品負責,同時此樣品僅保留90天。本報告未經本公司書面許可,不可部份複製。 This document is issued by the Company subject to its General Conditions of Service printed overleaf, available on request or accessible at <u>www.sgs.com/terms\_and\_conditions.htm</u> and for electronic format documents, subject to Terms and Conditions for Electronic Documents at www.sqs.com/terms e-document.htm. Attention is drawn to the limitation of liability, indemnification and jurisdiction issues defined therein. Any holder of this document is advised that information contained hereon reflects the Company's findings at the time of its intervention only and within the limits of Client's instructions, if any. The Company's sole responsibility is to its Client and this document does not exonerate parties to a transaction from exercising all their rights and obligations under the transaction documents. This document cannot be reproduced except in full, without prior written approval of the Company. Any unauthorized alteration, forgery or falsification of the content or appearance of this document is unlawful and offenders may be prosecuted to the fullest extent of the law.

t (886-2) 2299-3279 台灣檢驗科技股份有限公司

```
www.tw.sas.com
```



Report No. : EN/2019/40003 Page: 86 of 110

Date: 2019/4/6

## WLAN 802.11ac(80M) 5.6G\_Body\_Top side\_CH 138\_Aux\_0mm

Communication System: WLAN 5G; Frequency: 5690 MHz; Duty Cycle: 1:1 Medium parameters used: f = 5690 MHz;  $\sigma$  = 5.985 S/m;  $\epsilon_r$  = 47.681;  $\rho$  = 1000 kg/m<sup>3</sup> Phantom section: Flat Section Ambient temperature: 22.1°C; Liquid temperature: 22.3°C

**DASY5** Configuration:


- Probe: EX3DV4 SN3770; ConvF(4.38, 4.38, 4.38); Calibrated: 2018/4/25;
- Sensor-Surface: 2mm (Mechanical Surface Detection)
- Electronics: DAE4 Sn856; Calibrated: 2018/4/21
- Phantom: ELI
- DASY52 52.8.8(1258); SEMCAD X 14.6.10(7373)

Area Scan (61x121x1): Interpolated grid: dx=10 mm, dy=10 mm

Maximum value of SAR (interpolated) = 1.65 W/kg

# Zoom Scan (7x7x12)/Cube 0: Measurement grid: dx=4mm, dy=4mm, dz=2mm

Reference Value = 2.230 V/m; Power Drift = -0.19 dB Peak SAR (extrapolated) = 3.84 W/kg SAR(1 g) = 0.831 W/kg; SAR(10 g) = 0.256 W/kg Maximum value of SAR (measured) = 1.74 W/kg



0 dB = 1.74 W/kg = 2.41 dBW/kg

Unless otherwise stated the results shown in this test report refer only to the sample(s) tested and such sample(s) are retained for 90 days only.

除非另有說明,此報告結果僅對測試之樣品負責,同時此樣品僅保留90天。本報告未經本公司書面許可,不可部份複製。 This document is issued by the Company subject to its General Conditions of Service printed overleaf, available on request or accessible at <u>www.sgs.com/terms\_and\_conditions.htm</u> and for electronic format documents, subject to Terms and Conditions for Electronic Documents at www.sqs.com/terms e-document.htm. Attention is drawn to the limitation of liability, indemnification and jurisdiction issues defined therein. Any holder of this document is advised that information contained hereon reflects the Company's findings at the time of its intervention only and within the limits of Client's instructions, if any. The Company's sole responsibility is to its Client and this document does not exonerate parties to a transaction from exercising all their rights and obligations under the transaction documents. This document cannot be reproduced except in full, without prior written approval of the Company. Any unauthorized alteration, forgery or falsification of the content or appearance of this document is unlawful and offenders may be prosecuted to the fullest extent of the law.

No.134,Wu Kung Road, New Taipei Industrial Park, Wuku District, New Taipei City, Taiwan 24803/新北市五股區新北產業園區五工路 134號 SGS Taiwan Ltd.

t (886-2) 2299-3279 台灣檢驗科技股份有限公司



Report No. : EN/2019/40003 Page: 87 of 110

Date: 2019/4/6

## WLAN 802.11ac(160M) 5.6G\_Body\_Top side\_CH 114\_Aux\_0mm

Communication System: WLAN 5G; Frequency: 5570 MHz; Duty Cycle: 1:1 Medium parameters used: f = 5570 MHz;  $\sigma$  = 5.774 S/m;  $\epsilon_r$  = 48.043;  $\rho$  = 1000 kg/m<sup>3</sup> Phantom section: Flat Section Ambient temperature: 22.1°C; Liquid temperature: 22.3°C

**DASY5** Configuration:

- Probe: EX3DV4 SN3770; ConvF(4.38, 4.38, 4.38); Calibrated: 2018/4/25;
- Sensor-Surface: 2mm (Mechanical Surface Detection)
- Electronics: DAE4 Sn856; Calibrated: 2018/4/21
- Phantom: ELI
- DASY52 52.8.8(1258); SEMCAD X 14.6.10(7373)

Area Scan (61x121x1): Interpolated grid: dx=10 mm, dy=10 mm

Maximum value of SAR (interpolated) = 0.724 W/kg

Zoom Scan (7x7x12)/Cube 0: Measurement grid: dx=4mm, dy=4mm, dz=2mm


Reference Value = 1.504 V/m; Power Drift = 0.17 dB Peak SAR (extrapolated) = 2.24 W/kg

SAR(1 g) = 0.449 W/kg; SAR(10 g) = 0.134 W/kg

Maximum value of SAR (measured) = 0.880 W/kg

Zoom Scan (7x7x12)/Cube 1: Measurement grid: dx=4mm, dy=4mm, dz=2mm Reference Value = 1.504 V/m; Power Drift = 0.17 dB Peak SAR (extrapolated) = 1.42 W/kg

SAR(1 g) = 0.343 W/kg; SAR(10 g) = 0.120 W/kg Maximum value of SAR (measured) = 0.654 W/kg



0 dB = 0.654 W/kg = -1.84 dBW/kg

除非另有說明,此報告結果僅對測試之樣品負責,同時此樣品僅保留90天。本報告未經本公司書面許可,不可部份複製。 This document is issued by the Company subject to its General Conditions of Service printed overleaf, available on request or accessible at <u>www.sgs.com/terms\_and\_conditions.htm</u> and for electronic format documents, subject to Terms and Conditions for Electronic Documents at www.sqs.com/terms e-document.htm. Attention is drawn to the limitation of liability, indemnification and jurisdiction issues defined therein. Any holder of this document is advised that information contained hereon reflects the Company's findings at the time of its intervention only and within the limits of Client's instructions, if any. The Company's sole responsibility is to its Client and this document does not exonerate parties to a transaction from exercising all their rights and obligations under the transaction documents. This document cannot be reproduced except in full, without prior written approval of the Company. Any unauthorized alteration, forgery or falsification of the content or appearance of this document is unlawful and offenders may be prosecuted to the fullest extent of the law.

Unless otherwise stated the results shown in this test report refer only to the sample(s) tested and such sample(s) are retained for 90 days only.



Report No. : EN/2019/40003 Page: 88 of 110

Date: 2019/4/7

## WLAN 802.11ac(80M) 5.8G\_Body\_Top side\_CH 155\_Aux\_0mm

Communication System: WLAN 5G; Frequency: 5775 MHz; Duty Cycle: 1:1 Medium parameters used: f = 5775 MHz;  $\sigma$  = 6.108 S/m;  $\epsilon_r$  = 47.426;  $\rho$  = 1000 kg/m<sup>3</sup> Phantom section: Flat Section Ambient temperature: 21.9°C; Liquid temperature: 22.2°C

**DASY5** Configuration:

- Probe: EX3DV4 SN3770; ConvF(4.38, 4.38, 4.38); Calibrated: 2018/4/25;
- Sensor-Surface: 2mm (Mechanical Surface Detection)
- Electronics: DAE4 Sn856; Calibrated: 2018/4/21
- Phantom: ELI
- DASY52 52.8.8(1258); SEMCAD X 14.6.10(7373)

Area Scan (61x121x1): Interpolated grid: dx=10 mm, dy=10 mm

Maximum value of SAR (interpolated) = 1.35 W/kg

Zoom Scan (7x7x12)/Cube 0: Measurement grid: dx=4mm, dy=4mm, dz=2mm

Reference Value = 1.369 V/m; Power Drift = 0.05 dB


Peak SAR (extrapolated) = 3.60 W/kg

SAR(1 g) = 0.768 W/kg; SAR(10 g) = 0.242 W/kg

Maximum value of SAR (measured) = 1.55 W/kg

Zoom Scan (7x7x12)/Cube 1: Measurement grid: dx=4mm, dy=4mm, dz=2mm Reference Value = 1.369 V/m; Power Drift = 0.05 dB Peak SAR (extrapolated) = 3.10 W/kg

SAR(1 g) = 0.552 W/kg; SAR(10 g) = 0.213 W/kg Maximum value of SAR (measured) = 1.34 W/kg



0 dB = 1.34 W/kg = 1.27 dBW/kg

Unless otherwise stated the results shown in this test report refer only to the sample(s) tested and such sample(s) are retained for 90 days only.

除非另有說明,此報告結果僅對測試之樣品負責,同時此樣品僅保留90天。本報告未經本公司書面許可,不可部份複製。 This document is issued by the Company subject to its General Conditions of Service printed overleaf, available on request or accessible at <u>www.sgs.com/terms\_and\_conditions.htm</u> and for electronic format documents, subject to Terms and Conditions for Electronic Documents at www.sqs.com/terms e-document.htm. Attention is drawn to the limitation of liability, indemnification and jurisdiction issues defined therein. Any holder of this document is advised that information contained hereon reflects the Company's findings at the time of its intervention only and within the limits of Client's instructions, if any. The Company's sole responsibility is to its Client and this document does not exonerate parties to a transaction from exercising all their rights and obligations under the transaction documents. This document cannot be reproduced except in full, without prior written approval of the Company. Any unauthorized alteration, forgery or falsification of the content or appearance of this document is unlawful and offenders may be prosecuted to the fullest extent of the law.



Report No. : EN/2019/40003 Page: 89 of 110

Date: 2019/4/1

### WLAN 802.11b\_Body\_Top side\_CH 1\_Main\_0mm

Communication System: WLAN 2.45G; Frequency: 2412 MHz; Duty Cycle: 1:1 Medium parameters used: f = 2412 MHz;  $\sigma$  = 1.914 S/m;  $\epsilon_r$  = 54.025;  $\rho$  = 1000 kg/m<sup>3</sup> Phantom section: Flat Section Ambient temperature: 22.5°C; Liquid temperature: 22.1°C

**DASY5** Configuration:

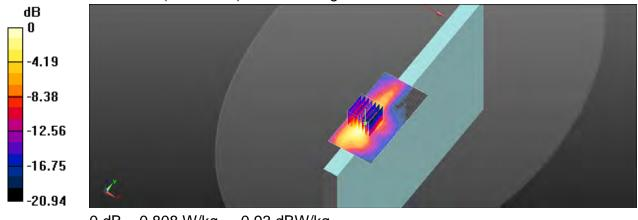
- Probe: EX3DV4 SN3770; ConvF(7.59, 7.59, 7.59); Calibrated: 2018/4/25;
- Sensor-Surface: 2mm (Mechanical Surface Detection)
- Electronics: DAE4 Sn856; Calibrated: 2018/4/21
- Phantom: ELI
- DASY52 52.8.8(1258); SEMCAD X 14.6.10(7373)

Area Scan (51x101x1): Interpolated grid: dx=12 mm, dy=12 mm

Maximum value of SAR (interpolated) = 0.791 W/kg

#### Zoom Scan (7x7x7)/Cube 0: Measurement grid: dx=5mm, dy=5mm, dz=5mm

Reference Value = 3.141 V/m; Power Drift = 0.12 dB Peak SAR (extrapolated) = 1.14 W/kg SAR(1 g) = 0.552 W/kg; SAR(10 g) = 0.248 W/kg Maximum value of SAR (measured) = 0.808 W/kg



0 dB = 0.808 W/kg = -0.93 dBW/kg

Unless otherwise stated the results shown in this test report refer only to the sample(s) tested and such sample(s) are retained for 90 days only.

除非另有說明,此報告結果僅對測試之樣品負責,同時此樣品僅保留90天。本報告未經本公司書面許可,不可部份複製。 This document is issued by the Company subject to its General Conditions of Service printed overleaf, available on request or accessible at <u>www.sgs.com/terms\_and\_conditions.htm</u> and for electronic format documents, subject to Terms and Conditions for Electronic Documents at www.sqs.com/terms e-document.htm. Attention is drawn to the limitation of liability, indemnification and jurisdiction issues defined therein. Any holder of this document is advised that information contained hereon reflects the Company's findings at the time of its intervention only and within the limits of Client's instructions, if any. The Company's sole responsibility is to its Client and this document does not exonerate parties to a transaction from exercising all their rights and obligations under the transaction documents. This document cannot be reproduced except in full, without prior written approval of the Company. Any unauthorized alteration, forgery or falsification of the content or appearance of this document is unlawful and offenders may be prosecuted to the fullest extent of the law.

No.134,Wu Kung Road, New Taipei Industrial Park, Wuku District, New Taipei City, Taiwan 24803/新北市五股區新北產業園區五工路 134號 SGS Taiwan Ltd.

t (886-2) 2299-3279 台灣檢驗科技股份有限公司



Report No. : EN/2019/40003 Page: 90 of 110

Date: 2019/4/2

### WLAN 802.11ac(80M) 5.2G\_Body\_Top side\_CH 42\_Main\_0mm

Communication System: WLAN 5G; Frequency: 5210 MHz; Duty Cycle: 1:1 Medium parameters used: f = 5210 MHz;  $\sigma$  = 5.209 S/m;  $\epsilon_r$  = 49.201;  $\rho$  = 1000 kg/m<sup>3</sup> Phantom section: Flat Section Ambient temperature: 22.4°C; Liquid temperature: 22.2°C

**DASY5** Configuration:

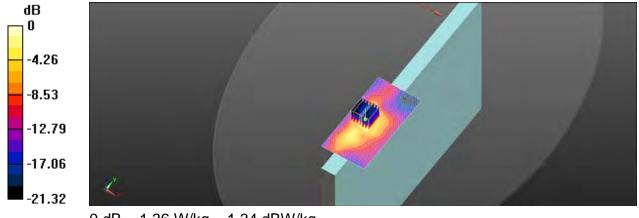
- Probe: EX3DV4 SN3770; ConvF(4.65, 4.65, 4.65); Calibrated: 2018/4/25;
- Sensor-Surface: 2mm (Mechanical Surface Detection)
- Electronics: DAE4 Sn856; Calibrated: 2018/4/21
- Phantom: ELI
- DASY52 52.8.8(1258); SEMCAD X 14.6.10(7373)

Area Scan (61x121x1): Interpolated grid: dx=10 mm, dy=10 mm

Maximum value of SAR (interpolated) = 1.26 W/kg

# Zoom Scan (7x7x12)/Cube 0: Measurement grid: dx=4mm, dy=4mm, dz=2mm

Reference Value = 1.893 V/m; Power Drift = 0.14 dB Peak SAR (extrapolated) = 3.38 W/kg SAR(1 g) = 0.666 W/kg; SAR(10 g) = 0.201 W/kg Maximum value of SAR (measured) = 1.36 W/kg



0 dB = 1.36 W/kg = 1.34 dBW/kg

Unless otherwise stated the results shown in this test report refer only to the sample(s) tested and such sample(s) are retained for 90 days only.

除非另有說明,此報告結果僅對測試之樣品負責,同時此樣品僅保留90天。本報告未經本公司書面許可,不可部份複製。 This document is issued by the Company subject to its General Conditions of Service printed overleaf, available on request or accessible at <u>www.sgs.com/terms\_and\_conditions.htm</u> and for electronic format documents, subject to Terms and Conditions for Electronic Documents at www.sqs.com/terms e-document.htm. Attention is drawn to the limitation of liability, indemnification and jurisdiction issues defined therein. Any holder of this document is advised that information contained hereon reflects the Company's findings at the time of its intervention only and within the limits of Client's instructions, if any. The Company's sole responsibility is to its Client and this document does not exonerate parties to a transaction from exercising all their rights and obligations under the transaction documents. This document cannot be reproduced except in full, without prior written approval of the Company. Any unauthorized alteration, forgery or falsification of the content or appearance of this document is unlawful and offenders may be prosecuted to the fullest extent of the law.

No.134,Wu Kung Road, New Taipei Industrial Park, Wuku District, New Taipei City, Taiwan 24803/新北市五股區新北產業園區五工路 134號 SGS Taiwan Ltd.

t (886-2) 2299-3279 台灣檢驗科技股份有限公司



Report No. : EN/2019/40003 Page: 91 of 110

Date: 2019/4/3

### WLAN 802.11ac(80M) 5.3G\_Body\_Top side\_CH 58\_Main\_0mm

Communication System: WLAN 5G; Frequency: 5290 MHz; Duty Cycle: 1:1 Medium parameters used: f = 5290 MHz;  $\sigma$  = 5.331 S/m;  $\epsilon_r$  = 48.899;  $\rho$  = 1000 kg/m<sup>3</sup> Phantom section: Flat Section Ambient temperature: 22.3°C; Liquid temperature: 22.6°C

**DASY5** Configuration:


- Probe: EX3DV4 SN3770; ConvF(4.65, 4.65, 4.65); Calibrated: 2018/4/25;
- Sensor-Surface: 2mm (Mechanical Surface Detection)
- Electronics: DAE4 Sn856; Calibrated: 2018/4/21
- Phantom: ELI
- DASY52 52.8.8(1258); SEMCAD X 14.6.10(7373)

Area Scan (61x121x1): Interpolated grid: dx=10 mm, dy=10 mm

Maximum value of SAR (interpolated) = 1.30 W/kg

#### Zoom Scan (7x7x12)/Cube 0: Measurement grid: dx=4mm, dy=4mm, dz=2mm Reference Value = 2.472 V/m; Power Drift = 0.18 dB

Peak SAR (extrapolated) = 3.49 W/kg SAR(1 g) = 0.690 W/kg; SAR(10 g) = 0.213 W/kg Maximum value of SAR (measured) = 1.39 W/kg



0 dB = 1.39 W/kg = 1.43 dBW/kg

Unless otherwise stated the results shown in this test report refer only to the sample(s) tested and such sample(s) are retained for 90 days only.

除非另有說明,此報告結果僅對測試之樣品負責,同時此樣品僅保留90天。本報告未經本公司書面許可,不可部份複製。 This document is issued by the Company subject to its General Conditions of Service printed overleaf, available on request or accessible at <u>www.sgs.com/terms\_and\_conditions.htm</u> and for electronic format documents, subject to Terms and Conditions for Electronic Documents at www.sqs.com/terms e-document.htm. Attention is drawn to the limitation of liability, indemnification and jurisdiction issues defined therein. Any holder of this document is advised that information contained hereon reflects the Company's findings at the time of its intervention only and within the limits of Client's instructions, if any. The Company's sole responsibility is to its Client and this document does not exonerate parties to a transaction from exercising all their rights and obligations under the transaction documents. This document cannot be reproduced except in full, without prior written approval of the Company. Any unauthorized alteration, forgery or falsification of the content or appearance of this document is unlawful and offenders may be prosecuted to the fullest extent of the law.

No.134,Wu Kung Road, New Taipei Industrial Park, Wuku District, New Taipei City, Taiwan 24803/新北市五股區新北產業園區五工路 134號 SGS Taiwan Ltd.

t (886-2) 2299-3279 台灣檢驗科技股份有限公司



Report No. : EN/2019/40003 Page: 92 of 110

Date: 2019/4/6

## WLAN 802.11ac(80M) 5.6G\_Body\_Top side\_CH 138\_Main\_0mm

Communication System: WLAN 5G; Frequency: 5690 MHz; Duty Cycle: 1:1 Medium parameters used: f = 5690 MHz;  $\sigma$  = 5.985 S/m;  $\epsilon_r$  = 47.681;  $\rho$  = 1000 kg/m<sup>3</sup> Phantom section: Flat Section Ambient temperature: 22.1°C; Liquid temperature: 22.3°C

**DASY5** Configuration:

- Probe: EX3DV4 SN3770; ConvF(4.38, 4.38, 4.38); Calibrated: 2018/4/25;
- Sensor-Surface: 2mm (Mechanical Surface Detection)
- Electronics: DAE4 Sn856; Calibrated: 2018/4/21
- Phantom: ELI
- DASY52 52.8.8(1258); SEMCAD X 14.6.10(7373)

Area Scan (61x121x1): Interpolated grid: dx=10 mm, dy=10 mm

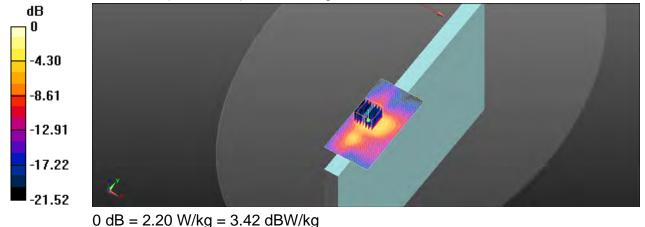
Maximum value of SAR (interpolated) = 2.11 W/kg

#### Zoom Scan (7x7x12)/Cube 0: Measurement grid: dx=4mm, dy=4mm, dz=2mm Reference Value = 1.333 V/m; Power Drift = 0.02 dB

Peak SAR (extrapolated) = 5.96 W/kg

SAR(1 g) = 1.06 W/kg; SAR(10 g) = 0.314 W/kg

Maximum value of SAR (measured) = 2.20 W/kg



Unless otherwise stated the results shown in this test report refer only to the sample(s) tested and such sample(s) are retained for 90 days only.

除非另有說明,此報告結果僅對測試之樣品負責,同時此樣品僅保留90天。本報告未經本公司書面許可,不可部份複製。 This document is issued by the Company subject to its General Conditions of Service printed overleaf, available on request or accessible at <u>www.sgs.com/terms\_and\_conditions.htm</u> and for electronic format documents, subject to Terms and Conditions for Electronic Documents at www.sqs.com/terms e-document.htm. Attention is drawn to the limitation of liability, indemnification and jurisdiction issues defined therein. Any holder of this document is advised that information contained hereon reflects the Company's findings at the time of its intervention only and within the limits of Client's instructions, if any. The Company's sole responsibility is to its Client and this document does not exonerate parties to a transaction from exercising all their rights and obligations under the transaction documents. This document cannot be reproduced except in full, without prior written approval of the Company. Any unauthorized alteration, forgery or falsification of the content or appearance of this document is unlawful and offenders may be prosecuted to the fullest extent of the law.

No.134,Wu Kung Road, New Taipei Industrial Park, Wuku District, New Taipei City, Taiwan 24803/新北市五股區新北產業園區五工路 134號 SGS Taiwan Ltd.

t (886-2) 2299-3279 台灣檢驗科技股份有限公司



Report No. : EN/2019/40003 Page: 93 of 110

Date: 2019/4/6

## WLAN 802.11ac(160M) 5.6G\_Body\_Top side\_CH 114\_Main\_0mm

Communication System: WLAN 5G; Frequency: 5570 MHz; Duty Cycle: 1:1 Medium parameters used: f = 5570 MHz;  $\sigma$  = 5.774 S/m;  $\epsilon_r$  = 48.043;  $\rho$  = 1000 kg/m<sup>3</sup> Phantom section: Flat Section Ambient temperature: 22.1°C; Liquid temperature: 22.3°C

**DASY5** Configuration:

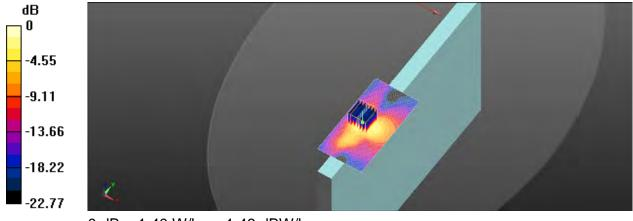
- Probe: EX3DV4 SN3770; ConvF(4.38, 4.38, 4.38); Calibrated: 2018/4/25;
- Sensor-Surface: 2mm (Mechanical Surface Detection)
- Electronics: DAE4 Sn856; Calibrated: 2018/4/21
- Phantom: ELI
- DASY52 52.8.8(1258); SEMCAD X 14.6.10(7373)

Area Scan (61x121x1): Interpolated grid: dx=10 mm, dy=10 mm

Maximum value of SAR (interpolated) = 1.23 W/kg

# Zoom Scan (7x7x12)/Cube 0: Measurement grid: dx=4mm, dy=4mm, dz=2mm

Reference Value = 1.658 V/m; Power Drift = 0.12 dB Peak SAR (extrapolated) = 3.13 W/kg SAR(1 g) = 0.676 W/kg; SAR(10 g) = 0.208 W/kg Maximum value of SAR (measured) = 1.40 W/kg



0 dB = 1.40 W/kg = 1.46 dBW/kg

Unless otherwise stated the results shown in this test report refer only to the sample(s) tested and such sample(s) are retained for 90 days only.

除非另有說明,此報告結果僅對測試之樣品負責,同時此樣品僅保留90天。本報告未經本公司書面許可,不可部份複製。 This document is issued by the Company subject to its General Conditions of Service printed overleaf, available on request or accessible at <u>www.sgs.com/terms\_and\_conditions.htm</u> and for electronic format documents, subject to Terms and Conditions for Electronic Documents at www.sqs.com/terms e-document.htm. Attention is drawn to the limitation of liability, indemnification and jurisdiction issues defined therein. Any holder of this document is advised that information contained hereon reflects the Company's findings at the time of its intervention only and within the limits of Client's instructions, if any. The Company's sole responsibility is to its Client and this document does not exonerate parties to a transaction from exercising all their rights and obligations under the transaction documents. This document cannot be reproduced except in full, without prior written approval of the Company. Any unauthorized alteration, forgery or falsification of the content or appearance of this document is unlawful and offenders may be prosecuted to the fullest extent of the law.



Report No. : EN/2019/40003 Page: 94 of 110

Date: 2019/4/7

## WLAN 802.11ac(80M) 5.8G\_Body\_Top side\_CH 155\_Main\_0mm

Communication System: WLAN 5G; Frequency: 5775 MHz; Duty Cycle: 1:1 Medium parameters used: f = 5775 MHz;  $\sigma$  = 6.108 S/m;  $\epsilon_r$  = 47.426;  $\rho$  = 1000 kg/m<sup>3</sup> Phantom section: Flat Section Ambient temperature: 21.9°C; Liquid temperature: 22.2°C

**DASY5** Configuration:

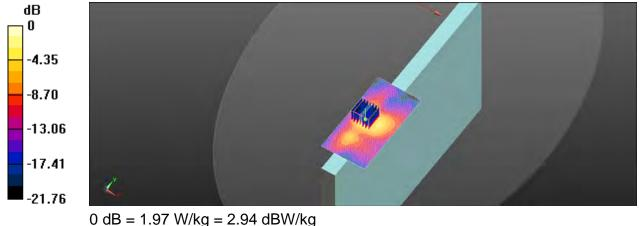
- Probe: EX3DV4 SN3770; ConvF(4.38, 4.38, 4.38); Calibrated: 2018/4/25;
- Sensor-Surface: 2mm (Mechanical Surface Detection)
- Electronics: DAE4 Sn856; Calibrated: 2018/4/21
- Phantom: ELI
- DASY52 52.8.8(1258); SEMCAD X 14.6.10(7373)

Area Scan (61x121x1): Interpolated grid: dx=10 mm, dy=10 mm

Maximum value of SAR (interpolated) = 1.90 W/kg

# Zoom Scan (7x7x12)/Cube 0: Measurement grid: dx=4mm, dy=4mm, dz=2mm

Reference Value = 1.445 V/m; Power Drift = 0.17 dB Peak SAR (extrapolated) = 5.60 W/kg SAR(1 g) = 0.948 W/kg; SAR(10 g) = 0.283 W/kg Maximum value of SAR (measured) = 1.97 W/kg



Unless otherwise stated the results shown in this test report refer only to the sample(s) tested and such sample(s) are retained for 90 days only.

除非另有說明,此報告結果僅對測試之樣品負責,同時此樣品僅保留90天。本報告未經本公司書面許可,不可部份複製。 This document is issued by the Company subject to its General Conditions of Service printed overleaf, available on request or accessible at <u>www.sgs.com/terms\_and\_conditions.htm</u> and for electronic format documents, subject to Terms and Conditions for Electronic Documents at www.sqs.com/terms e-document.htm. Attention is drawn to the limitation of liability, indemnification and jurisdiction issues defined therein. Any holder of this document is advised that information contained hereon reflects the Company's findings at the time of its intervention only and within the limits of Client's instructions, if any. The Company's sole responsibility is to its Client and this document does not exonerate parties to a transaction from exercising all their rights and obligations under the transaction documents. This document cannot be reproduced except in full, without prior written approval of the Company. Any unauthorized alteration, forgery or falsification of the content or appearance of this document is unlawful and offenders may be prosecuted to the fullest extent of the law.



Report No. : EN/2019/40003 Page: 95 of 110

Date: 2019/4/1

### WLAN 802.11b\_Body\_Top side\_CH 11\_Aux\_0mm

Communication System: WLAN 2.45G; Frequency: 2462 MHz; Duty Cycle: 1:1 Medium parameters used: f = 2462 MHz;  $\sigma$  = 1.976 S/m;  $\epsilon_r$  = 53.902;  $\rho$  = 1000 kg/m<sup>3</sup> Phantom section: Flat Section Ambient temperature: 22.5°C; Liquid temperature: 22.1°C

**DASY5** Configuration:

- Probe: EX3DV4 SN3770; ConvF(7.59, 7.59, 7.59); Calibrated: 2018/4/25;
- Sensor-Surface: 2mm (Mechanical Surface Detection)
- Electronics: DAE4 Sn856; Calibrated: 2018/4/21
- Phantom: ELI
- DASY52 52.8.8(1258); SEMCAD X 14.6.10(7373)

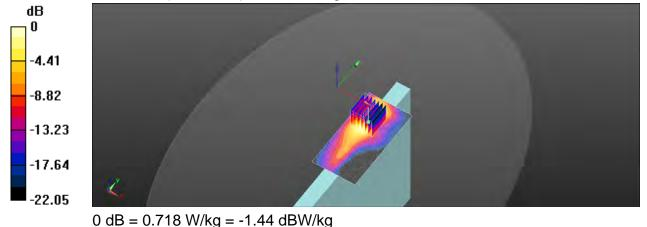
Area Scan (51x101x1): Interpolated grid: dx=12 mm, dy=12 mm

Maximum value of SAR (interpolated) = 0.741 W/kg

#### Zoom Scan (7x7x7)/Cube 0: Measurement grid: dx=5mm, dy=5mm, dz=5mm

Reference Value = 2.256 V/m; Power Drift = 0.08 dB Peak SAR (extrapolated) = 1.02 W/kg SAR(1 g) = 0.479 W/kg; SAR(10 g) = 0.210 W/kg

Maximum value of SAR (measured) = 0.718 W/kg



Unless otherwise stated the results shown in this test report refer only to the sample(s) tested and such sample(s) are retained for 90 days only.

除非另有說明,此報告結果僅對測試之樣品負責,同時此樣品僅保留90天。本報告未經本公司書面許可,不可部份複製。 This document is issued by the Company subject to its General Conditions of Service printed overleaf, available on request or accessible at <u>www.sgs.com/terms\_and\_conditions.htm</u> and for electronic format documents, subject to Terms and Conditions for Electronic Documents at www.sqs.com/terms e-document.htm. Attention is drawn to the limitation of liability, indemnification and jurisdiction issues defined therein. Any holder of this document is advised that information contained hereon reflects the Company's findings at the time of its intervention only and within the limits of Client's instructions, if any. The Company's sole responsibility is to its Client and this document does not exonerate parties to a transaction from exercising all their rights and obligations under the transaction documents. This document cannot be reproduced except in full, without prior written approval of the Company. Any unauthorized alteration, forgery or falsification of the content or appearance of this document is unlawful and offenders may be prosecuted to the fullest extent of the law.



Report No. : EN/2019/40003 Page: 96 of 110

Date: 2019/4/1

#### WLAN 802.11n(40M)\_Body\_Top side\_CH 4\_Aux\_0mm

Communication System: WLAN 2.45G; Frequency: 2427 MHz; Duty Cycle: 1:1 Medium parameters used: f = 2427 MHz;  $\sigma$  = 1.929 S/m;  $\epsilon_r$  = 53.995;  $\rho$  = 1000 kg/m<sup>3</sup> Phantom section: Flat Section Ambient temperature: 22.5°C; Liquid temperature: 22.1°C

**DASY5** Configuration:

- Probe: EX3DV4 SN3770; ConvF(7.59, 7.59, 7.59); Calibrated: 2018/4/25;
- Sensor-Surface: 2mm (Mechanical Surface Detection)
- Electronics: DAE4 Sn856; Calibrated: 2018/4/21
- Phantom: ELI
- DASY52 52.8.8(1258); SEMCAD X 14.6.10(7373)

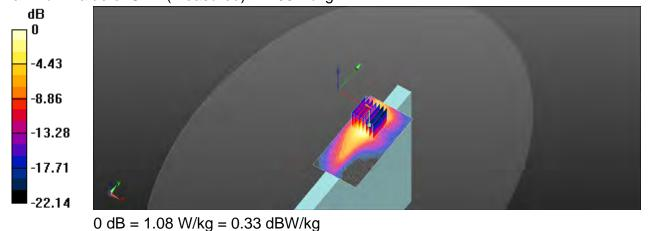
Area Scan (51x101x1): Interpolated grid: dx=12 mm, dy=12 mm

Maximum value of SAR (interpolated) = 1.11 W/kg

#### Zoom Scan (7x7x7)/Cube 0: Measurement grid: dx=5mm, dy=5mm, dz=5mm

Reference Value = 3.169 V/m; Power Drift = 0.07 dB Peak SAR (extrapolated) = 1.54 W/kg SAR(1 g) = 0.728 W/kg; SAR(10 g) = 0.319 W/kg

Maximum value of SAR (measured) = 1.08 W/kg



Unless otherwise stated the results shown in this test report refer only to the sample(s) tested and such sample(s) are retained for 90 days only.

除非另有說明,此報告結果僅對測試之樣品負責,同時此樣品僅保留90天。本報告未經本公司書面許可,不可部份複製。 This document is issued by the Company subject to its General Conditions of Service printed overleaf, available on request or accessible at <u>www.sgs.com/terms\_and\_conditions.htm</u> and for electronic format documents, subject to Terms and Conditions for Electronic Documents at www.sqs.com/terms e-document.htm. Attention is drawn to the limitation of liability, indemnification and jurisdiction issues defined therein. Any holder of this document is advised that information contained hereon reflects the Company's findings at the time of its intervention only and within the limits of Client's instructions, if any. The Company's sole responsibility is to its Client and this document does not exonerate parties to a transaction from exercising all their rights and obligations under the transaction documents. This document cannot be reproduced except in full, without prior written approval of the Company. Any unauthorized alteration, forgery or falsification of the content or appearance of this document is unlawful and offenders may be prosecuted to the fullest extent of the law.

No.134,Wu Kung Road, New Taipei Industrial Park, Wuku District, New Taipei City, Taiwan 24803/新北市五股區新北產業園區五工路 134號 SGS Taiwan Ltd.

t (886-2) 2299-3279 台灣檢驗科技股份有限公司

f (886-2) 2298-0488



Report No. : EN/2019/40003 Page: 97 of 110

Date: 2019/4/1

#### Bluetooth(GFSK)\_Body\_Top side\_CH 39\_Aux\_0mm

Communication System: Bluetooth; Frequency: 2441 MHz; Duty Cycle: 1:1 Medium parameters used: f = 2441 MHz;  $\sigma$  = 1.947 S/m;  $\epsilon_r$  = 53.925;  $\rho$  = 1000 kg/m<sup>3</sup> Phantom section: Flat Section Ambient temperature: 22.5°C; Liquid temperature: 22.1°C

**DASY5** Configuration:

- Probe: EX3DV4 SN3770; ConvF(7.59, 7.59, 7.59); Calibrated: 2018/4/25;
- Sensor-Surface: 2mm (Mechanical Surface Detection)
- Electronics: DAE4 Sn856; Calibrated: 2018/4/21
- Phantom: ELI
- DASY52 52.8.8(1258); SEMCAD X 14.6.10(7373)

Area Scan (51x101x1): Interpolated grid: dx=12 mm, dy=12 mm


Maximum value of SAR (interpolated) = 0.100 W/kg

#### Zoom Scan (7x7x7)/Cube 0: Measurement grid: dx=5mm, dy=5mm, dz=5mm

Reference Value = 1.991 V/m; Power Drift = 0.04 dB Peak SAR (extrapolated) = 0.136 W/kg

# SAR(1 g) = 0.069 W/kg; SAR(10 g) = 0.033 W/kg

Maximum value of SAR (measured) = 0.0979 W/kg



Unless otherwise stated the results shown in this test report refer only to the sample(s) tested and such sample(s) are retained for 90 days only.

除非另有說明,此報告結果僅對測試之樣品負責,同時此樣品僅保留90天。本報告未經本公司書面許可,不可部份複製。 This document is issued by the Company subject to its General Conditions of Service printed overleaf, available on request or accessible at <u>www.sgs.com/terms\_and\_conditions.htm</u> and for electronic format documents, subject to Terms and Conditions for Electronic Documents at www.sqs.com/terms e-document.htm. Attention is drawn to the limitation of liability, indemnification and jurisdiction issues defined therein. Any holder of this document is advised that information contained hereon reflects the Company's findings at the time of its intervention only and within the limits of Client's instructions, if any. The Company's sole responsibility is to its Client and this document does not exonerate parties to a transaction from exercising all their rights and obligations under the transaction documents. This document cannot be reproduced except in full, without prior written approval of the Company. Any unauthorized alteration, forgery or falsification of the content or appearance of this document is unlawful and offenders may be prosecuted to the fullest extent of the law.

No.134,Wu Kung Road, New Taipei Industrial Park, Wuku District, New Taipei City, Taiwan 24803/新北市五股區新北產業園區五工路 134號 SGS Taiwan Ltd.

t (886-2) 2299-3279 台灣檢驗科技股份有限公司

f (886-2) 2298-0488



Report No. : EN/2019/40003 Page: 98 of 110

Date: 2019/4/2

## WLAN 802.11ac(80M) 5.2G\_Body\_Top side\_CH 42\_Aux\_0mm

Communication System: WLAN 5G; Frequency: 5210 MHz; Duty Cycle: 1:1 Medium parameters used: f = 5210 MHz;  $\sigma$  = 5.209 S/m;  $\epsilon_r$  = 49.201;  $\rho$  = 1000 kg/m<sup>3</sup> Phantom section: Flat Section Ambient temperature: 22.4°C; Liquid temperature: 22.2°C

**DASY5** Configuration:

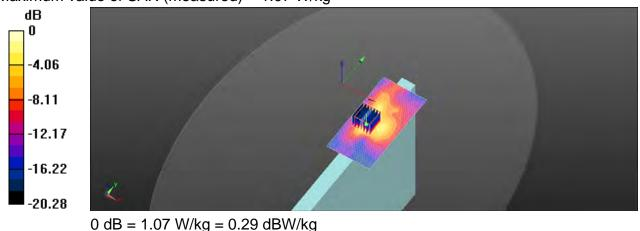
- Probe: EX3DV4 SN3770; ConvF(4.65, 4.65, 4.65); Calibrated: 2018/4/25;
- Sensor-Surface: 2mm (Mechanical Surface Detection)
- Electronics: DAE4 Sn856; Calibrated: 2018/4/21
- Phantom: ELI
- DASY52 52.8.8(1258); SEMCAD X 14.6.10(7373)

Area Scan (61x121x1): Interpolated grid: dx=10 mm, dy=10 mm

Maximum value of SAR (interpolated) = 0.991 W/kg

## Zoom Scan (7x7x12)/Cube 0: Measurement grid: dx=4mm, dy=4mm, dz=2mm

Reference Value = 1.736 V/m; Power Drift = 0.09 dB Peak SAR (extrapolated) = 2.45 W/kg SAR(1 g) = 0.550 W/kg; SAR(10 g) = 0.170 W/kg Maximum value of SAR (measured) = 1.07 W/kg



Unless otherwise stated the results shown in this test report refer only to the sample(s) tested and such sample(s) are retained for 90 days only.

除非另有說明,此報告結果僅對測試之樣品負責,同時此樣品僅保留90天。本報告未經本公司書面許可,不可部份複製。 This document is issued by the Company subject to its General Conditions of Service printed overleaf, available on request or accessible at <u>www.sgs.com/terms\_and\_conditions.htm</u> and for electronic format documents, subject to Terms and Conditions for Electronic Documents at www.sqs.com/terms e-document.htm. Attention is drawn to the limitation of liability, indemnification and jurisdiction issues defined therein. Any holder of this document is advised that information contained hereon reflects the Company's findings at the time of its intervention only and within the limits of Client's instructions, if any. The Company's sole responsibility is to its Client and this document does not exonerate parties to a transaction from exercising all their rights and obligations under the transaction documents. This document cannot be reproduced except in full, without prior written approval of the Company. Any unauthorized alteration, forgery or falsification of the content or appearance of this document is unlawful and offenders may be prosecuted to the fullest extent of the law.



Report No. : EN/2019/40003 Page: 99 of 110

Date: 2019/4/3

### WLAN 802.11ac(80M) 5.3G\_Body\_Top side\_CH 58\_Aux\_0mm

Communication System: WLAN 5G; Frequency: 5290 MHz; Duty Cycle: 1:1 Medium parameters used: f = 5290 MHz;  $\sigma$  = 5.331 S/m;  $\epsilon_r$  = 48.899;  $\rho$  = 1000 kg/m<sup>3</sup> Phantom section: Flat Section Ambient temperature: 22.3°C; Liquid temperature: 22.6°C

**DASY5** Configuration:

- Probe: EX3DV4 SN3770; ConvF(4.65, 4.65, 4.65); Calibrated: 2018/4/25;
- Sensor-Surface: 2mm (Mechanical Surface Detection)
- Electronics: DAE4 Sn856; Calibrated: 2018/4/21
- Phantom: ELI
- DASY52 52.8.8(1258); SEMCAD X 14.6.10(7373)

Area Scan (61x121x1): Interpolated grid: dx=10 mm, dy=10 mm

Maximum value of SAR (interpolated) = 0.850 W/kg

Zoom Scan (7x7x12)/Cube 0: Measurement grid: dx=4mm, dy=4mm, dz=2mm


Reference Value = 1.454 V/m; Power Drift = 0.13 dB Peak SAR (extrapolated) = 2.19 W/kg

SAR(1 g) = 0.483 W/kg; SAR(10 g) = 0.152 W/kg

Maximum value of SAR (measured) = 0.940 W/kg

Zoom Scan (7x7x12)/Cube 1: Measurement grid: dx=4mm, dy=4mm, dz=2mm Reference Value = 1.454 V/m; Power Drift = 0.13 dB Peak SAR (extrapolated) = 1.38 W/kg

SAR(1 g) = 0.315 W/kg; SAR(10 g) = 0.122 W/kg Maximum value of SAR (measured) = 0.619 W/kg



Unless otherwise stated the results shown in this test report refer only to the sample(s) tested and such sample(s) are retained for 90 days only.

除非另有說明,此報告結果僅對測試之樣品負責,同時此樣品僅保留90天。本報告未經本公司書面許可,不可部份複製。 This document is issued by the Company subject to its General Conditions of Service printed overleaf, available on request or accessible at <u>www.sgs.com/terms\_and\_conditions.htm</u> and for electronic format documents, subject to Terms and Conditions for Electronic Documents at www.sqs.com/terms e-document.htm. Attention is drawn to the limitation of liability, indemnification and jurisdiction issues defined therein. Any holder of this document is advised that information contained hereon reflects the Company's findings at the time of its intervention only and within the limits of Client's instructions, if any. The Company's sole responsibility is to its Client and this document does not exonerate parties to a transaction from exercising all their rights and obligations under the transaction documents. This document cannot be reproduced except in full, without prior written approval of the Company. Any unauthorized alteration, forgery or falsification of the content or appearance of this document is unlawful and offenders may be prosecuted to the fullest extent of the law.

No.134,Wu Kung Road, New Taipei Industrial Park, Wuku District, New Taipei City, Taiwan 24803/新北市五股區新北產業園區五工路 134號 SGS Taiwan Ltd.

t (886-2) 2299-3279 台灣檢驗科技股份有限公司

f (886-2) 2298-0488



Report No. : EN/2019/40003 Page: 100 of 110

Date: 2019/4/6

## WLAN 802.11ac(80M) 5.6G\_Body\_Top side\_CH 138\_Aux\_0mm

Communication System: WLAN 5G; Frequency: 5690 MHz; Duty Cycle: 1:1 Medium parameters used: f = 5690 MHz;  $\sigma$  = 5.985 S/m;  $\epsilon_r$  = 47.681;  $\rho$  = 1000 kg/m<sup>3</sup> Phantom section: Flat Section Ambient temperature: 22.1°C; Liquid temperature: 22.3°C

**DASY5** Configuration:

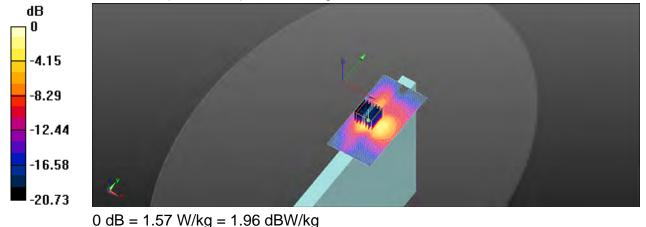
- Probe: EX3DV4 SN3770; ConvF(4.38, 4.38, 4.38); Calibrated: 2018/4/25;
- Sensor-Surface: 2mm (Mechanical Surface Detection)
- Electronics: DAE4 Sn856; Calibrated: 2018/4/21
- Phantom: ELI
- DASY52 52.8.8(1258); SEMCAD X 14.6.10(7373)

Area Scan (61x121x1): Interpolated grid: dx=10 mm, dy=10 mm

Maximum value of SAR (interpolated) = 1.39 W/kg

# Zoom Scan (7x7x12)/Cube 0: Measurement grid: dx=4mm, dy=4mm, dz=2mm

Reference Value = 2.467 V/m; Power Drift = 0.05 dB Peak SAR (extrapolated) = 3.80 W/kg SAR(1 g) = 0.760 W/kg; SAR(10 g) = 0.230 W/kg Maximum value of SAR (measured) = 1.57 W/kg



Unless otherwise stated the results shown in this test report refer only to the sample(s) tested and such sample(s) are retained for 90 days only.

除非另有說明,此報告結果僅對測試之樣品負責,同時此樣品僅保留90天。本報告未經本公司書面許可,不可部份複製。 This document is issued by the Company subject to its General Conditions of Service printed overleaf, available on request or accessible at <u>www.sgs.com/terms\_and\_conditions.htm</u> and for electronic format documents, subject to Terms and Conditions for Electronic Documents at www.sqs.com/terms e-document.htm. Attention is drawn to the limitation of liability, indemnification and jurisdiction issues defined therein. Any holder of this document is advised that information contained hereon reflects the Company's findings at the time of its intervention only and within the limits of Client's instructions, if any. The Company's sole responsibility is to its Client and this document does not exonerate parties to a transaction from exercising all their rights and obligations under the transaction documents. This document cannot be reproduced except in full, without prior written approval of the Company. Any unauthorized alteration, forgery or falsification of the content or appearance of this document is unlawful and offenders may be prosecuted to the fullest extent of the law.

No.134,Wu Kung Road, New Taipei Industrial Park, Wuku District, New Taipei City, Taiwan 24803/新北市五股區新北產業園區五工路 134號 SGS Taiwan Ltd.

t (886-2) 2299-3279 台灣檢驗科技股份有限公司

f (886-2) 2298-0488

Member of SGS Group

www.tw.sas.com



Report No. : EN/2019/40003 Page: 101 of 110

Date: 2019/4/6

## WLAN 802.11ac(160M) 5.6G\_Body\_Top side\_CH 114\_Aux\_0mm

Communication System: WLAN 5G; Frequency: 5570 MHz; Duty Cycle: 1:1 Medium parameters used: f = 5570 MHz;  $\sigma$  = 5.774 S/m;  $\epsilon_r$  = 48.043;  $\rho$  = 1350 kg/m<sup>3</sup> Phantom section: Flat Section Ambient temperature: 22.1°C; Liquid temperature: 22.3°C

**DASY5** Configuration:

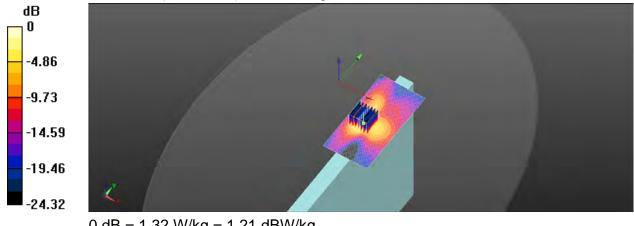
- Probe: EX3DV4 SN3770; ConvF(4.38, 4.38, 4.38); Calibrated: 2018/4/25;
- Sensor-Surface: 2mm (Mechanical Surface Detection)
- Electronics: DAE4 Sn856; Calibrated: 2018/4/21
- Phantom: ELI
- DASY52 52.8.8(1258); SEMCAD X 14.6.10(7373)

Area Scan (61x121x1): Interpolated grid: dx=10 mm, dy=10 mm

Maximum value of SAR (interpolated) = 1.26 W/kg

# Zoom Scan (7x7x12)/Cube 0: Measurement grid: dx=4mm, dy=4mm, dz=2mm

Reference Value = 1.956 V/m; Power Drift = 0.17 dB Peak SAR (extrapolated) = 2.94 W/kg SAR(1 g) = 0.723 W/kg; SAR(10 g) = 0.226 W/kg Maximum value of SAR (measured) = 1.32 W/kg



0 dB = 1.32 W/kg = 1.21 dBW/kg

Unless otherwise stated the results shown in this test report refer only to the sample(s) tested and such sample(s) are retained for 90 days only.

除非另有說明,此報告結果僅對測試之樣品負責,同時此樣品僅保留90天。本報告未經本公司書面許可,不可部份複製。 This document is issued by the Company subject to its General Conditions of Service printed overleaf, available on request or accessible at <u>www.sgs.com/terms\_and\_conditions.htm</u> and for electronic format documents, subject to Terms and Conditions for Electronic Documents at www.sqs.com/terms e-document.htm. Attention is drawn to the limitation of liability, indemnification and jurisdiction issues defined therein. Any holder of this document is advised that information contained hereon reflects the Company's findings at the time of its intervention only and within the limits of Client's instructions, if any. The Company's sole responsibility is to its Client and this document does not exonerate parties to a transaction from exercising all their rights and obligations under the transaction documents. This document cannot be reproduced except in full, without prior written approval of the Company. Any unauthorized alteration, forgery or falsification of the content or appearance of this document is unlawful and offenders may be prosecuted to the fullest extent of the law.



Report No. : EN/2019/40003 Page: 102 of 110

Date: 2019/4/7

## WLAN 802.11ac(80M) 5.8G\_Body\_Top side\_CH 155\_Aux\_0mm

Communication System: WLAN 5G; Frequency: 5775 MHz; Duty Cycle: 1:1 Medium parameters used: f = 5775 MHz;  $\sigma$  = 6.108 S/m;  $\epsilon_r$  = 47.426;  $\rho$  = 1000 kg/m<sup>3</sup> Phantom section: Flat Section Ambient temperature: 21.9°C; Liquid temperature: 22.2°C

**DASY5** Configuration:

- Probe: EX3DV4 SN3770; ConvF(4.38, 4.38, 4.38); Calibrated: 2018/4/25;
- Sensor-Surface: 2mm (Mechanical Surface Detection)
- Electronics: DAE4 Sn856; Calibrated: 2018/4/21
- Phantom: ELI
- DASY52 52.8.8(1258); SEMCAD X 14.6.10(7373)

Area Scan (61x121x1): Interpolated grid: dx=10 mm, dy=10 mm

Maximum value of SAR (interpolated) = 1.33 W/kg

Zoom Scan (7x7x12)/Cube 0: Measurement grid: dx=4mm, dy=4mm, dz=2mm

Reference Value = 1.047 V/m; Power Drift = 0.08 dB


Peak SAR (extrapolated) = 3.43 W/kg

SAR(1 g) = 0.687 W/kg; SAR(10 g) = 0.207 W/kg

Maximum value of SAR (measured) = 1.40 W/kg

Zoom Scan (7x7x12)/Cube 1: Measurement grid: dx=4mm, dy=4mm, dz=2mm Reference Value = 1.047 V/m; Power Drift = 0.08 dB Peak SAR (extrapolated) = 2.11 W/kg

SAR(1 g) = 0.525 W/kg; SAR(10 g) = 0.192 W/kg Maximum value of SAR (measured) = 1.07 W/kg



0 dB = 1.07 W/kg = 0.29 dBW/kg

Unless otherwise stated the results shown in this test report refer only to the sample(s) tested and such sample(s) are retained for 90 days only.

除非另有說明,此報告結果僅對測試之樣品負責,同時此樣品僅保留90天。本報告未經本公司書面許可,不可部份複製。 This document is issued by the Company subject to its General Conditions of Service printed overleaf, available on request or accessible at <u>www.sgs.com/terms\_and\_conditions.htm</u> and for electronic format documents, subject to Terms and Conditions for Electronic Documents at www.sqs.com/terms e-document.htm. Attention is drawn to the limitation of liability, indemnification and jurisdiction issues defined therein. Any holder of this document is advised that information contained hereon reflects the Company's findings at the time of its intervention only and within the limits of Client's instructions, if any. The Company's sole responsibility is to its Client and this document does not exonerate parties to a transaction from exercising all their rights and obligations under the transaction documents. This document cannot be reproduced except in full, without prior written approval of the Company. Any unauthorized alteration, forgery or falsification of the content or appearance of this document is unlawful and offenders may be prosecuted to the fullest extent of the law.



Report No. : EN/2019/40003 Page: 103 of 110

# 6. SAR System Performance Verification

Date: 2019/4/1

#### Dipole 2450 MHz SN:727

Communication System: CW; Frequency: 2450 MHz; Duty Cycle: 1:1 Medium parameters used: f = 2450 MHz;  $\sigma$  = 1.97 S/m;  $\epsilon_r$  = 53.921;  $\rho$  = 1000 kg/m<sup>3</sup> Phantom section: Flat Section Ambient temperature: 22.5°C; Liquid temperature: 22.1°C

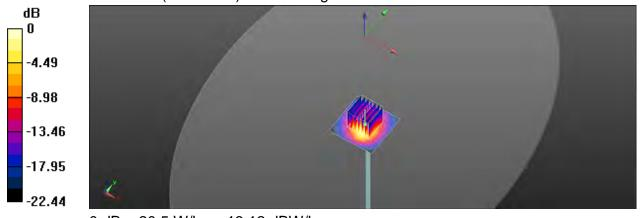
#### **DASY5** Configuration:

- Probe: EX3DV4 SN3770; ConvF(7.59, 7.59, 7.59); Calibrated: 2018/4/25;
- Sensor-Surface: 2mm (Mechanical Surface Detection)
- Electronics: DAE4 Sn856; Calibrated: 2018/4/21
- Phantom: ELI
- DASY52 52.8.8(1258); SEMCAD X 14.6.10(7373)

Pin=250mW/Area Scan (51x51x1): Interpolated grid: dx=12 mm, dy=12 mm Maximum value of SAR (interpolated) = 20.8 W/kg

#### Pin=250mW/Zoom Scan (7x7x7)/Cube 0: Measurement grid: dx=5mm, dy=5mm, dz=5mm

Reference Value = 102.6 V/m; Power Drift = -0.05 dB Peak SAR (extrapolated) = 27.7 W/kg SAR(1 g) = 13.1 W/kg; SAR(10 g) = 5.95 W/kgMaximum value of SAR (measured) = 20.5 W/kg



0 dB = 20.5 W/kg = 13.12 dBW/kg

Unless otherwise stated the results shown in this test report refer only to the sample(s) tested and such sample(s) are retained for 90 days only.

除非另有說明,此報告結果僅對測試之樣品負責,同時此樣品僅保留90天。本報告未經本公司書面許可,不可部份複製。 This document is issued by the Company subject to its General Conditions of Service printed overleaf, available on request or accessible at <u>www.sgs.com/terms\_and\_conditions.htm</u> and for electronic format documents, subject to Terms and Conditions for Electronic Documents at www.sqs.com/terms e-document.htm. Attention is drawn to the limitation of liability, indemnification and jurisdiction issues defined therein. Any holder of this document is advised that information contained hereon reflects the Company's findings at the time of its intervention only and within the limits of Client's instructions, if any. The Company's sole responsibility is to its Client and this document does not exonerate parties to a transaction from exercising all their rights and obligations under the transaction documents. This document be reproduced except in full, without prior written approval of the Company. Any unauthorized alteration, forgery or falsification of the content or appearance of this document is unlawful and offenders may be prosecuted to the fullest extent of the law.



Report No. : EN/2019/40003 Page: 104 of 110

#### Dipole 5200 MHz\_SN 1040\_Body

Date: 2019/4/2

Communication System: CW; Frequency: 5200 MHz; Duty Cycle: 1:1 Medium parameters used: f = 5200 MHz;  $\sigma$  = 5.184 S/m;  $\epsilon_r$  = 49.234;  $\rho$  = 1000 kg/m<sup>3</sup> Phantom section: Flat Section Ambient temperature: 22.4°C; Liquid temperature: 22.2°C

**DASY5** Configuration:

- Probe: EX3DV4 SN3770; ConvF(4.65, 4.65, 4.65); Calibrated: 2018/4/25;
- Sensor-Surface: 2mm (Mechanical Surface Detection)
- Electronics: DAE4 Sn856; Calibrated: 2018/4/21
- Phantom: ELI
- DASY52 52.8.8(1258); SEMCAD X 14.6.10(7373)

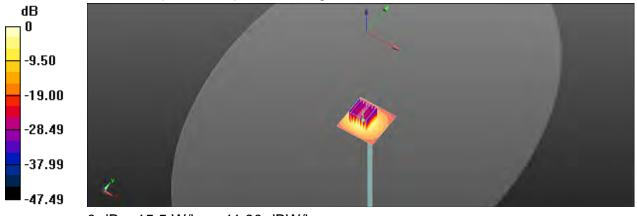
Pin=100mW/Area Scan (51x51x1): Interpolated grid: dx=10 mm, dy=10 mm Maximum value of SAR (interpolated) = 15.4 W/kg

#### Pin=100mW/Zoom Scan (7x7x12)/Cube 0: Measurement grid: dx=4mm, dy=4mm, dz=2mm

Reference Value = 54.52 V/m; Power Drift = 0.16 dB Peak SAR (extrapolated) = 31.2 W/kg

#### SAR(1 g) = 7.24 W/kg; SAR(10 g) = 2.02 W/kg

Maximum value of SAR (measured) = 15.5 W/kg



0 dB = 15.5 W/kg = 11.90 dBW/kg

Unless otherwise stated the results shown in this test report refer only to the sample(s) tested and such sample(s) are retained for 90 days only.

除非另有說明,此報告結果僅對測試之樣品負責,同時此樣品僅保留90天。本報告未經本公司書面許可,不可部份複製。 This document is issued by the Company subject to its General Conditions of Service printed overleaf, available on request or accessible at <u>www.sgs.com/terms\_and\_conditions.htm</u> and for electronic format documents, subject to Terms and Conditions for Electronic Documents at www.sqs.com/terms e-document.htm. Attention is drawn to the limitation of liability, indemnification and jurisdiction issues defined therein. Any holder of this document is advised that information contained hereon reflects the Company's findings at the time of its intervention only and within the limits of Client's instructions, if any. The Company's sole responsibility is to its Client and this document does not exonerate parties to a transaction from exercising all their rights and obligations under the transaction documents. This document cannot be reproduced except in full, without prior written approval of the Company. Any unauthorized alteration, forgery or falsification of the content or appearance of this document is unlawful and offenders may be prosecuted to the fullest extent of the law.

No.134,Wu Kung Road, New Taipei Industrial Park, Wuku District, New Taipei City, Taiwan 24803/新北市五股區新北產業園區五工路 134號 SGS Taiwan Ltd.

t (886-2) 2299-3279 台灣檢驗科技股份有限公司

f (886-2) 2298-0488

Member of SGS Group

www.tw.sas.com



Report No. : EN/2019/40003 Page: 105 of 110

#### Dipole 5300 MHz\_SN 1040\_Body

Date: 2019/4/3

Communication System: CW; Frequency: 5300 MHz; Duty Cycle: 1:1 Medium parameters used: f = 5300 MHz;  $\sigma$  = 5.343 S/m;  $\epsilon_r$  = 48.891;  $\rho$  = 1000 kg/m<sup>3</sup> Phantom section: Flat Section Ambient temperature: 22.3°C; Liquid temperature: 22.6°C

**DASY5** Configuration:

- Probe: EX3DV4 SN3770; ConvF(4.65, 4.65, 4.65); Calibrated: 2018/4/25;
- Sensor-Surface: 2mm (Mechanical Surface Detection)
- Electronics: DAE4 Sn856; Calibrated: 2018/4/21
- Phantom: ELI
- DASY52 52.8.8(1258); SEMCAD X 14.6.10(7373)


Pin=100mW/Area Scan (51x51x1): Interpolated grid: dx=10 mm, dy=10 mm Maximum value of SAR (interpolated) = 15.4 W/kg

#### Pin=100mW/Zoom Scan (7x7x12)/Cube 0: Measurement grid: dx=4mm, dy=4mm, dz=2mm

Reference Value = 54.74 V/m; Power Drift = 0.15 dB Peak SAR (extrapolated) = 31.5 W/kg

#### SAR(1 g) = 7.47 W/kg; SAR(10 g) = 2.09 W/kg

Maximum value of SAR (measured) = 15.4 W/kg



0 dB = 15.4 W/kg = 11.88 dBW/kg

除非另有說明,此報告結果僅對測試之樣品負責,同時此樣品僅保留90天。本報告未經本公司書面許可,不可部份複製。 This document is issued by the Company subject to its General Conditions of Service printed overleaf, available on request or accessible at <u>www.sgs.com/terms\_and\_conditions.htm</u> and for electronic format documents, subject to Terms and Conditions for Electronic Documents at www.sqs.com/terms e-document.htm. Attention is drawn to the limitation of liability, indemnification and jurisdiction issues defined therein. Any holder of this document is advised that information contained hereon reflects the Company's findings at the time of its intervention only and within the limits of Client's instructions, if any. The Company's sole responsibility is to its Client and this document does not exonerate parties to a transaction from exercising all their rights and obligations under the transaction documents. This document be reproduced except in full, without prior written approval of the Company. Any unauthorized alteration, forgery or falsification of the content or appearance of this document is unlawful and offenders may be prosecuted to the fullest extent of the law.

No.134,Wu Kung Road, New Taipei Industrial Park, Wuku District, New Taipei City, Taiwan 24803/新北市五股區新北產業園區五工路 134號 SGS Taiwan Ltd.

Unless otherwise stated the results shown in this test report refer only to the sample(s) tested and such sample(s) are retained for 90 days only.



Report No. : EN/2019/40003 Page: 106 of 110

#### Dipole 5600 MHz\_SN 1040\_Body

Date: 2019/4/6

Communication System: CW; Frequency: 5600 MHz; Duty Cycle: 1:1 Medium parameters used: f = 5600 MHz;  $\sigma$  = 5.817 S/m;  $\epsilon_r$  = 47.985;  $\rho$  = 1000 kg/m<sup>3</sup> Phantom section: Flat Section Ambient temperature: 22.1°C; Liquid temperature: 22.3°C

**DASY5** Configuration:

- Probe: EX3DV4 SN3770; ConvF(4.06, 4.06, 4.06); Calibrated: 2018/4/25;
- Sensor-Surface: 2mm (Mechanical Surface Detection)
- Electronics: DAE4 Sn856; Calibrated: 2018/4/21
- Phantom: ELI
- DASY52 52.8.8(1258); SEMCAD X 14.6.10(7373)


Pin=100mW/Area Scan (51x51x1): Interpolated grid: dx=10 mm, dy=10 mm Maximum value of SAR (interpolated) = 16.8 W/kg

#### Pin=100mW/Zoom Scan (7x7x12)/Cube 0: Measurement grid: dx=4mm, dy=4mm, dz=2mm

Reference Value = 53.48 V/m; Power Drift = 0.16 dB Peak SAR (extrapolated) = 37.0 W/kg

#### SAR(1 g) = 7.92 W/kg; SAR(10 g) = 2.21 W/kg

Maximum value of SAR (measured) = 16.7 W/kg



0 dB = 16.7 W/kg = 12.23 dBW/kg

Unless otherwise stated the results shown in this test report refer only to the sample(s) tested and such sample(s) are retained for 90 days only.

除非另有說明,此報告結果僅對測試之樣品負責,同時此樣品僅保留90天。本報告未經本公司書面許可,不可部份複製。 This document is issued by the Company subject to its General Conditions of Service printed overleaf, available on request or accessible at <u>www.sgs.com/terms\_and\_conditions.htm</u> and for electronic format documents, subject to Terms and Conditions for Electronic Documents at www.sqs.com/terms e-document.htm. Attention is drawn to the limitation of liability, indemnification and jurisdiction issues defined therein. Any holder of this document is advised that information contained hereon reflects the Company's findings at the time of its intervention only and within the limits of Client's instructions, if any. The Company's sole responsibility is to its Client and this document does not exonerate parties to a transaction from exercising all their rights and obligations under the transaction documents. This document cannot be reproduced except in full, without prior written approval of the Company. Any unauthorized alteration, forgery or falsification of the content or appearance of this document is unlawful and offenders may be prosecuted to the fullest extent of the law.

No.134,Wu Kung Road, New Taipei Industrial Park, Wuku District, New Taipei City, Taiwan 24803/新北市五股區新北產業園區五工路 134號 SGS Taiwan Ltd.

t (886-2) 2299-3279 台灣檢驗科技股份有限公司

www.tw.sas.com



Date: 2019/4/7

## Dipole 5800 MHz SN:1040

Communication System: CW; Frequency: 5800 MHz; Duty Cycle: 1:1 Medium parameters used: f = 5800 MHz;  $\sigma$  = 6.148 S/m;  $\epsilon_r$  = 47.323;  $\rho$  = 1000 kg/m<sup>3</sup> Phantom section: Flat Section Ambient temperature: 21.9°C; Liquid temperature: 22.2°C

**DASY5** Configuration:

- Probe: EX3DV4 SN3770; ConvF(4.38, 4.38, 4.38); Calibrated: 2018/4/25;
- Sensor-Surface: 2mm (Mechanical Surface Detection)
- Electronics: DAE4 Sn856; Calibrated: 2018/4/21
- Phantom: ELI •
- DASY52 52.8.8(1258); SEMCAD X 14.6.10(7373)

**Pin=100mW/Area Scan (51x51x1):** Interpolated grid: dx=10 mm, dy=10 mm Maximum value of SAR (interpolated) = 17.0 W/kg

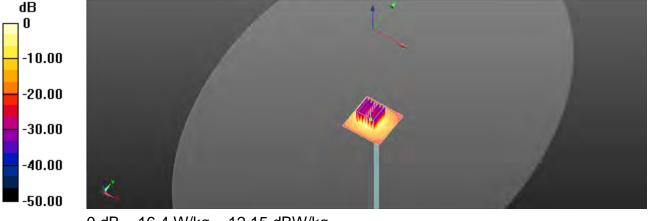
# Pin=100mW/Zoom Scan (7x7x12)/Cube 0: Measurement grid: dx=4mm, dy=4mm,

dz=2mm

Reference Value = 55.39 V/m: Power Drift = 0.13 dB Peak SAR (extrapolated) = 35.4 W/kg

SAR(1 g) = 7.56 W/kg; SAR(10 g) = 2.08 W/kg

Maximum value of SAR (measured) = 16.4 W/kg



0 dB = 16.4 W/kg = 12.15 dBW/kg

No.134,Wu Kung Road, New Taipei Industrial Park, Wuku District, New Taipei City, Taiwan 24803/新北市五股區新北產業園區五工路 134號 SGS Taiwan Ltd.

```
www.tw.sas.com
```

Unless otherwise stated the results shown in this test report refer only to the sample(s) tested and such sample(s) are retained for 90 days only.

除非另有說明,此報告結果僅對測試之樣品負責,同時此樣品僅保留90天。本報告未經本公司書面許可,不可部份複製。 This document is issued by the Company subject to its General Conditions of Service printed overleaf, available on request or accessible at <u>www.sgs.com/terms\_and\_conditions.htm</u> and for electronic format documents, subject to Terms and Conditions for Electronic Documents at www.sqs.com/terms e-document.htm. Attention is drawn to the limitation of liability, indemnification and jurisdiction issues defined therein. Any holder of this document is advised that information contained hereon reflects the Company's findings at the time of its intervention only and within the limits of Client's instructions, if any. The Company's sole responsibility is to its Client and this document does not exonerate parties to a transaction from exercising all their rights and obligations under the transaction documents. This document cannot be reproduced except in full, without prior written approval of the Company. Any unauthorized alteration, forgery or falsification of the content or appearance of this document is unlawful and offenders may be prosecuted to the fullest extent of the law.



# 7. Uncertainty Budget

А	с	D	е		f	g	h=c * f / e	i=c * g / e	k
Source of Uncertainty	Tolerance/ Uncertainty	Probability Distributio	Div	Div Value	ci (1g)	ci (10g)	Standard uncertainty	Standard uncertainty	vi, or Veff
Measurement system									
Probe calibration	6.55%	N	1	1	1	1	6.55%	6.55%	8
lsotropy , Axial	3.50%	R	√3	1.732	1	1	2.02%	2.02%	œ
lsotropy, Hemispherical	9.60%	R	√3	1.732	1	1	5.54%	5.54%	œ
Modulation Response	2.40%	R	√3	1.732	1	1	1.40%	1.40%	8
Boundary Effect	1.00%	R	√3	1.732	1	1	0.58%	0.58%	8
Linearity	4.70%	R	√3	1.732	1	1	2.71%	2.71%	8
Detection Limits	1.00%	R	√3	1.732	1	1	0.58%	0.58%	8
Readout Electronics	0.30%	Ν	1	1	1	1	0.30%	0.30%	8
Response time	0.80%	R	√3	1.732	1	1	0.46%	0.46%	8
Integration Time	2.60%	R	√3	1.732	1	1	1.50%	1.50%	8
Measurement drift (class A evaluation)	1.75%	R	√3	1.732	1	1	1.01%	1.01%	8
RF ambient condition - noise	3.00%	R	√3	1.732	1	1	1.73%	1.73%	8
RF ambient conditions - reflections	3.00%	R	√3	1.732	1	1	1.73%	1.73%	8
Probe positioner Mechanical restrictions	0.40%	R	√3	1.732	1	1	0.23%	0.23%	œ
Probe Positioning with respect to phantom shell	2.90%	R	√3	1.732	1	1	1.67%	1.67%	œ
Post-processing	1.00%	R	√3	1.732	1	1	0.58%	0.58%	œ
Max SAR Eval	1.00%	R	√3	1.732	1	1	0.58%	0.58%	×
Test Sample related									
Test sample positioning	2.90%	N	1	1	1	1	2.90%	2.90%	M-1
Device Holder Uncertainty	3.60%	N	1	1	1	1	3.60%	3.60%	M-1
Drift of output power	5.00%	R	√3	1.732	1	1	2.89%	2.89%	œ
Phantom and Setup									
Phantom Uncertainty	4.00%	R	√3	1.732	1	1	2.31%	2.31%	œ
Liquid permittivity (mea.)	1.82%	N	1	1	0.64	0.43	1.16%	0.78%	М
Liquid Conductivity (mea.)	2.70%	N	1	1	0.6	0.49	1.62%	1.32%	М
Combined standard uncertainty		RSS					11.88%	11.81%	
Expant uncertainty (95% confidence interval), K=2							23.77%	23.61%	

Measurement Uncertainty evaluation template for DUT SAR test (3-6G)

Unless otherwise stated the results shown in this test report refer only to the sample(s) tested and such sample(s) are retained for 90 days only.

除非另有說明,此報告結果僅對測試之樣品負責,同時此樣品僅保留90天。本報告未經本公司書面許可,不可部份複製。 This document is issued by the Company subject to its General Conditions of Service printed overleaf, available on request or accessible at <u>www.sgs.com/terms\_and\_conditions.htm</u> and for electronic format documents, subject to Terms and Conditions for Electronic Documents at <u>www.sgs.com/terms\_and\_conditions.htm</u> and for electronic format therein. Any holder of this document is advised that information contained hereon reflects the Company's findings at the time of its intervention only and within the limits of Client's instructions, if any. The Company's sole responsibility is to its Client and this document does not exonerate parties to a transaction from exercising all their rights and obligations under the transaction documents. This document cannot be reproduced except in full, without prior written approval of the Company. Any unauthorized alteration, forgery or falsification of the content or appearance of this document is unlawful and offenders may be prosecuted to the fullest extent of the law.

No.134,Wu Kung Road, New Taipei Industrial Park, Wuku District, New Taipei City, Taiwan 24803/新北市五股區新北產業園區五工路 134號 SGS Taiwan Ltd.



А	с	D	е		f	g	h=c * f / e	i=c * g / e	k
Source of Uncertainty	Tolerance/ Uncertainty	Probability Distributio	Div	Div Value	ci (1g)	ci (10g)	Standard uncertainty	Standard uncertainty	vi, or Veff
Measurement system									
Probe calibration	6.00%	N	1	1	1	1	6.00%	6.00%	8
lsotropy , Axial	3.50%	R	√3	1.732	1	1	2.02%	2.02%	~
lsotropy, Hemispherical	9.60%	R	√3	1.732	1	1	5.54%	5.54%	8
Modulation Response	2.40%	R	√3	1.732	1	1	1.40%	1.40%	8
Boundary Effect	1.00%	R	√3	1.732	1	1	0.58%	0.58%	8
Linearity	4.70%	R	√3	1.732	1	1	2.71%	2.71%	8
Detection Limits	1.00%	R	√3	1.732	1	1	0.58%	0.58%	$\infty$
Readout Electronics	0.30%	N	1	1	1	1	0.30%	0.30%	~~~~~~~~~~~~~~~~~~~~~~~~~~~~~~~~~~~~~~~
Response time	0.80%	R	√3	1.732	1	1	0.46%	0.46%	~
Integration Time	2.60%	R	√3	1.732	1	1	1.50%	1.50%	8
Measurement drift (class A evaluation)	1.75%	R	√3	1.732	1	1	1.01%	1.01%	8
RF ambient condition - noise	3.00%	R	√3	1.732	1	1	1.73%	1.73%	8
RF ambient conditions - reflections	3.00%	R	√3	1.732	1	1	1.73%	1.73%	8
Probe positioner Mechanical restrictions	0.40%	R	√3	1.732	1	1	0.23%	0.23%	~~~~~~~~~~~~~~~~~~~~~~~~~~~~~~~~~~~~~~~
Probe Positioning with respect to phantom shell	2.90%	R	√3	1.732	1	1	1.67%	1.67%	8
Post-processing	1.00%	R	√3	1.732	1	1	0.58%	0.58%	8
Max SAR Eval	1.00%	R	√3	1.732	1	1	0.58%	0.58%	8
Test Sample related									
Test sample positioning	2.90%	N	1	1	1	1	2.90%	2.90%	M-1
Device Holder Uncertainty	3.60%	N	1	1	1	1	3.60%	3.60%	M-1
Drift of output power	5.00%	R	√3	1.732	1	1	2.89%	2.89%	8
Phantom and Setup									
Phantom Uncertainty	4.00%	R	√3	1.732	1	1	2.31%	2.31%	~~~~~~~~~~~~~~~~~~~~~~~~~~~~~~~~~~~~~~~
Liquid permittivity (mea.)	2.46%	N	1	1	0.64	0.43	1.57%	1.06%	М
Liquid Conductivity (mea.)	1.03%	N	1	1	0.6	0.49	0.62%	0.50%	М
Combined standard uncertainty		RSS					11.54%	11.47%	
Expant uncertainty (95% confidence interval), K=2							23.08%	22.94%	

Measurement Uncertainty evaluation template for DUT SAR test (0.3-3G)

Unless otherwise stated the results shown in this test report refer only to the sample(s) tested and such sample(s) are retained for 90 days only.

t (886-2) 2299-3279

除非另有說明,此報告結果僅對測試之樣品負責,同時此樣品僅保留90天。本報告未經本公司書面許可,不可部份複製。 This document is issued by the Company subject to its General Conditions of Service printed overleaf, available on request or accessible at <u>www.sgs.com/terms\_and\_conditions.htm</u> and for electronic format documents, subject to Terms and Conditions for Electronic Documents at <u>www.sgs.com/terms\_ad\_conditions.htm</u> and for electronic format therein. Any holder of this document is advised that information contained hereon reflects the Company's findings at the time of its intervention only and within the limits of Client's instructions, if any. The Company's sole responsibility is to its Client and this document does not exonerate parties to a transaction from exercising all their rights and obligations under the transaction documents. This document cannot be reproduced except in full, without prior written approval of the Company. Any unauthorized alteration, forgery or falsification of the content or appearance of this document is unlawful and offenders may be prosecuted to the fullest extent of the law.

No.134,Wu Kung Road, New Taipei Industrial Park, Wuku District, New Taipei City, Taiwan 24803/新北市五股區新北產業園區五工路 134號 SGS Taiwan Ltd.



Report No. : EN/2019/40003 Page: 110 of 110

# **Appendixes**

Refer to separated files for the following appendixes.

EN201940003 SAR\_Appendix A Photographs

EN201940003 SAR\_Appendix B DAE & Probe Cal. Certificate

EN201940003 SAR\_Appendix C Phantom Description & Dipole Cal. Certificate

- End of report -

Unless otherwise stated the results shown in this test report refer only to the sample(s) tested and such sample(s) are retained for 90 days only.

除非另有說明,此報告結果僅對測試之樣品負責,同時此樣品僅保留<sup>90</sup>天。本報告未經本公司書面許可,不可部份複製。 This document is issued by the Company subject to its General Conditions of Service printed overleaf, available on request or accessible at <u>www.sgs.com/terms\_and\_conditions.htm</u> and for electronic format documents, subject to Terms and Conditions for Electronic Documents at www.sqs.com/terms e-document.htm. Attention is drawn to the limitation of liability, indemnification and jurisdiction issues defined therein. Any holder of this document is advised that information contained hereon reflects the Company's findings at the time of its intervention only and within the limits of Client's instructions, if any. The Company's sole responsibility is to its Client and this document does not exonerate parties to a transaction from exercising all their rights and obligations under the transaction documents. This document cannot be reproduced except in full, without prior written approval of the Company. Any unauthorized alteration, forgery or falsification of the content or appearance of this document is unlawful and offenders may be prosecuted to the fullest extent of the law.

SGS Taiwan Ltd. 1 No.134, Wu Kung Road, New Taipei Industrial Park, Wuku District, New Taipei City, Taiwan 24803/新北市五股區新北產業園區五工路 134號

台灣檢驗科技股份有限公司 t (886-2) 2299-3279