


Appendix IV EUT Internal Photographs

Photo 5 Internal of EUT



Photo 6 Internal of EUT



TB-RF-074-1.0



Photo 7 Appearance of PCB





Photo 8 Appearance of PCB








Photo 9 Appearance of PCB

Photo 10 Appearance of PCB





Photo 11 Appearance of PCB




Photo 12 Battery Appearance

