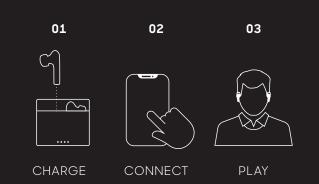
91mm 折后封面

71mm

CONGRATULATIONS ON YOUR **PURCHASE OF THE TRUE** WIRELESS EARBUDS.

Please read all instructions and warnings prior to use. Keep this sheet as it contains important information for future reference.

QUICK START GUIDE



01 CHARGE

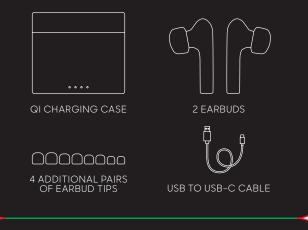
- Fully charge the product before the first use.
- 1. Place the earbuds into the case.
- 2. For wired charging connect the charging cable to the earbud case then connect the USB connector to a power
- For wireless charging place the back of the case on a Qi charging base.
- 3. Blue lights on the case indicate when the case is charging. All 4 LEDs will light up when the case is fully charged.
- LED on earbuds will turn on while charging and turn off when fully charged.

02 CONNECT

Your device must have BLUETOOTH® capability. Consult your device manufacturer or user manual if you are unsure if your device has this feature.

- 1. Turn off any devices that may have been previously paired to the earbuds.
- 2. Remove the earbuds from their case and place the earbuds in your ear.
- 3. Place your device within 3 feet of earbuds
- UFTOOTH®

WHAT YOU GET



FIND THE RIGHT FIT



Start with the largest size ear tips first and work your way down.

There is an improper seal if:

- Earbuds do not stay in during light activity.
- There is no reduction in outside noise.
- You experience "distant" sounds.

KEEP THIS INSTRUCTION MANUAL AS IT CONTAINS **IMPORTANT INFORMATION** FOR FUTURE REFERENCE.

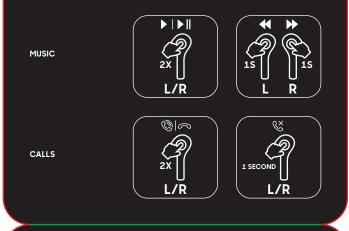
Due to continuous product improvements, the pictures on this manual may differ slightly from the actual product.

SAFETY WARNINGS PLEASE READ BEFORE USE

Not a children's item. Keep out of the reach of children.

- Listening to loud music for extended periods of time may damage your hearing.
- · Do not use earbuds while driving.
- Always pay attention to your surrounding while using this product
- BLUETOOTH® devices. Refer to your device's manual on how to enable and operate BLUETOOTH®.
- 5. Select SI TWS from the list of BLUETOOTH® available devices.
- 6. You can now stream music wirelessly from your device to your earbuds.
- Note: Your earbuds will automatically pair with your device when the earbuds are removed from their case.

03 PLAY (TOUCH CONTROLS)



(TOUCH CONTROLS CONT.)



VOICE ASSISTANT



ADVANCED TROUBLESHOOTING

TO ENTER PAIRING MODE AND SEARCH FOR A SI TWS DEVICE Tap three times on one earbud.

TO CLEAR PAIRED DEVICE While earbuds are charging, long tap one earbud for 7 second

TO CONNECT TWO EARBUDS Clear paired devices then double tap on each earbud.

TO CONNECT 1 EARBUD Take one earbud out of the case and connect to your device.

TO SWITCH MICROPHONE BETWEEN EARBUD AND PHONE:

Tap one <u>earbud for 1s.</u> TO SWITCH BETWEEN 2 CALLS

TO HANG UP CURRENT CALL WHEN IN 2 CALLS Single tap on one earbud.

TO RESET Forget earbuds in your device's Bluetooth setting then reset your device. Place earbuds in their case and turn your device back

 Only use the included power cable for operation. Do not attempt to use this product for other purposes. Do not expose to extreme temperatures or moisture. Thoroughly inspect products before every use. If the product appears worn, frayed/splintered, cracked, or broken in any manner, discontinue use and discard immediately.

RECHARGEABLE BATTERY WARNING

- This product contains batteries that are non-replaceable There is a risk of fire and personal injury if battery is punctured, damaged, or misused.
- Do not dismantle, crush, incinerate or short-circuit battery. Never expose battery to extreme temperatures or moisture.
- Keep away from flammable materials and direct sunlight.
- Only charge using the provided charger, cable, and/or adapters. Rechargeable battery is only to be charged by an adult.
- Adult supervision is required while charging the battery
- Allow battery to cool to room temperature before charging. Charge on a non-flammable surface and keep away from flammable products. Discontinue charging if battery becomes hot, swells, smokes, or gives off a strong odor.
- Battery chargers used with the product are to be regularly examined for damage to the cord, plug, enclosure, and other parts. In the event of such damage, chargers must not be used until the damage has been
- repaired. Recycle or dispose of battery according to federal, state, and local laws.
- Keep these instructions for future reference.

FCC + LEGAL STATEMENTS

- This device complies with part 15 & part 18 of the FCC Rule. Operation is subject to the following two conditions: (1) This device may not cause harmful interference, and (2) this device must accept any interference received, including interference that may cause undesired operation.
- NOTE: This equipment has been tested and found to comply with the limits for a Class B digital device, pursuant to part 15 & part 18 of the FCC Rules. These limits are designed to provide reasonable protection against harmful interference in a residential installation. This equipment generates, uses and can radiate radio frequency energy and, if not installed and used in accordance with the instructions, may cause harmful interference to radio communications. However, there is no guarantee that interference will not occur in a particular installation. If this equipment does cause harmful interference to radio or television reception, which can be determined by turning the equipment off and on, the user is encouraged to try to correct the interference to the following measures:

- Increase the separation between the equipment and receiver.
 Connect the equipment into an outlet on a circuit different from that to which the receiver is connected.
- FCC ID: 2AEVM1012482E
- WARNING: Any Changes or modifications not expressly approved by the party responsible for compliance could void the user's authority to operate the equipment.

SPECIFICATIONS + LEGAL LINE



SHARPER IMAGE® NAME AND LOGO (INCLUDING THE 77 LOGO) ARE TRADEMARKS OR REGISTERED TRADEMARKS. DISTRIBUTED BY AND © 2020 MERCHSOURCE, LLC. IRVINE, CA 92618. ALL RIGHTS RESERVED.

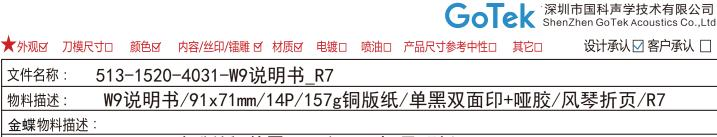
Bluetooth 5.0

•Range: Approximately 30ft.

·Battery: 45mAh per earbud, 500mAh case.

·IPX4 Sweat resistant.

·Call/Playback time: Approximately 4 hours. Model: SI TWS



14P/157g铜版纸/单黑双面印+哑胶/风琴折页 生田北

上艺要求 14F/157g钾版纸/半黑从面印于哑放/八令加以									
版本记录	2020-04-20		R3:改UI和加FCC	; ID、 MODEL	202	0-04-29	R6:改内容		
	2020-04-22		R4:改成黑底白色字和改材质 202		2020)-05-07 R7:FCC 内容加 "& part 18"、FCC ID号后面加 "E"			
	2020-04-27		R5:改内容						
供应商名称:		文件抄送: IQC [X2] 文控[X1]		文控[X1] 供应商 [〉	』[X1] 供应商 [X1] 🛛 环保要		要求 :应RoHS 应Reach		
设计 :		确认:		审核:		品质审核:		批准:	
				1				1	

模板版本:R1.0/2019