

5 Photo Report




Photo 1: EUT (front side)






Photo 2: EUT (rear side)






Photo 3: Setup for radiated tests (EUT operated in a cradle and with external antenna)






Photo 4: Setup for conducted tests (EUT operated in a cradle, with temporary antenna adapter to SMA)






Photo 5: Cradle (front side)





Photo 6: Cradle (rear side)