EXHIBIT 9

Internal Photographs

(Pursuant to FCC Part 2.1033(b)(7) and 2.1033(c)(12))

| The following photographs are attached. | | | <u>Exhibit</u> |
|---|----|--|----------------|
| | 1. | RF board with shields (Top) | 9A |
| | 2. | RF board without shields (Top) | 9B |
| | 3. | RF board with shields (Bottom) | 9C |
| | 4. | RF board without shields (Bottom) | 9D |
| | 5. | RF board with chassis and housing (Top) | 9E |
| | 6. | RF board with chassis and housing (Bottom) | 9F |
| | 7. | Control head board (Bottom) | 9G |
| | 8. | Control head board (Top) | 9H |
| | 9. | Exploded View of radio | 91 |

FCC ID: AZ492FT7127




Exhibit 9A

RF board with shields (Top)


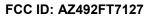


Exhibit 9A

RF board without shields (Top)

FCC ID: AZ492FT7127






Exhibit 9B

RF board with shields (Bottom)


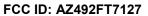


Exhibit 9C

RF board without shields (Bottom)






Exhibit 9E

RF board with chassis and housing (Top)




Exhibit 9F

RF board with chassis and housing (Bottom)




Exhibit 9G

Control head board (Bottom)


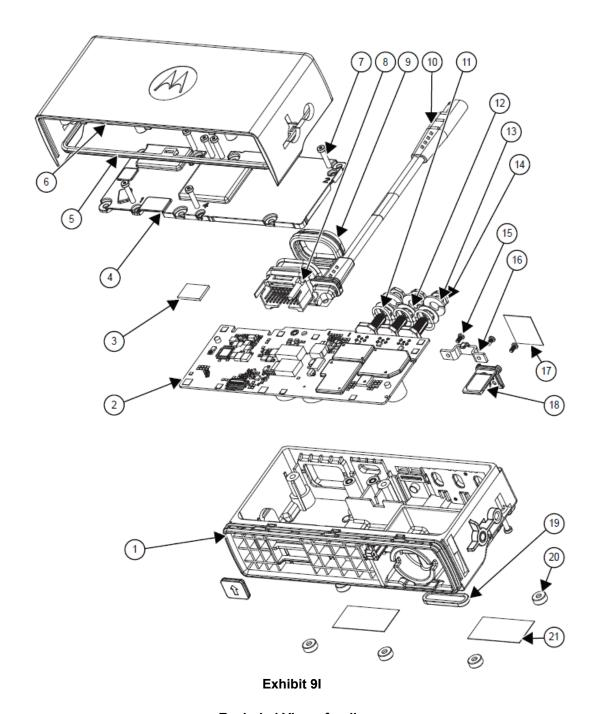


Exhibit 9H

Control head board (Top)



Exploded View of radio