APPENDIX F: DUT ANTENNA DIAGRAM & SAR TEST SETUP PHOTOGRAPHS

FCC ID ZNFQ720PS	PCTEST	SAR EVALUATION REPORT	(LG	Approved by: Quality Manager
Test Dates:	DUT Type:			APPENDIX F:
03/18/19 - 04/11/19	Portable Handset			Page 1 of 12

Note: Exact antenna dimensions and separation distances are shown in the Technical Descriptions in the FCC Filing.

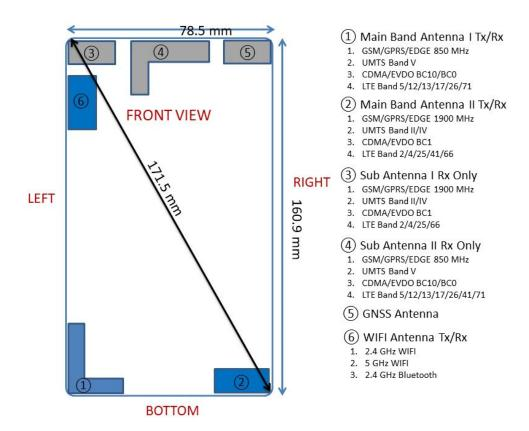




Figure F-1
DUT Antenna Locations

FCC ID ZNFQ720PS	PCTEST	SAR EVALUATION REPORT	(LG	Approved by: Quality Manager
Test Dates:	DUT Type:			APPENDIX F:
03/18/19 - 04/11/19	Portable Handset			Page 2 of 12




SAR Test Setup Photo 1 – Right Cheek




SAR Test Setup Photo 2 - Right Tilt

FCC ID ZNFQ720PS	PCTEST*	SAR EVALUATION REPORT	(LG	Approved by: Quality Manager
Test Dates:	DUT Type:			APPENDIX F:
03/18/19 - 04/11/19	Portable Handset			Page 3 of 12




SAR Test Setup Photo 3 - Left Cheek



SAR Test Setup Photo 4 – Left Tilt

FCC ID ZNFQ720PS	CAPCTEST	SAR EVALUATION REPORT	(LG	Approved by: Quality Manager
Test Dates:	DUT Type:			APPENDIX F:
03/18/19 - 04/11/19	Portable Handset			Page 4 of 12




SAR Test Setup Photo 5 - Back Side at 1.0 cm




SAR Test Setup Photo 6 - Back Side at 0.1 cm

FCC ID ZNFQ720PS	PCTEST*	SAR EVALUATION REPORT	(LG	Approved by: Quality Manager
Test Dates:	DUT Type:			APPENDIX F:
03/18/19 - 04/11/19	Portable Handset			Page 5 of 12



SAR Test Setup Photo 7 - Back Side at 0.0 cm



SAR Test Setup Photo 8 - Front Side at 1.0 cm

FCC ID ZNFQ720PS	PCTEST*	SAR EVALUATION REPORT	(LG	Approved by: Quality Manager
Test Dates:	DUT Type:			APPENDIX F:
03/18/19 - 04/11/19	Portable Handset			Page 6 of 12



SAR Test Setup Photo 9 – Front Side at 0.1 cm




SAR Test Setup Photo 10 - Front Side at 0.0 cm

FCC ID ZNFQ720PS	CAPCTEST	SAR EVALUATION REPORT	(LG	Approved by: Quality Manager
Test Dates:	DUT Type:			APPENDIX F:
03/18/19 - 04/11/19	Portable Handset			Page 7 of 12




SAR Test Setup Photo 11 - Top Edge at 1.0 cm




SAR Test Setup Photo 12 - Top Edge at 0.0 cm

FCC ID ZNFQ720PS	PETEST SUBMITTEE INC.	SAR EVALUATION REPORT	(LG	Approved by: Quality Manager
Test Dates:	DUT Type:			APPENDIX F:
03/18/19 - 04/11/19	Portable Handset			Page 8 of 12




SAR Test Setup Photo 13 – Bottom Edge at 1.0 cm




SAR Test Setup Photo 14 – Bottom Edge at 0.3 cm

FCC ID ZNFQ720PS	CAPCTEST*	SAR EVALUATION REPORT	(LG	Approved by: Quality Manager
Test Dates:	DUT Type:			APPENDIX F:
03/18/19 - 04/11/19	Portable Handset			Page 9 of 12




SAR Test Setup Photo 15 - Bottom Edge at 0.0 cm




SAR Test Setup Photo 16 - Right Edge at 1.0 cm

FCC ID ZNFQ720PS	PCTEST*	SAR EVALUATION REPORT	(LG	Approved by: Quality Manager
Test Dates:	DUT Type:			APPENDIX F:
03/18/19 - 04/11/19	Portable Handset			Page 10 of 12




SAR Test Setup Photo 17 - Right Edge at 0.0 cm



SAR Test Setup Photo 18 - Left Edge at 1.0 cm

FCC ID ZNFQ720PS	CAPCTEST INCIDENTAL INC	SAR EVALUATION REPORT	(LG	Approved by: Quality Manager
Test Dates:	DUT Type:			APPENDIX F:
03/18/19 - 04/11/19	Portable Handset			Page 11 of 12



SAR Test Setup Photo 19 - Left Edge at 0.0 cm



SAR Test Setup Photo 20 – Horizontal and Vertical Reference Lines

FCC ID ZNFQ720PS	PCTEST:	SAR EVALUATION REPORT	(LG	Approved by: Quality Manager
Test Dates:	DUT Type:			APPENDIX F:
03/18/19 - 04/11/19	Portable Handset			Page 12 of 12