

Project
TCU-FITAX-3.5
FCC Certification

		DATE	22/05/20
REFERENCE			
LEVEL	V01.00	SHEET	1/9
Link to TO	P INDEX	BY	MVT

TCU-FITAX-3.5 DSRC OBU External Photos Version 01.00



Version:	V01.00				
Author:	MVT				
Date:	21/05/20				



Project
TCU-FITAX-3.5
FCC Certification

		DATE	22/05/20
REFERENCE			
LEVEL	V01.00	SHEET	2/9
Link to TO	PINDEX	BY	MVT

Revision History:

Date	Version	Description
21/05/2020	V01.00	First Version

Version:	V01.00				
Author:	MVT				
Date:	21/05/20				



Project
TCU-FITAX-3.5
FCC Certification

		DATE	22/05/20
REFERENCE			
LEVEL	V01.00	SHEET	3/9
Link to TO	P INDEX	BY	MVT

LIST OF CONTENTS

1.	INTRODUCTION	5
2.	DSRC OBU EXTERNAL PHOTOS	5
2	1 DSRC OBU – Top View	5
	2 DSRC OBU – BOTTOM VIEW	
	3 DSRC OBU – Front View	
	4 DSRC OBU – REAR VIEW	
2	5 DSRC OBU – RIGHT VIEW	8
2	6 DSRC OBU – LEFT VIEW	9

Version:	V01.00				
Author:	MVT				
Date:	21/05/20				



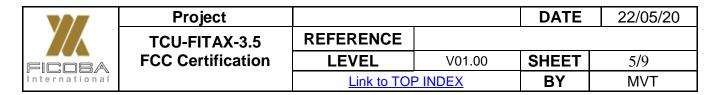
		DATE	22/05/20
REFERENCE			
LEVEL	V01.00	SHEET	4/9
Link to TOF	PINDEX	BY	MVT

Acronyms

OBU	On Board Unit
DSRC	Dedicated Short Range Communications
V2X	Vehicle-To-Everything



Version:	V01.00				
Author:	MVT				
Date:	21/05/20				



1.Introduction

The purpose of this document is to show both external photos of the OBU to support FCC Certification.

The acronym DSRC stands for "Dedicated Short Range Communications" which is the technology that allows V2X communications based on Standard 802.11p.

The following data is related to the DSRC OBU for what concerns FCC Certification.

Model Name: TCU-FITAX-3.5FCC ID: 2AVOU-AAA2020FTX35

In addition, the Main Board contains an LTE Module with P/N being SC20ASA-8GB-STD, the FCC ID of which is: *XMR201706SC20A*

2.DSRC OBU External Photos

2.1. DSRC OBU - Top View



Figure 1. Top View of the DSRC Units (Plastic side)

Version:	V01.00				
Author:	MVT				
Date:	21/05/20				



Project
TCU-FITAX-3.5
FCC Certification

		DATE	22/05/20
REFERENCE			
LEVEL	V01.00	SHEET	6/9
Link to TO	PINDEX	BY	MVT



Figure 2. Top View with dimensions

2.2. DSRC OBU - Bottom View




Figure 3. Bottom View of the DSRC Units (Metal side)

Version:	V01.00				
Author:	MVT				
Date:	21/05/20				



Project	
TCU-FITAX-3.5	
FCC Certification	

		DATE	22/05/20
REFERENCE			
LEVEL	V01.00	SHEET	7/9
Link to TO	PINDEX	BY	MVT




Figure 4. Bottom View with dimensions

2.3. DSRC OBU - Front View



Figure 5. Front View with dimensions

Version:	V01.00				
Author:	MVT				
Date:	21/05/20				



Project	
TCU-FITAX-3.5	RE
FCC Certification	

		DATE	22/05/20
REFERENCE			
LEVEL	V01.00	SHEET	8/9
Link to TOF	P INDEX	BY	MVT

2.4. DSRC OBU - Rear View




Figure 6. Rear View with dimensions

2.5. DSRC OBU - Right View




Figure 7. Right View with dimensions

Version:	V01.00				
Author:	MVT				
Date:	21/05/20				



Project				
TCU-FITAX-3.5				
FCC Certification				

		DATE	22/05/20
REFERENCE			
LEVEL	V01.00	SHEET	9/9
Link to TO	PINDEX	BY	MVT

2.6. DSRC OBU - Left View




Figure 8. Left View with dimensions

Version:	V01.00				
Author:	MVT				
Date:	21/05/20				