Conducted Emission

MODE 1






MODE 2






Radiated Emission


$< 30 \text{ MHz} \sim 1 \text{ GHz} > _ \text{ MODE } 1$







< (1 ~ 6) GHz > _ MODE 1






< (6 ~ 18) GHz > _ MODE 1







< (18 ~ 40) GHz > _ MODE 1







< 30 MHz ~ 1 GHz > _ MODE 2







< (1 ~ 6) GHz > _ MODE 2





< (6 ~ 18) GHz > _ MODE 2





< (18 ~ 40) GHz > _ MODE 2

