## 17. **TEST PHOTOGRAPHS**

See following Attached Pages for setup photographs.

FCC ID: ZNFK400AM	HAC (RF EMISSIONS) TEST REPORT		LG	Approved by: Quality Manager	
Filename:	Test Dates:	DUT Type:		Dogg FC of FO	
1M2003020032-02.ZNF	03/16/2020 - 03/19/2020	Portable Handset		Page 56 of 58	




Figure 17-1 Ear Reference Point HAC Phantom Alignment




Figure 17-2 HAC Phantom Plane Alignment

FCC ID: ZNFK400AM	HAC (RF EMISSIONS) TEST REPORT		① LG	Approved by: Quality Manager
Filename:	Test Dates:	DUT Type:		Dogg F7 of F0
1M2003020032-02.ZNF	03/16/2020 - 03/19/2020	Portable Handset		Page 57 of 58

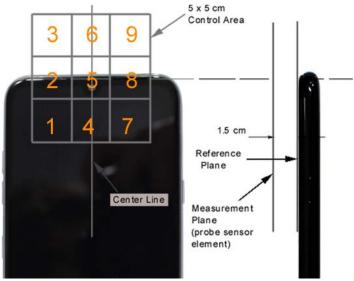


Figure 17-3 5x5 Scan grid above WD (Acoustic Centered Scan Area Pictured)



Figure 17-4 E-Field WD Scan overlay (T-coil Centered Scan Area Pictured)

FCC ID: ZNFK400AM	HAC (RF EMISSIONS) TEST REPORT		LG LG	Approved by: Quality Manager
Filename:	Test Dates:	DUT Type:		Page 58 of 58
1M2003020032-02.ZNF	03/16/2020 - 03/19/2020	Portable Handset		rage 56 of 56