EXHIBIT D - TEST SETUP PHOTOGRAPHS

DC Input 1

Conducted Emission Front View



Conducted Emission Rear View




DC Input 2

Conducted Emission Front View




Conducted Emission Rear View




DC Input 1

Radiated Emission View (Below 1 GHz)



DC Input 2

Radiated Emission View (Below 1 GHz)



Radiated Emission View (Above 1 GHz)

