TEST SETUP PHOTOGRAPHS 16.

FCC ID: ZNFG810EAW	PCTEST*	HAC (T-COIL) TEST REPORT	LG	Approved by: Quality Manager
Filename:	Test Dates:	DUT Type:		Page 77 of 79
1M1903190041-02-R3.ZNF	04/15/2019 - 05/05/2019	Portable Handset		

© 2019 PCTEST Engineering Laboratory, Inc.




Figure 16-1
Test Setup for Wireless Device




Figure 16-2 Test Setup for Wireless Device

FCC ID: ZNFG810EAW	PCTEST*	HAC (T-COIL) TEST REPORT	(LG	Approved by: Quality Manager
Filename:	Test Dates:	DUT Type:		Page 78 of 79
1M1903190041-02-R3.ZNF	04/15/2019 - 05/05/2019	Portable Handset		

© 2019 PCTEST Engineering Laboratory, Inc.




Figure 16-3
T-Coil Scan Overlay Magnetic Field Distributions

Note: Final measurement locations are indicated by a cursor on the contour plots.

FCC ID: ZNFG810EAW	PCTEST*	HAC (T-COIL) TEST REPORT	① LG	Approved by: Quality Manager
Filename:	Test Dates:	DUT Type:		Page 79 of 79
1M1903190041-02-R3.ZNF	04/15/2019 - 05/05/2019	Portable Handset		

© 2019 PCTEST Engineering Laboratory, Inc.

REV 3.3.M 2/1/2019