# **EXHIBIT D - TEST SETUP PHOTOGRAPHS**



**Conducted Emissions - Front View** 

**Conducted Emissions - Side View** 






## Radiated Emissions View (Below 30MHz) - Perpendicularl

Radiated Emissions View (Below 30MHz) - Parallel






#### Radiated Emissions View (Below 30MHz) - Ground-parallel


Radiated Emissions View (Below 1 GHz)




## A Position




#### **B** Position






## **C** Position

**D** Position



# E Position



F Position

