TEST SETUP PHOTOGRAPHS

Conducted Emissions front View-Adapter 1



Conducted Emissions side View-Adapter 1




Conducted Emissions front View-Adapter 2




Conducted Emissions side View-Adapter 2




Radiated Emission 9k-30MHz Parallel View-Adapter 1




Radiated Emission 9k-30MHz Perpendicular View-Adapter 1




Radiated Emission 9k-30MHz Ground-parallel View-Adapter 1




Radiated Emission 30M-1GHz View-Adapter 1




Radiated Emission 9k-30MHz Parallel View-Adapter 2




Radiated Emission 9k-30MHz Perpendicular View-Adapter 2




Radiated Emission 9k-30MHz Ground-parallel View-Adapter 2



Radiated Emission 30M-1GHz View-Adapter 2



Radiated Emission 1-18GHz View



Radiated Emission 18-25GHz View

