H2-BeaconX Pro Datasheet





MOKO TECHNOLOGY LTD.

www.mokosmart.com

1. Description

The H2-BeaconX Pro is a portable tag with **3-axis accelerometer sensor**^①, which can advertise iBeacon, Eddystone and Sensor datas.

It has a portable case shape, waterproof structure, accurate hardware, robust firmware and external push button.

All the parameters of H2-BeaconX Pro can be modified and all the sensor datas can be checked. Please check out our BeaconX Pro app, available for iOS and Android.

⁽¹⁾ 3-axis accelerometer Sensor: STMcroelectronics® LIS3DH

2. Features

Firmware and chipset

- Programmed MOKO standard MkBeaconX firmware;
- Ultra-low power consumption chipset Nordic[®] nRF52 series with 32 bit ARM[®] Cortex-M4 CPU.

Compatibility

- Compatible with Apple iBeacon and Google Eddystone;
- · Compatible with standard Eddystone Configuration GATT Service;
- Compatible with all Bluetooth[®] 5.0 devices.

Replaceable Battery and Battery Level

- High quality replaceable CR2477 coin battery(1100mAh);
- Up to 5 years battery lifetime (at default settings);
- Easy to get the real-time battery level notification.

Configurable SLOTs and parameters

- Up to 6 configurable SLOTs;
- Each SLOT can be set to iBeacon, UID, URL, TLM, Device Info and 3-axis Sensor data;
- Device Name, Password, Connection Mode, Advertising Interval, Tx Power and 3-axis Sensor Parameters all are configurable;
- Special Configuration APP (BeaconX Pro), available for iOS and Android.

Flexible sensor function

- 3-axis accelerometer has dynamically user-selectable full scales of ±2g/±4g/±8g/±16g and the paremeter is configurable ;
- 3-axis accelerometer is capable of measuring accelerations with output data rates from 1 Hz to 100 Hz and the paremeter is configurable;
- User can get the raw data of the 3-axis sensor sampling data from the device in real time;

Trigger function

- Support button trigger and motion trigger;
- Control the device to start advertising all the time, stop advertising, or advertise for a while.

Transmission Power Levels

- 9 adjustable grades;
- Transmission power range: -40dBm to +4dBm.

- The max. Range 150 meters in the open space;
- The range depends on the physical environment.

Security

- Configurable password (1-16 characters);
- With or without password (Lock/Unlock parameters);
- AES-128-ECB. encrypt.

LED reminder

- Press and hold the button for 3s, the red LED flashes for 3s, indicating that the device is turned on, and the red LED stays on for 3s, indicating that the device is turned off.
- LED flashes every 10 seconds if the battery capcity is under 5%;
- LED lights up indicate successful button trigger;
- LED flashes when the device is connected;
- LED falshes when the device is upgraded.

Connection Mode

- Advertising mode, non-connectable;
- Configuration mode, connectable.

Custom made mounting

- Keychain / neck chain;
- 3M sticker;
- Logo and color customizable;
- Provided with your own configuration.

OTA and DFU

- Supported upgrade via Over-The-Air;
- Nordic[®] official Device Firmware Upgrade(DFU);
- Reserved J-Link port on the board for programming.

3. Physical Characteristics

ltem	Value	Remarks
Case Color	White	Other colors can be customized
Main Material	ABS	-
Battery Model	CR2477	Coin battery, 1pc, 1100mAh
Battery Lifetime	Up to 5 years	At default settings $^{\ensuremath{\mathbb{Z}}}$ and without selfdischarge factor
Operation Voltage	1.8~3.6V	DC
Waterproof Level	IP65	-
Average Current	26.8 uA	At default settings [®]
Transmission Range	150m(+4dBm)	Maximum, in the open space
Antenna	50ohm	On board/PCB Antenna

Size	Ф48*14.7mm	Refer to mechanical draws for details
Net Weight	24g	With battery
Operating Temperature	-25 to +60°C	-
Storage Temperature	20 to +30°C	-
Certifications	FCC/CE	-

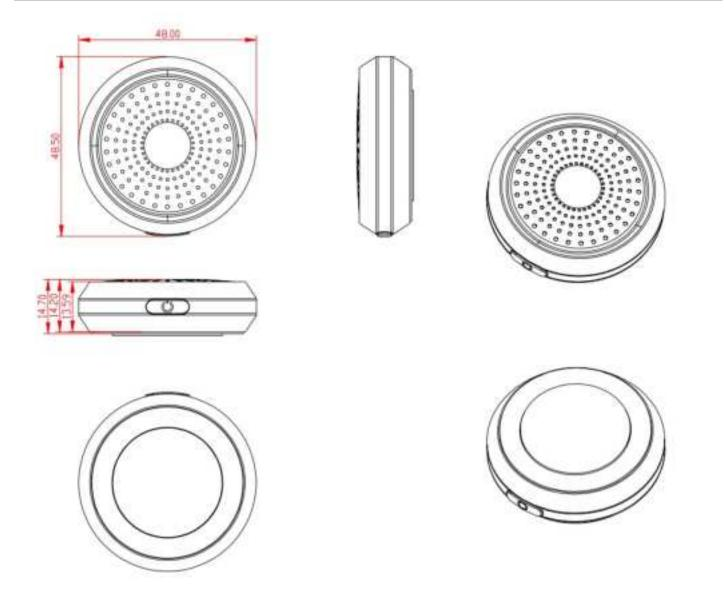
 $^{\odot \odot}$ Default setting: 1 Active SLOT(Device Info), 0dBm TX power and 1000ms Advertising Interval.

4. Configurable Parameters

ltem	Value	Default Setting	Range and Remarks
iBeacon	UUID	-	16bytes
	Major	-	0~65535
	Minor	-	0~65535
UID	Namespace	-	10bytes
	Instance ID	-	6bytes
URL	Encoded Scheme Prefix	-	4types: http://www. https://www. http:// https://
	Encoded URL	-	2-17 bytes
TLM	-	-	TLM shows only one in the broadcast.
Device Name	-	BeaconX Pro	Up to 20 characters
Advertising Interval	-	1000ms	100~10000ms, Unit:100ms
Tx Power	-	0dBm	-40dBm to 4dBm, 9 adjustable grades
Password	-	Moko4321	1-16 characters or NO password
Connection Mode	-	Connectable	Connectable/Unconnectable
Trigger	1.Button double tap	-	Always advertise
			Start advertising for a while (1~65535s)
			Stop advertising for a while (1~65535s)
	2.Button triple tap	-	Always advertise
			Start advertising for a while (1~65535s)
			Stop advertising for a while (1~65535s)
	3.Device moves	-	Always advertise
			Start advertising after a static period time (1~65535s)
			Stop advertising after a static period time (1~65535s)
3-axis accelerometer Sensor	Scale	±2g	±2g, ±4g, ±8g, ±16g

Output data rate	10 Hz	1 Hz, 10 Hz, 25 Hz, 50 Hz, 100 Hz
Sensitivity	7	7 to 255

5. mechanical draws



**All units is mm **

6.FCC STATEMENT

- 1. This device complies with Part 15 of the FCC Rules. Operation is subject to the following two conditions: (1) This device may not cause harmful interference. (2) This device must accept any interference received, including interference that may cause undesired operation.
- 2. Changes or modifications not expressly approved by the party responsible for compliance could void the user's authority to operate the equipment.

NOTE: This equipment has been tested and found to comply with the limits for a Class B digital device, pursuant to Part 15 of the FCC Rules. These limits are designed to provide reasonable protection against harmful interference in a residential installation. This equipment generates uses and can radiate radio frequency energy and, if not installed and used in accordance with the instructions, may cause harmful interference to radio communications. However, there is no guarantee that interference will not occur in a particular installation. If this equipment does cause harmful interference to radio or television reception, which can be determined by turning the equipment off and on, the user is encouraged to try to correct the interference by one or more of the following measures: Reorient or relocate the receiving antenna. Increase the separation between the equipment and receiver. Connect the equipment into an outlet on a circuit different from that to which the receiver is connected. Consult the dealer or an experienced radio/TV technician for help.

The device has been evaluated to meet general RF exposure requirement. The device can be used in portable exposure condition without restriction.

7. Technical support

ltem	File Name	Link
Configure APP for IOS&Android	BeaconX Pro	
User Manual	BeaconX Pro User Manual	http://doc.mokotechnology.com/index.php?s=/page/56
SDK for Android APP		https://github.com/BeaconX-Pro/Android-SDK
SDK for iOS APP		https://github.com/BeaconX-Pro/iOS-SDK
Power Consumption Test		http://doc.mokotechnology.com/index.php?s=/page/85

8. Declaration

The contents of this datasheet are subject to change without prior notice for further improvement. MOKO team reserves all the rights for the final explanation. Please contact MOKO sales team or visit https://www.mokosmart.com to get more related information if needed.

9. Contact Information

MOKO TECHNOLOGY LTD. Address: 4F,Buidling2, Guanghui Technology Park, MinQing Rd, Longhua, Shenzhen, Guangdong, China E-mail: Support_BLE@mokotechnology.com Website: https://www.mokosmart.com

Revision History

Revision	Description	Approved	Date
V1.0	Initial Release	Hannah	2020.04

H2A-BeaconX Pro Datasheet







MOKO TECHNOLOGY LTD.

www.mokosmart.com

1. Description

The H2A-BeaconX Pro is a portable tag with **3-axis accelerometer sensor**^①, which can advertise iBeacon, Eddystone and Sensor datas.

It has a portable case shape, waterproof structure, accurate hardware, robust firmware and external push button.

All the parameters of H2A-BeaconX Pro can be modified and all the sensor datas can be checked. Please check out our BeaconX Pro app, available for iOS and Android.

⁽¹⁾ 3-axis accelerometer Sensor: STMcroelectronics® LIS3DH

2. Features

Firmware and chipset

- Programmed MOKO standard MkBeaconX firmware;
- Ultra-low power consumption chipset Nordic[®] nRF52 series with 32 bit ARM[®] Cortex-M4 CPU.

Compatibility

- Compatible with Apple iBeacon and Google Eddystone;
- · Compatible with standard Eddystone Configuration GATT Service;
- Compatible with all Bluetooth[®] 5.0 devices.

Replaceable Battery and Battery Level

- High quality replaceable CR2477 coin battery(1100mAh);
- Up to 5 years battery lifetime (at default settings);
- Easy to get the real-time battery level notification.

Configurable SLOTs and parameters

- Up to 6 configurable SLOTs;
- Each SLOT can be set to iBeacon, UID, URL, TLM, Device Info and 3-axis Sensor data;
- Device Name, Password, Connection Mode, Advertising Interval, Tx Power and 3-axis Sensor Parameters all are configurable;
- Special Configuration APP (BeaconX Pro), available for iOS and Android.

Flexible sensor function

- 3-axis accelerometer has dynamically user-selectable full scales of ±2g/±4g/±8g/±16g and the paremeter is configurable ;
- 3-axis accelerometer is capable of measuring accelerations with output data rates from 1 Hz to 100 Hz and the paremeter is configurable;
- User can get the raw data of the 3-axis sensor sampling data from the device in real time;

Trigger function

- Support button trigger and motion trigger;
- Control the device to start advertising all the time, stop advertising, or advertise for a while.

Transmission Power Levels

- 9 adjustable grades;
- Transmission power range: -40dBm to +4dBm.

- The max. Range 150 meters in the open space;
- The range depends on the physical environment.

Security

- Configurable password (1-16 characters);
- With or without password (Lock/Unlock parameters);
- AES-128-ECB. encrypt.

LED reminder

- Press and hold the button for 3s, the red LED flashes for 3s, indicating that the device is turned on, and the red LED stays on for 3s, indicating that the device is turned off.
- LED flashes every 10 seconds if the battery capcity is under 5%;
- LED lights up indicate successful button trigger;
- LED flashes when the device is connected;
- LED falshes when the device is upgraded.

Connection Mode

- Advertising mode, non-connectable;
- Configuration mode, connectable.

Custom made mounting

- Keychain / neck chain;
- 3M sticker;
- Logo and color customizable;
- Provided with your own configuration.

OTA and DFU

- Supported upgrade via Over-The-Air;
- Nordic[®] official Device Firmware Upgrade(DFU);
- Reserved J-Link port on the board for programming.

3. Physical Characteristics

ltem	Value	Remarks
Case Color	White	Other colors can be customized
Main Material	ABS	-
Battery Model	CR2477	Coin battery, 1pc, 1100mAh
Battery Lifetime	Up to 5 years	At default settings $^{\ensuremath{\mathbb{Z}}}$ and without selfdischarge factor
Operation Voltage	1.8~3.6V	DC
Waterproof Level	IP65	-
Average Current	26.8 uA	At default settings [®]
Transmission Range	150m(+4dBm)	Maximum, in the open space
Antenna	50ohm	On board/PCB Antenna

Size	Ф48*14.7mm	Refer to mechanical draws for details
Net Weight	24g	With battery
Operating Temperature	-25 to +60°C	-
Storage Temperature	20 to +30°C	-
Certifications	FCC/CE	-

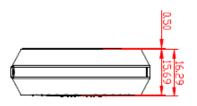
 $^{\odot \odot}$ Default setting: 1 Active SLOT(Device Info), 0dBm TX power and 1000ms Advertising Interval.

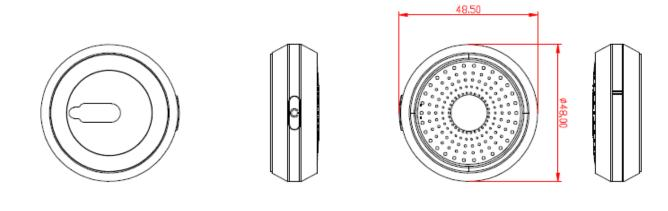
4. Configurable Parameters


ltem	Value	Default Setting	Range and Remarks
iBeacon	UUID	-	16bytes
	Major	-	0~65535
	Minor	-	0~65535
UID	Namespace	-	10bytes
	Instance ID	-	6bytes
URL	Encoded Scheme Prefix	-	4types: http://www. https://www. http:// https://
	Encoded URL	-	2-17 bytes
TLM	-	-	TLM shows only one in the broadcast.
Device Name	-	BeaconX Pro	Up to 20 characters
Advertising Interval	-	1000ms	100~10000ms, Unit:100ms
Tx Power	-	0dBm	-40dBm to 4dBm, 9 adjustable grades
Password	-	Moko4321	1-16 characters or NO password
Connection Mode	-	Connectable	Connectable/Unconnectable
Trigger	1.Button double tap	-	Always advertise
			Start advertising for a while (1~65535s)
			Stop advertising for a while (1~65535s)
	2.Button triple tap	-	Always advertise
			Start advertising for a while (1~65535s)
			Stop advertising for a while (1~65535s)
	3.Device moves	-	Always advertise
			Start advertising after a static period time (1~65535s)
			Stop advertising after a static period time (1~65535s)
3-axis accelerometer Sensor	Scale	±2g	±2g, ±4g, ±8g, ±16g

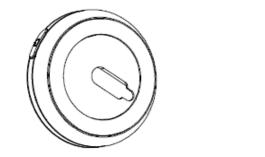
Output data rate	10 Hz	1 Hz, 10 Hz, 25 Hz, 50 Hz, 100 Hz
Sensitivity	7	7 to 255

5. mechanical draws











6.FCC STATEMENT

- 1. This device complies with Part 15 of the FCC Rules. Operation is subject to the following two conditions: (1) This device may not cause harmful interference. (2) This device must accept any interference received, including interference that may cause undesired operation.
- 2. Changes or modifications not expressly approved by the party responsible for compliance could void the user's authority to operate the equipment.

NOTE: This equipment has been tested and found to comply with the limits for a Class B digital device, pursuant to Part 15 of the FCC Rules. These limits are designed to provide reasonable protection against harmful interference in a residential installation. This equipment generates uses and can radiate radio frequency energy and, if not installed and used in accordance with the instructions, may cause harmful interference to radio communications. However, there is no guarantee that interference will not occur in a particular installation. If this equipment does cause harmful interference to radio or television reception, which can be determined by turning the equipment off and on, the user is encouraged to try to correct the interference by one or more of the following measures: Reorient or relocate the receiving antenna. Increase the separation between the equipment and receiver. Connect the equipment into an outlet on a circuit different from that to which the receiver is connected. Consult the dealer or an experienced radio/TV technician for help.

The device has been evaluated to meet general RF exposure requirement. The device can be used in portable exposure condition without restriction.

7. Technical support

ltem	File Name	Link
Configure APP for IOS&Android	BeaconX Pro	
User Manual	BeaconX Pro User Manual	http://doc.mokotechnology.com/index.php?s=/page/56
SDK for Android APP		https://github.com/BeaconX-Pro/Android-SDK
SDK for iOS APP		https://github.com/BeaconX-Pro/iOS-SDK
Power Consumption Test		http://doc.mokotechnology.com/index.php?s=/page/85

8. Declaration

The contents of this datasheet are subject to change without prior notice for further improvement. MOKO team reserves all the rights for the final explanation. Please contact MOKO sales team or visit https://www.mokosmart.com to get more related information if needed.

9. Contact Information

MOKO TECHNOLOGY LTD. Address: 4F,Buidling2, Guanghui Technology Park, MinQing Rd, Longhua, Shenzhen, Guangdong, China E-mail: Support_BLE@mokotechnology.com Website: https://www.mokosmart.com

Revision History

Revision	Description	Approved	Date
V1.0	Initial Release	Hannah	2020.07