

## **APPENDIX C - SETUP PHOTOS**

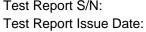
Figure: 1						
Setup Photo - Face Configuration				Separation Distance		
Accessories Shown					to Phantom (mm)	
Plot	DUT	Body	Audio	Battery	Antenna	DUT
F1	PJ2	B1	n/a	P1	35	25
Dhantan					·	·

**Phantom** ELI



Normal View





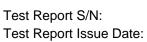


Figure: 2						
Setup Photo - Face Configuration				Separation Distance		
Accessories Shown				to Phantom (mm)		
Plot	DUT	Body	Audio	Battery	Antenna	DUT
F2	PJ2	B1	n/a	P2	35	25

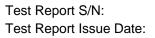
**Phantom** ELI



Normal

View






Celltech
Testing and Engineering Services Lab

Figure: 3						
Setup Photo - Body Configuration				Separation Distance		
Accessories Shown					to Phantom (mm)	
Plot	DUT	Body	Audio	Battery	Antenna	DUT
B1	PJ2	B1	A1	P1	40	0
DI 4						

Phantom ELI



Normal

View



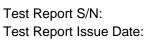


Figure: 4						
Setup Photo - Body Configuration				Separation Distance		
Accessories Shown					to Phantom (mm)	
Plot	DUT	Body	Audio	Battery	Antenna	DUT
B2	PJ2	B1	<b>A</b> 1	P2	40	0
<b>D</b> 1 4		-	-			

Phantom ELI



Normal

View

