


Standard : CFR 47 FCC Rules and Regulations Part 24


Page 43 of 44

7.9 Test Setup (Photographs)

Radiated Emission



-X-axis-




-Y-axis-



Standard : CFR 47 FCC Rules and Regulations Part 24

Page 44 of 44



-Z-axis-

Photograph present configuration with maximum emission

The EUT position of the maximum emission at Horizontal Polarization is X-axis. The EUT position of the maximum emission at Vertical Polarization is Y-axis.