

[illegible]

材质:128铜板
成品尺寸:60*85*mm

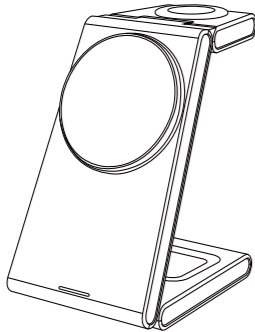
深圳市亿锋智能技术有限公司

物料名称:说明书(符合RoHS标准)

产品名称	产品工程师	设计者
三合一磁吸折叠无线充电器	詹剑锋	梁耀文

3-in-1 Magnetic Wireless Charging Stand

Model: M10

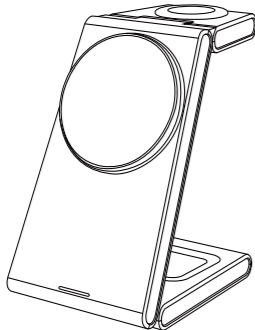


User Manual

Thank you for choosing the
3 in 1 Magnetic Wireless Charging Station.
Please read this user manual carefully before use and keep
this manual in a safe place for future reference.

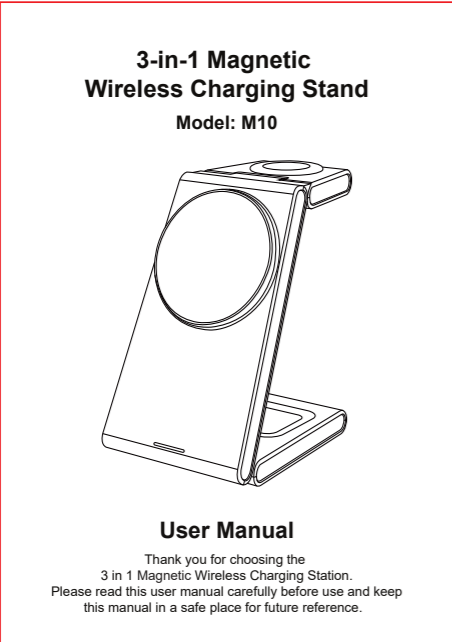
3-in-1 Magnetic Wireless Charging Stand

Model: M10



User Manual

Thank you for choosing the
3 in 1 Magnetic Wireless Charging Station.
Please read this user manual carefully before use and keep
this manual in a safe place for future reference.



3-in-1 Magnetic Wireless Charging Stand

Model: M10

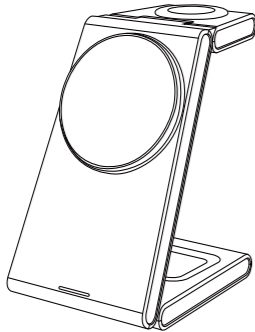


User Manual

Thank you for choosing the
3 in 1 Magnetic Wireless Charging Station.
Please read this user manual carefully before use and keep
this manual in a safe place for future reference.

3-in-1 Magnetic Wireless Charging Stand

Model: M10



User Manual

Thank you for choosing the
3 in 1 Magnetic Wireless Charging Station.
Please read this user manual carefully before use and keep
this manual in a safe place for future reference.

A

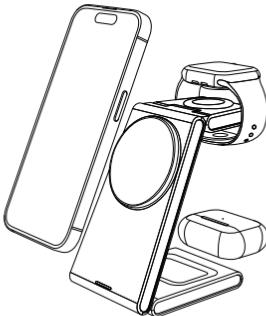


Specifications

- 3-in-1 Magnetic Folding Wireless Charging Stand
- Input: 9V~2A
- Phone output: 15W Max
- Earphone output: 5W Max
- Watch: 3W Max
- USB-C interface



A



Specifications

- 3-in-1 Magnetic Folding Wireless Charging Stand
- Input: 9V~2A
- Phone output: 15W Max
- Earphone output: 5W Max
- Watch: 3W Max
- USB-C interface

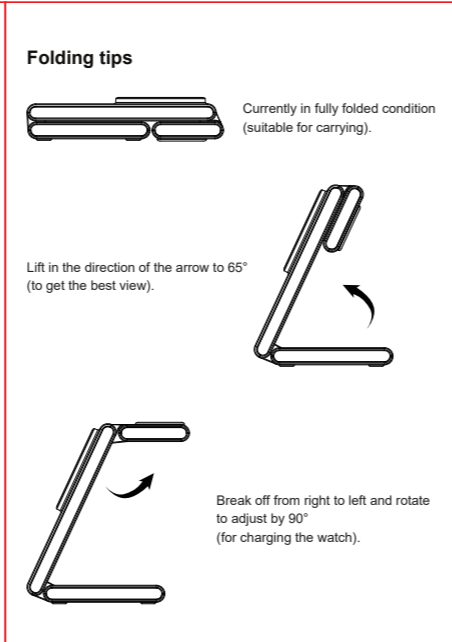
- A**
- 
- Specifications**
- 3-in-1 Magnetic Folding Wireless Charging Stand
 - Input: 9V~2A
 - Phone output: 15W Max
 - Earphone output: 5W Max
 - Watch: 3W Max
 - USB-C interface

Folding tips

Currently in fully folded condition (suitable for carrying).

Lift in the direction of the arrow to 65° (to get the best view).

Break off from right to left and rotate to adjust by 90° (for charging the watch).

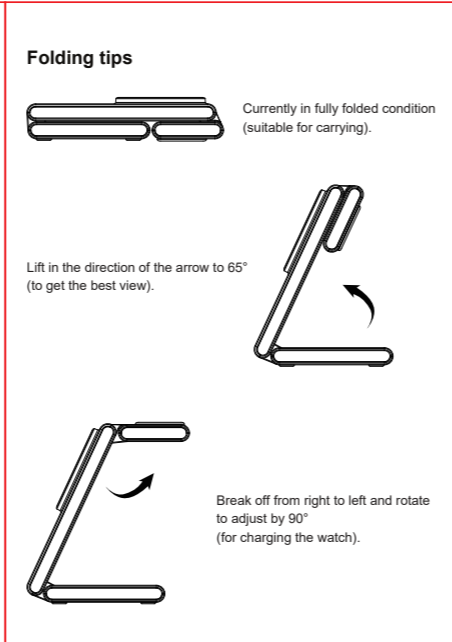


Folding tips

Currently in fully folded condition (suitable for carrying).

Lift in the direction of the arrow to 65° (to get the best view).

Break off from right to left and rotate to adjust by 90° (for charging the watch).

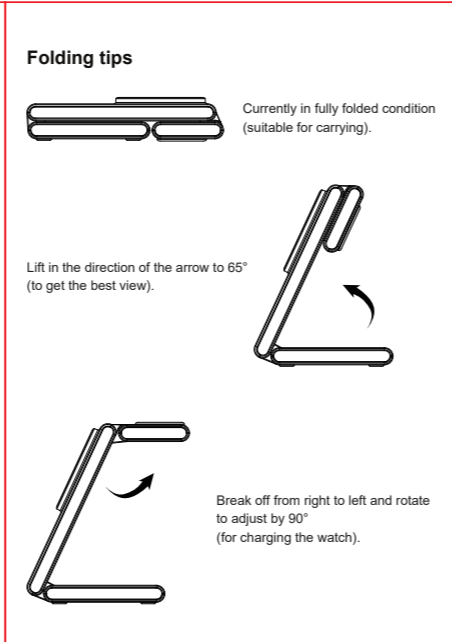


Folding tips

Currently in fully folded condition (suitable for carrying).

Lift in the direction of the arrow to 65° (to get the best view).

Break off from right to left and rotate to adjust by 90° (for charging the watch).



Folding tips

Currently in fully folded condition (suitable for carrying).

Lift in the direction of the arrow to 65° (to get the best view).

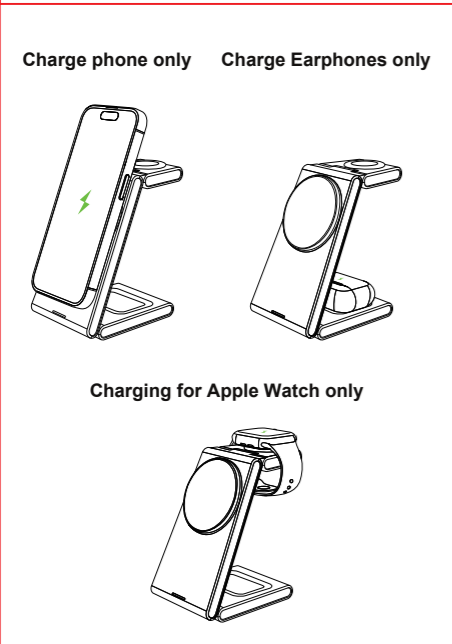
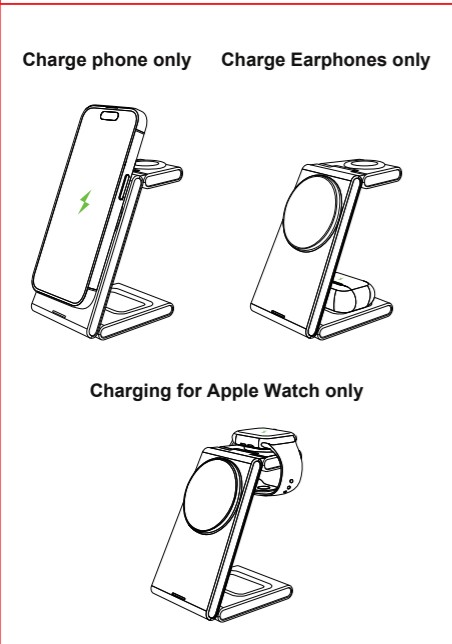
Break off from right to left and rotate to adjust by 90° (for charging the watch).

Charge phone only Charge Earphones only

The diagram illustrates two configurations of the charging dock. On the left, a smartphone is shown standing upright in the dock, with a green lightning bolt icon on its screen indicating charging. On the right, a pair of earphones is shown inserted into the dock's earphone port, with a circular icon on the dock's face indicating charging.

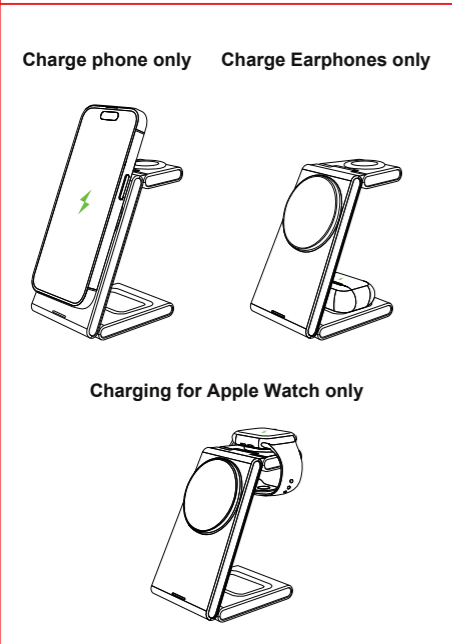
Charge phone only Charge Earphones only

The diagram illustrates two configurations of the charging dock. On the left, a smartphone is shown standing upright in the dock, with a green lightning bolt icon on its screen indicating charging. On the right, a pair of earphones is shown inserted into the dock's earphone port, with a circular icon on the dock's face indicating charging.



Charge phone only Charge Earphones only

The diagram illustrates two configurations of the charging dock. On the left, a smartphone is shown standing upright in the dock, with a green lightning bolt icon on its screen indicating charging. On the right, a pair of earphones is shown inserted into the dock's earphone port, with a circular icon on the dock's face indicating charging.



Compatible Devices

- (Magnetic) iPhone 15 Pro Max/15 Pro/15 Plus/15/14 Pro Max/14 Pro/14 Plus/14/13 Pro Max/13 Pro/13/13 mini/12 Pro Max/12 Pro/12/12 mini
- Apple Watch Series Ultra 2/9/8/Ultra/SE 2/7/6/SE/5/4/3/2
- AirPods Pro 2nd Generation/AirPods 3/AirPods Pro MagSafe/AirPods Pro/AirPods 2nd Generation

Please use a magnetic case to charge your phone

Please Note:

1. Only use certified QC 3.0/PD Charging Wall Adapter to charge the device, do not plug into computer USB port or any other non-certified USB port.
2. When charging, please use a magsefe case or a phone that supports magnetic attraction to charge.
3. a QC 3.0/PD adapter is required when charging mobile phones can be quickly charged
4. Make sure to disconnect the device from power when cleaning.
5. It is normal and safe to hear a humming noise when very close to the charger. It means that this wireless charger is adjusting its temperature to achieve a more efficient charging speed.
6. If your device can not be fully charged, this may due to high environmental temperature, please recharge after the temperature is lowered. Our charger has temperature control to safeguard your device when charging.

- ## Compatible Devices
- (Magnetic) iPhone 15 Pro Max/15 Pro/15 Plus/15/14 Pro Max/14 Pro/14 Plus/14/13 Pro Max/13 Pro/13/13 mini/12 Pro Max/12 Pro/12/12 mini
 - Apple Watch Series Ultra 2/9/8/Ultra/SE 2/7/6/SE/5/4/3/2
 - AirPods Pro 2nd Generation/AirPods 3/AirPods Pro MagSafe/AirPods Pro/AirPods 2nd Generation
- Please use a magnetic case to charge your phone**
- ## Please Note:
1. Only use certified QC 3.0/PD Charging Wall Adapter to charge the device, do not plug into computer USB port or any other non-certified USB port.
 2. When charging, please use a magsefe case or a phone that supports magnetic attraction to charge.
 3. a QC 3.0/PD adapter is required when charging mobile phones can be quickly charged
 4. Make sure to disconnect the device from power when cleaning.
 5. It is normal and safe to hear a humming noise when very close to the charger. It means that this wireless charger is adjusting its temperature to achieve a more efficient charging speed.
 6. If your device can not be fully charged, this may due to high environmental temperature, please recharge after the temperature is lowered. Our charger has temperature control to safeguard your device when charging.

Compatible Devices

- (Magnetic) iPhone 15 Pro Max/15 Pro/15 Plus/15/14 Pro Max/14 Pro/14 Plus/14/13 Pro Max/13 Pro/13/13 mini/12 Pro Max/12 Pro/12/12 mini
- Apple Watch Series Ultra 2/9/8/Ultra/SE 2/7/6/SE/5/4/3/2
- AirPods Pro 2nd Generation/AirPods 3/AirPods Pro MagSafe/AirPods Pro/AirPods 2nd Generation

Please use a magnetic case to charge your phone

Please Note:

1. Only use certified QC 3.0/PD Charging Wall Adapter to charge the device, do not plug into computer USB port or any other non-certified USB port.
2. When charging, please use a magsefe case or a phone that supports magnetic attraction to charge.
3. a QC 3.0/PD adapter is required when charging mobile phones can be quickly charged
4. Make sure to disconnect the device from power when cleaning.
5. It is normal and safe to hear a humming noise when very close to the charger. It means that this wireless charger is adjusting its temperature to achieve a more efficient charging speed.
6. If your device can not be fully charged, this may due to high environmental temperature, please recharge after the temperature is lowered. Our charger has temperature control to safeguard your device when charging.

Compatible Devices

- (Magnetic) iPhone 15 Pro Max/15 Pro/15 Plus/15/14 Pro Max/14 Pro/14 Plus/14/13 Pro Max/13 Pro/13/13 mini/12 Pro Max/12 Pro/12/12 mini
- Apple Watch Series Ultra 2/9/8/Ultra/SE 2/7/6/SE/5/4/3/2
- AirPods Pro 2nd Generation/AirPods 3/AirPods Pro MagSafe/AirPods Pro/AirPods 2nd Generation

Please use a magnetic case to charge your phone

Please Note:

1. Only use certified QC 3.0/PD Charging Wall Adapter to charge the device, do not plug into computer USB port or any other non-certified USB port.
2. When charging, please use a magsefe case or a phone that supports magnetic attraction to charge.
3. a QC 3.0/PD adapter is required when charging mobile phones can be quickly charged
4. Make sure to disconnect the device from power when cleaning.
5. It is normal and safe to hear a humming noise when very close to the charger. It means that this wireless charger is adjusting its temperature to achieve a more efficient charging speed.
6. If your device can not be fully charged, this may due to high environmental temperature, please recharge after the temperature is lowered. Our charger has temperature control to safeguard your device when charging.

- ## Compatible Devices
- (Magnetic) iPhone 15 Pro Max/15 Pro/15 Plus/15/14 Pro Max/14 Pro/14 Plus/14/13 Pro Max/13 Pro/13/13 mini/12 Pro Max/12 Pro/12/12 mini
 - Apple Watch Series Ultra 2/9/8/Ultra/SE 2/7/6/SE/5/4/3/2
 - AirPods Pro 2nd Generation/AirPods 3/AirPods Pro MagSafe/AirPods Pro/AirPods 2nd Generation
- Please use a magnetic case to charge your phone**
- ## Please Note:
1. Only use certified QC 3.0/PD Charging Wall Adapter to charge the device, do not plug into computer USB port or any other non-certified USB port.
 2. When charging, please use a magsefe case or a phone that supports magnetic attraction to charge.
 3. a QC 3.0/PD adapter is required when charging mobile phones can be quickly charged
 4. Make sure to disconnect the device from power when cleaning.
 5. It is normal and safe to hear a humming noise when very close to the charger. It means that this wireless charger is adjusting its temperature to achieve a more efficient charging speed.
 6. If your device can not be fully charged, this may due to high environmental temperature, please recharge after the temperature is lowered. Our charger has temperature control to safeguard your device when charging.

Important Safety Instructions

- Do not store device in high-temperature environment, including heat caused by intense sunlight or other forms of heat.
- Do not place device in fire or other excessively hot environments. Exposure to fire or temperature above 212°F(100C) may cause explosion.
- Do not use the wireless charger in excess of its output rating. Over loading outputs above rating may result in a risk of fire or injury to persons.
- Do not expose the wireless charger to rain or snow.
- Do not modify, repair or disassemble the unit, if so, please contact the manufacturer. Switch off the wireless charger when not in use. The wireless charger will automatically switch off when disconnected from its wall charger.

FCC Warning

This device complies with part 15 of the FCC Rules. Operation is subject to the following two conditions:(1) This device may not cause harmful interference, and (2) this device must accept any interference received, including interference that may cause undesired operation. Any Changes or modifications not expressly approved by the party responsible for compliance could void the user's authority to operate the equipment.

This equipment has been tested and found to comply with the limits for a Class B digital device, pursuant to part 15 of the FCC Rules. These limits are designed to provide reasonable protection against harmful interference in a residential installation.

- ## Important Safety Instructions
- Do not store device in high-temperature environment, including heat caused by intense sunlight or other forms of heat.
 - Do not place device in fire or other excessively hot environments. Exposure to fire or temperature above 212°F(100C) may cause explosion.
 - Do not use the wireless charger in excess of its output rating. Over loading outputs above rating may result in a risk of fire or injury to persons.
 - Do not expose the wireless charger to rain or snow.
 - Do not modify, repair or disassemble the unit, if so, please contact the manufacturer. Switch off the wireless charger when not in use. The wireless charger will automatically switch off when disconnected from its wall charger.
- ## FCC Warning
- This device complies with part 15 of the FCC Rules. Operation is subject to the following two conditions:(1) This device may not cause harmful interference, and (2) this device must accept any interference received, including interference that may cause undesired operation. Any Changes or modifications not expressly approved by the party responsible for compliance could void the user's authority to operate the equipment.
- This equipment has been tested and found to comply with the limits for a Class B digital device, pursuant to part 15 of the FCC Rules. These limits are designed to provide reasonable protection against harmful interference in a residential installation.

Important Safety Instructions

- Do not store device in high-temperature environment, including heat caused by intense sunlight or other forms of heat.
- Do not place device in fire or other excessively hot environments. Exposure to fire or temperature above 212°F(100C) may cause explosion.
- Do not use the wireless charger in excess of its output rating. Over loading outputs above rating may result in a risk of fire or injury to persons.
- Do not expose the wireless charger to rain or snow.
- Do not modify, repair or disassemble the unit, if so, please contact the manufacturer. Switch off the wireless charger when not in use. The wireless charger will automatically switch off when disconnected from its wall charger.

FCC Warning

This device complies with part 15 of the FCC Rules. Operation is subject to the following two conditions:(1) This device may not cause harmful interference, and (2) this device must accept any interference received, including interference that may cause undesired operation. Any Changes or modifications not expressly approved by the party responsible for compliance could void the user's authority to operate the equipment.

This equipment has been tested and found to comply with the limits for a Class B digital device, pursuant to part 15 of the FCC Rules. These limits are designed to provide reasonable protection against harmful interference in a residential installation.

Important Safety Instructions

- Do not store device in high-temperature environment, including heat caused by intense sunlight or other forms of heat.
- Do not place device in fire or other excessively hot environments. Exposure to fire or temperature above 212°F(100C) may cause explosion.
- Do not use the wireless charger in excess of its output rating. Over loading outputs above rating may result in a risk of fire or injury to persons.
- Do not expose the wireless charger to rain or snow.
- Do not modify, repair or disassemble the unit, if so, please contact the manufacturer. Switch off the wireless charger when not in use. The wireless charger will automatically switch off when disconnected from its wall charger.

FCC Warning

This device complies with part 15 of the FCC Rules. Operation is subject to the following two conditions:(1) This device may not cause harmful interference, and (2) this device must accept any interference received, including interference that may cause undesired operation. Any Changes or modifications not expressly approved by the party responsible for compliance could void the user's authority to operate the equipment.

This equipment has been tested and found to comply with the limits for a Class B digital device, pursuant to part 15 of the FCC Rules. These limits are designed to provide reasonable protection against harmful interference in a residential installation.

Important Safety Instructions

- Do not store device in high-temperature environment, including heat caused by intense sunlight or other forms of heat.
- Do not place device in fire or other excessively hot environments. Exposure to fire or temperature above 212°F(100C) may cause explosion.
- Do not use the wireless charger in excess of its output rating. Over loading outputs above rating may result in a risk of fire or injury to persons.
- Do not expose the wireless charger to rain or snow.
- Do not modify, repair or disassemble the unit, if so, please contact the manufacturer. Switch off the wireless charger when not in use. The wireless charger will automatically switch off when disconnected from its wall charger.

FCC Warning

This device complies with part 15 of the FCC Rules. Operation is subject to the following two conditions:(1) This device may not cause harmful interference, and (2) this device must accept any interference received, including interference that may cause undesired operation. Any Changes or modifications not expressly approved by the party responsible for compliance could void the user's authority to operate the equipment.






This equipment has been tested and found to comply with the limits for a Class B digital device, pursuant to part 15 of the FCC Rules. These limits are designed to provide reasonable protection against harmful interference in a residential installation.

This equipment generates uses and can radiate radio frequency energy and, if not installed and used in accordance with the instructions, may cause harmful interference to radio communications. However, there is no guarantee that interference will not occur in a particular installation. If this equipment does cause harmful interference to radio or television reception, which can be determined by turning the equipment off and on, the user is encouraged to try to correct the interference by one or more of the following measures:

- Reorient or relocate the receiving antenna.
- Increase the separation between the equipment and receiver.
- Connect the equipment into an outlet on a circuit different from that to which the receiver is connected.
- Consult the dealer or an experienced radio/TV technician for help.

FCC RF exposure statement:

The equipment complies with FCC radiation exposure limits set forth for an uncontrolled environment. This equipment should be installed and operated with minimum distance between 20cm the radiator your body.








Made in China

This equipment generates uses and can radiate radio frequency energy and, if not installed and used in accordance with the instructions, may cause harmful interference to radio communications. However, there is no guarantee that interference will not occur in a particular installation. If this equipment does cause harmful interference to radio or television reception, which can be determined by turning the equipment off and on, the user is encouraged to try to correct the interference by one or more of the following measures:

- Reorient or relocate the receiving antenna.
- Increase the separation between the equipment and receiver.
- Connect the equipment into an outlet on a circuit different from that to which the receiver is connected.
- Consult the dealer or an experienced radio/TV technician for help.

FCC RF exposure statement:

The equipment complies with FCC radiation exposure limits set forth for an uncontrolled environment. This equipment should be installed and operated with minimum distance between 20cm the radiator your body.








Made in China

This equipment generates uses and can radiate radio frequency energy and, if not installed and used in accordance with the instructions, may cause harmful interference to radio communications. However, there is no guarantee that interference will not occur in a particular installation. If this equipment does cause harmful interference to radio or television reception, which can be determined by turning the equipment off and on, the user is encouraged to try to correct the interference by one or more of the following measures:

- Reorient or relocate the receiving antenna.
- Increase the separation between the equipment and receiver.
- Connect the equipment into an outlet on a circuit different from that to which the receiver is connected.
- Consult the dealer or an experienced radio/TV technician for help.

FCC RF exposure statement:

The equipment complies with FCC radiation exposure limits set forth for an uncontrolled environment. This equipment should be installed and operated with minimum distance between 20cm the radiator your body.



Made in China

