
材质: 105g双铜, 双面单黑印刷, 折页 (风琴折)

展开尺寸: 280x89mm, 折后尺寸: 70x89mm

正面



Congratulations on your purchase and thank you for your use of our Bluetooth Active Noise Canceling Headphone. In order to start quickly, please read the user guide carefully.

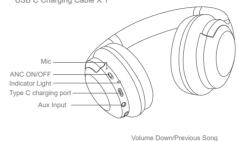
Caution

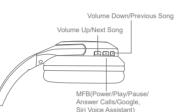
1. Please turn off the headphone and put it into box to avoid damage, scratches or bracket deformation when long time no use. In order to prolong the battery service life, please charge every 6

- 2. Please charge at first if the headphone is left unused for long time.
- 3. The battery of headphone is original and please don't change it by
- 4. Please keep the headphone under dry place.
- 5. Please don't put this product into the environment with temperature over than 60°C or into fire to avoid battery blast accident.
- 6. Please don't bent or twist the bracket to avoid deformation.
- 7. Please don't tear down ear-cushions by un-professional person.
- 8. Don't adjust the volume to a very high level and continued play. If tinnitus occurs, please turn the volume down or stop plaving, do not turn the volume up suddenly. Please slowly turn up the volume to avoid hearing damage caused by high volume.
- 9. Do not use the headphone in dangerous place or place where cannot hear the outside sound.

The packing contains the following parts:

- * Bluetooth Active Noise Canceling Headphone X 1
- * 3.5mm 3.5mm audio Cable X 1
- * USB C Charging Cable X 1





Charge the Battery

The headphone contains a USB C cable that can be connected to your computer or other device made for USB charging. Connect the cable to headphone and your computer or other devices made for USB charging. The indicator light will be red while charging. Once fully charged, the indicator light will turn off. Charge time is about 1-2 hours on an empty battery.

Active Noise Cancelling On

Push the ANC button. Green LED light will turn on. The ANC function is available at both Wired and Wireless condition.

Active Noise Cancelling Off

Push the ANC button. Green LED light will turn off. The ANC function must be switched off by manual operation.

Bluetooth Switch On

To switch on, press and hold the MFB about 2 seconds, blue light on, there is a tone "Power on", "pairing".

Bluetooth Switch Off

To switch off, press and hold the MFB about 2 seconds, there is a

Activate the Bluetooth feature on your phone or Bluetooth devices, and set it to search for Bluetooth devices. Select "ANC100" from the list of found devices on your phone or Bluetooth devices. When successfully connected, there is a tone "connected", the blue light turns to continuously lighting.

The headphone that has been previously paired with another device will automatically connect with the device if the device is power on and within connecting range, if not, the headphone will enter standby mode.

Adjust the volume

Volume up: Click the volume + to increase volume. When the volume reaches to Maximum volume, there is a warning tone "been

Volume down: Click the volume - to decrease volume. When the volume reaches to Minimum volume, there is a warning tone "beep, beep, beep".

Redial calls: Double click the MFB twice to call the last number in

Next song: Press and hold the volume +.

Previous song: Press and hold the volume -.

Play/Pause songs

Click MFB to play/Pause songs.

Activate Voice assistant

Thrice click MFB to activate voice assistant function.

Disconnect the Headphone

To disconnect the headphone from your device, switch off the headphone, or disconnect it in Bluetooth menu of your device. There is a tone "disconnected"

Reconnect the headphone

To connect the headphone to the phone or Bluetooth devices that you have last used with it, switch on the headphone, or make the connection in the Bluetooth menu of your device.

You can use ANC100 as a wired headphone. Simply connect the audio cable to headphone and your mobile phone.

Low Battery Warning

At power on condition, when battery voltage is lower than 3.4V, there will be a warning "battery low".

Power-Off at Low Battery Condition

At power on condition, when battery voltage is lower than 3.3V, the headphone will switch off automatically.

FCC Warning

and the registered tables in Adult as a small different time had it price for recovering

The errors had been contained to more ground of represent requestions. The desire can be used to probably registers condition without sections;

Bluetooth version	V5.1
Active noise reduction	up to 20±5dB
Radio Frequency coverage	2.402GHZ~2.480GHZ
Support	HSP,HFP ,A2DP and AVRCP
Transmit Range	about 10m (barrier free)
Frequency Response	20Hz-20KHz
Driver unit	40mm
Impedance	32Ω
Headphone Sensitivity	98dB±3dB
Microphone sensitivity	-42dB
Battery	Rechargeable li-ion battery; 3.7V, 250mAh
Charge	Computer USB interface, output DC 5V/1A charger
Charging time	1-2 hours
Operate hours	up to 10 hours (battery saturation, with BT and ANC on)
Standby time	up to 200 hours (battery saturation)

反面

Reject calls: Press and hold about 1 second to reject the call.