Ergo 9000S Pro說明書



Ergo 9000S

Wireless Bluetooth Mini Ergo Silent Mouse



Ergo 9000S Pro

Wireless Bluetooth Rechargeable Mini Ergo Silent Mouse

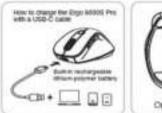




Multi-language Quick Guide

Copyright© KYE SYSTEMS CORP.

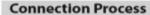


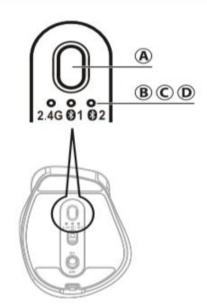




Button Assignment







English

- 1. 2.4GHz mode (Red light flashes): Plug the receiver into USB port, and start working.
- Bluetooth mode installation: BT 1 (Orange light flashes)
 BT 2 (Green light flashes)

Step (A): Starting BT pairing
Long press Mode Button for 2 seconds into pairing mode
Step (B): Pairing
Confirm the light flashes turn into the orange/green
Step (C): Select pairing name
Choose Genius BluetoothM1 or Genius BluetoothM2
Step (C): Pairing process done

Step (1): Pairing process done Start working

3. Mode switching: Press Mode Button (A) to switch 2.4GHz/BT1/BT2

FCC Warning Statement: Changes or modifications to this unit not expressly approved by the party responsible for compliance could void the user's authority to operate the equipment. This equipment has been tested and found to comply with the limits for a Class B digital device, pursuant to Part 15 of the FCC Rules. These limits are designed to provide reasonable protection against harmful interference in a residential installation. This equipment generates, uses and can radiate radio frequency energy and, if not installed and used in accordance with the instructions, may cause harmful interference to radio communications.

However, there is no guarantee that interference will not occur in a particular installation. If this equipment does cause harmful interference to radio or television reception, which can be determined by turning the equipment off and on, the user is encouraged to try to correct the interference by one or more of the following measures:

- Reorient or relocate the receiving antenna.
- Increase the separation between the equipment and receiver.
- Connect the equipment into an outlet on a circuit different from that to which the receiver is connected.
- Consult the dealer or an experienced radio/TV technician for help.

This device complies with Part 15 of the FCC Rules. Operation is subject to the following two conditions: (1) this device may not cause harmful interference, and (2) this device must accept any interference received, including interference that may cause undesired operation.

FCC Radiation Exposure Statement

The device has been evaluated to meet general RF exposure requirement. The device can be used in portable exposure condition without restriction.