

#### **EXHIBIT D - TEST SETUP PHOTOGRAPHS**

# Power by Adapter Conducted Emissions - Front View




**Conducted Emissions - Side View** 






Radiated Emissions View (Below 30MHz)



## Radiated Emissions View (Below 1 GHz)




Power by POE

Conducted Emissions - Front View




**Conducted Emissions - Side View** 




#### **Radiated Emissions View (Below 30MHz)**



**Radiated Emissions View (Below 1 GHz)** 



## **Radiated Emissions View (1-18 GHz)**



**Radiated Emissions View (18-25 GHz)** 

