用户指南 User Manual

CITAO N1 POS SYSTEM

Model-N1W01~N1W04

使用本机器请先阅读本说明书

Please read this manual carefully before using device.



打开纸箱时,请查收以下物品。Kindly find below items when opening carton

包装清单/Packaing List	
主设备/Device	1 台/unit
适配器/Adaptor	1 个/pc
电源线/Power core	1 条/pc
用户指南/Manual	1 本/pc
干燥剂/Desiccative	2 包/bags

产品参数/ Product parameters

电子系数/ELECTRICAL PARAMETERS		
 电压/Operative Voltage	AC 100~240 V	
电流/Operative Current	1.5 A	
城亨/Operative Frequency	50/60 Hz	
待机均率/StandbyPower	0.5W	
₩人均率/Maximum operating power	36 W	
工作温度/Operating Temperature	0℃-50℃	
工作混度/Operating Humidity	10% - 90%	
包头/PACKAGING		
产品尺寸/Product Dimension	W381*L245*H 365 mm	
净 重 /NetWeight	3.4 Kg	
包选八寸/Package Dimension	L 455*P 280*H 430 mm	
亳 ±/Gross Weight	4.6Kg	

注:数据以实际配置为准,Note:The data is subject to the actual configuration.

详細配置参数/ Detailed configuration parameters

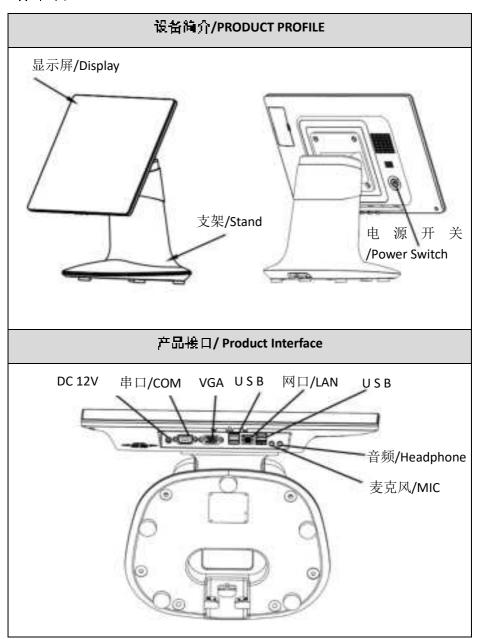
详细配置参数/ Detailed configuration parameters

CDLI	킾ㅜ/Model	Intel Celeron J6412
CPU	内核/Core Numbers	Quad-core 2.0 GHz

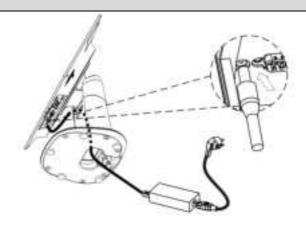
GPU	킾┲/Model	Intel® UHD Graphics for 10th Gen Intel® Processors
	5万후/Frequency	400MHz
RAM	类型/Type	DDR4
	容量/Memory	8 GB/16G MAX
	接口类型/Interface	SODIMM
	<u></u> 类型/Type	SSD
SSD	容量/Memory	128 GB/512GB MAX
	接口类型/Interface	MSATA
	ス寸/Dimension	15,6"
就遵屏/TOUCH	<u></u> 类型/Type	Capacitive
抵援屏/100CH	我摸点/Touch Point	10 Points
SCREEN	接口类型/Interface	USB
	ス寸/Dimension	10.1"
] 乳屏	选型/Type	TN
/CUSTOMER	分標序/Resolution	1280*600
DISPLAY	克度/Brightness	TIP 220cd/m2 with LED backlight
(法 亚 /optional)	接口类型/Interface	LVDS
	放置角度/Rotation Angle	≥80º~45º
准认/SPEAKER	功亨/Power	1.2 W
	≐	≥90 dB
	數括接口/Interface	L/R Audio
无钱	WIFI	2.4G&5G
	蓝牙/Bluetooth	BT 2.1/4.2
	Operating Frequencies	2.412~2.4835GHz and 5.180~5.835GHz
外部接口	USB2.0	Rear, 2 ports
» H	USB3.0	Rear, 2 ports

/EXTERNAL	M□/LAN	RJ45, self-adjusting 100/1000 M, 1 port
INTERFACE	#口/сом	DB9 PIN, available 0 V\5 V\12 V, 1 ports
	च्रेज्र/Audio Jack	3,5 mm, with microphone
	电源等口 /Power Interface	DC12V === 3A/ 5.5*2.5, 1 port
	VGA	VGA x 1 port
开艾/SWITCH	接額	Light Touch Switch

安装说明/Installation Notes



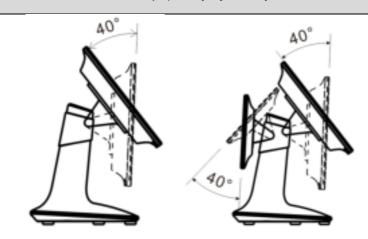
安装说明/Installation Notes



适配器电源插头穿过支架底部过线孔,然后将电源插头插入上板接口,再接

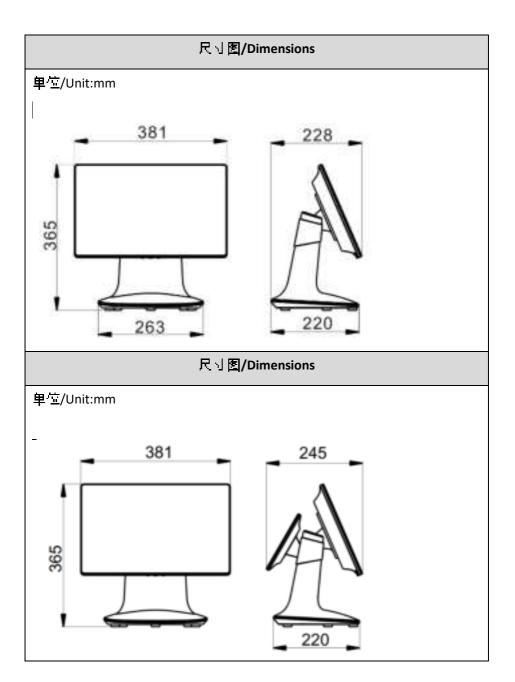
__ 适配器。Put the adapter power plug through the bottom hole at the bottom base, then insert the power plug into the motherboard interface, and then connect to the adapter.

显示说明/Display Description



显示屏可以上下调节40°

The screen can be adjusted by 40 degrees up and down



止用/ Statements

未公司不对以下行为负责

不在木指南说明的条件下使用和维护所造成的损坏;

不承担任何责任。未经本公司同意,无权违行产品修改或变动。

对于如果因选件或提材(==本公司提供之最初产品或认可产品)运成的损坏或问题,本公司将

免责=明

由于产品的更新。此文档的某些组与可能与产品不特、情以实物为准。此文档的解释权归本公司。保留不认先通知的情况下,像改本说明书的权利。

Statements

The company is not responsible for the following actions. Damage caused by use and maintenance without the conditions described in this guide;

The company will not be responsible for any damages or problems caused by the alternatives or consumables (not the original products or approved products provided by the company). Without consent of the company. It is not authorized to make product modifications or changes.

Disclaimer

Due to product updates, some details of this document may not match the product, please refer to the actual

product, and the right to interpret this document belongs to the company. The right to modify this guide without prior notice is reserved.



在居住环境中,运行此设备可能会造成无线电干机

此机器仅适用于海拔5000m以下地区安全使用和仅适用于非热量气候条件下安全使用。

产品标制和技术要求: GB 4943.1-2022;GB/T 9254-2021(A ±5)_

In the living environment, this product may cause radio interference.

This machine is only suitable for safe use in areas below 5000 meters and only for safe use in non-tropical climates.

Product standards and technical requirements: GB 4943.1-2022; GB/T 9254-2021 (Class A).



This device complies with the basic recommendations and other relevant measures in the 2014/30/EU and 2014/35/EU directive.



This symbol means that it is forbidden to dispose the product of with normal household waste. At the end of the product life cycle, waste equipment should be taken to designated collection points, returned to the distributor when purchasing a new product, or contact your local authority representative for detailed information on WEEE recycling.



This device complies with part 15 of the FCC Rules. Operation is subject to the following two conditions: (1) This device may not cause harmful interference, and (2) this device must accept any interference received, including interference that may cause undesired operation.

Any Changes or modifications not expressly approved by the party responsible for compliance could void the user's authority to operate the equipment.

Note: This equipment has been tested and found to comply with the limits for a Class B digital device, pursuant to part 15 of the FCC Rules. These limits are designed to provide reasonable protection against harmful interference in a residential installation. This equipment generates uses and can radiate radio frequency energy and, if not installed and used in accordance with the instructions, may cause harmful interference to radio communications. However, there is no guarantee that interference will not occur in a particular installation. If this equipment does cause harmful interference to radio or television reception, which can be determined by turning the equipment off and on, the user is encouraged to try to correct the interference by one or more of the following measures:

- -Reorient or relocate the receiving antenna.
- -Increase the separation between the equipment and receiver.
- -Connect the equipment into an outlet on a circuit different from that to which the receiver is connected.
- -Consult the dealer or an experienced radio/TV technician for help.

This equipment complies with FCC radiation exposure limits set forth for an uncontrolled environment. This equipment should be installed and operated with minimum distance 20cm between the radiator & your body.

产品保权卡	
产品学科	
产品型号	
产品编号	
贩买日期	
保修期限: "胸页之日起,我公司提供	
联系方式	
联系电话	
代表地址	
产品空称	
产品型号	

以下情识怨不提供免费保修:

未经允许擅向拆卸移理的产品。

产品条码、易淬贴碳煮及保修卡涂改、残缺的。

未按照说明书的要求操作设备所引起的故障。

因进入或联落而造成的故障、划伤或破损的人为损坏。

因不可抗拒因素造成的故障或损坏。

保修期限外。

产品合格证 ^{检验合格}

制造商: 广东川田科技有限公司

地址: 万东省油头市龙湖高新区科技中路6号9层、13层

Manufacturer: CITAQ CO.,LTD.

Tel: 86-754-88990429

Website: www.citaqpos.com

Address:9th,13th floor, No. 6 Keji Middle Road, High-tech zone, Shantou, Guangdong