17. TEST PHOTOGRAPHS

See following Attached Pages for setup photographs.

FCC ID: ZNFX410CS	HAC (RF EMISSIONS) TEST REPORT		LG	Approved by: Quality Manager	
Filename:	Test Dates:	DUT Type:		Page 66 of 68	
1M1804200078-10-R1.ZNF	05/14/2018 - 05/15/2018	Portable Handset		Fage 00 01 00	




Figure 17-1
Ear Reference Point HAC Phantom Alignment




Figure 17-2 HAC Phantom Plane Alignment

FCC ID: ZNFX410CS	HAC (RF EMISSIONS) TEST REPORT		LG	Approved by: Quality Manager
Filename:	Test Dates:	DUT Type:		Daga 67 of 60
1M1804200078-10-R1.ZNF	05/14/2018 - 05/15/2018	Portable Handset		Page 67 of 68

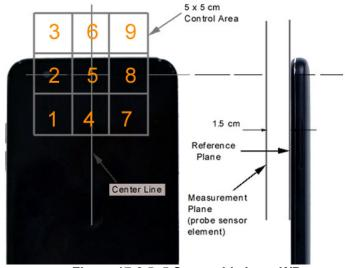


Figure 17-3 5x5 Scan grid above WD (Acoustic Centered Scan Area pictured)



Figure 17-4 E-Field WD Scan overlay (T-Coil Centered Scan Area pictured)

FCC ID: ZNFX410CS	HAC (RF EMISSIONS) TEST REPORT		① LG	Approved by: Quality Manager
Filename:	Test Dates:	DUT Type:		Dags 60 of 60
1M1804200078-10-R1.ZNF	05/14/2018 - 05/15/2018	Portable Handset		Page 68 of 68