

## Appendix A. Test Photos

FCC ID: N89-WD112 Page No. : A1 of A10





## 1. Photographs of Conducted Emissions Test Configuration



**FRONT VIEW** 



**REAR VIEW** 

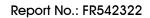
FCC ID: N89-WD112 Page No. : A2 of A10







FCC ID: N89-WD112 Page No. : A3 of A10





## 2. Photographs of Radiated Emissions Test Configuration

Test Configuration: 9kHz ~30MHz / Test Mode: Mode 4



**FRONT VIEW** 




**REAR VIEW** 

FCC ID: N89-WD112 Page No. : A4 of A10






Test Configuration: 30MHz~1GHz / Test Mode: Mode 4

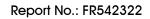


**FRONT VIEW** 




**REAR VIEW** 

FCC ID: N89-WD112 Page No. : A5 of A10








FCC ID: N89-WD112 Page No. : A6 of A10






Test Configuration: Above 1GHz / Test Mode: Mode 1




**FRONT VIEW** 



**REAR VIEW** 

FCC ID: N89-WD112 Page No. : A7 of A10








FCC ID: N89-WD112 Page No. : A8 of A10






Test Configuration: Above 1GHz / Test Mode: Mode 2



FRONT VIEW




**REAR VIEW** 

FCC ID: N89-WD112 Page No. : A9 of A10







FCC ID: N89-WD112 Page No. : A10 of A10