Report No.: T141120W02-RP2

#### APPENDIX I PHOTOGRAPHS OF TEST SETUP


## **Conducted Emission Set Up Photo**






# **Radiated Emission Set up Photos**

#### $9kHz \sim 30MHz$








## **30MHz ~ 1GHz**







# **Powerline Conducted Emissions Setup Photos**



