## **TEST PHOTOGRAPHS** 18.

See following Attached Pages for setup photographs.

FCC ID: ZNFX320PM	HAC (RF EMISSIONS) TEST REPORT		(1) LG	Approved by: Quality Manager
Filename:	Test Dates:	DUT Type:		Page 86 of 88
1M1906260111-08-R1.ZNF	07/08/2019 - 07/12/2019	Portable Handset		rage of this




Figure 18-1
Ear Reference Point HAC Phantom Alignment




Figure 18-2 HAC Phantom Plane Alignment

FCC ID: ZNFX320PM	HAC (RF EMISSIONS) TEST REPORT		(E) LG	Approved by: Quality Manager
Filename:	Test Dates:	DUT Type:		Dogg 07 of 00
1M1906260111-08-R1.ZNF	07/08/2019 - 07/12/2019	Portable Handset		Page 87 of 88

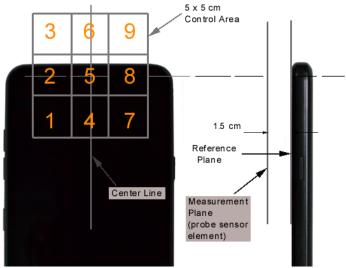


Figure 18-3 5x5 Scan grid above WD (Acoustic Centered scan area pictured)



Figure 18-4 E-Field WD Scan overlay (T-Coil Centered scan area pictured)

FCC ID: ZNFX320PM	HAC (RF EMISSIONS) TEST REPORT		(E) LG	Approved by: Quality Manager
Filename:	Test Dates:	DUT Type:		Page 88 of 88
1M1906260111-08-R1.ZNF	07/08/2019 - 07/12/2019	Portable Handset		rage oo oi oo