APPENDIX E: DUT ANTENNA DIAGRAM & SAR TEST SETUP PHOTOGRAPHS

FCC ID A3LSMG996U	PCTEST* Proud to be part of @ element	SAR EVALUATION REPORT	SAMSUNG	Approved by: Quality Manager
Test Dates:	DUT Type:			APPENDIX E:
09/16/20 - 12/01/20	Portable Handset			Page 1 of 12

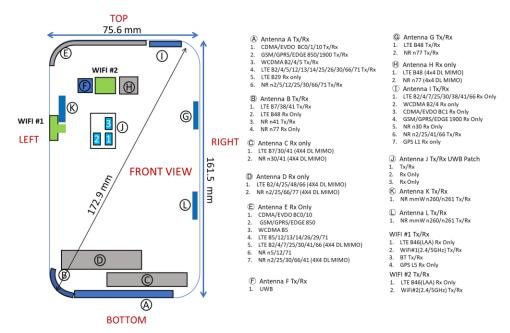


Figure E-1
DUT Antenna Locations

Note: Exact antenna dimensions and separation distances are shown in the Technical Descriptions in the FCC Filing.

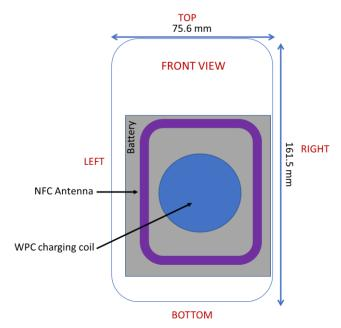




Figure E-2
NFC Antenna Locations

FCC ID A3LSMG996U	PCTEST* Proud to be part of @ element	SAR EVALUATION REPORT	Approved by: Quality Manager
Test Dates:	DUT Type:		APPENDIX E:
09/16/20 - 12/01/20	Portable Handset		Page 2 of 12




SAR Test Setup Photo 1 - Right Cheek




SAR Test Setup Photo 2 - Right Tilt

FCC ID A3LSMG996U	PCTEST*	SAR EVALUATION REPORT	SAMSUNG	Approved by: Quality Manager
Test Dates:	DUT Type:			APPENDIX E:
09/16/20 - 12/01/20	Portable Handset			Page 3 of 12




SAR Test Setup Photo 3 – Left Cheek



SAR Test Setup Photo 4 – Left Tilt

FCC ID A3LSMG996U	PCTEST SAR EVALUATION REPORT	Approved by: Quality Manager
Test Dates:	DUT Type:	APPENDIX E:
09/16/20 - 12/01/20	Portable Handset	Page 4 of 12



SAR Test Setup Photo 5 - Back Side at 15 mm



SAR Test Setup Photo 6 - Back Side at 10 mm

FCC ID A3LSMG996U	PCTEST SAR EVALUATION REPORT	Approved by: Quality Manager
Test Dates:	DUT Type:	APPENDIX E:
09/16/20 - 12/01/20	Portable Handset	Page 5 of 12



SAR Test Setup Photo 7 - Back Side at 5 mm



SAR Test Setup Photo 8 - Back Side at 0 mm

FCC ID A3LSMG996U	PCTEST: Noul to be part of @ Missing	Approved by: Quality Manager
Test Dates:	DUT Type:	APPENDIX E:
09/16/20 - 12/01/20	Portable Handset	Page 6 of 12



SAR Test Setup Photo 9 – Front Side at 10 mm



SAR Test Setup Photo 10 - Front Side at 4 mm

FCC ID A3LSMG996U	PCTEST: SAR EVALUATION RI	EPORT SAMSUNG	Approved by: Quality Manager
Test Dates:	DUT Type:		APPENDIX E:
09/16/20 - 12/01/20	Portable Handset		Page 7 of 12



SAR Test Setup Photo 11 - Front Side at 0 mm



SAR Test Setup Photo 12 - Top Side at 10 mm

FCC ID A3LSMG996U	PCTEST* Froud to be part of new element	SAR EVALUATION REPORT	SAMSUNG	Approved by: Quality Manager
Test Dates:	DUT Type:			APPENDIX E:
09/16/20 - 12/01/20	Portable Handset			Page 8 of 12



SAR Test Setup Photo 13 - Top Side at 0 mm



SAR Test Setup Photo 14 – Bottom Side at 10 mm

FCC ID A3LSMG996U	PCTEST* Proud to be part of @ element	SAR EVALUATION REPORT	SAMSUNG	Approved by: Quality Manager
Test Dates:	DUT Type:			APPENDIX E:
09/16/20 - 12/01/20	Portable Handset			Page 9 of 12




SAR Test Setup Photo 15 – Bottom Side at 0 mm



SAR Test Setup Photo 16 - Right Side at 10 mm

FCC ID A3LSMG996U	PCTEST: Nood to be port of @ demonst SAR EVALUATION REPORT	Approved by: Quality Manager
Test Dates:	DUT Type:	APPENDIX E:
09/16/20 - 12/01/20	Portable Handset	Page 10 of 12



SAR Test Setup Photo 17 - Right Side at 0 mm




SAR Test Setup Photo 18 - Left Side at 10 mm

FCC ID A3LSMG996U	Proud to be port of @ element	SAR EVALUATION REPORT	SAMSUNG	Approved by: Quality Manager
Test Dates:	DUT Type:			APPENDIX E:
09/16/20 - 12/01/20	Portable Handset			Page 11 of 12



SAR Test Setup Photo 19 - Left Side at 0 mm



SAR Test Setup Photo 20 – Vertical and Horizontal Reference Lines

FCC ID A3LSMG996U	Proof to be port of @element	SAR EVALUATION REPORT	SAMSUNG	Approved by: Quality Manager
Test Dates:	DUT Type:			APPENDIX E:
09/16/20 - 12/01/20	Portable Handset			Page 12 of 12