


1. Photographs of Radiated Emissions Test Configuration

Test Configuration: Above 1GHz

For Radiated Emission
Test Mode: Radio 1




FRONT VIEW






Test Mode: Radio 2




FRONT VIEW






For Band Edge Emission:

Test Mode: Radio 1 / 1T1S, 2T2S, 4T1S, 4T4S Mode




FRONT VIEW





Test Mode: Radio 2 / 1T1S, 2T2S, 4T1S, 4T4S Mode



FRONT VIEW

