18. TEST PHOTOGRAPHS

See following Attached Pages for setup photographs.

| FCC ID: ZNFG710VM | HAC (RF EMISSIONS) TEST REPORT | | LG | Approved by: Quality Manager | |
|------------------------|--------------------------------|------------------|----|---------------------------------|--|
| Filename: | Test Dates: | DUT Type: | | Dago 00 of 101 | |
| 1M1802260032-11-R3.ZNF | 03/05/2018 - 03/08/2018 | Portable Handset | | Page 99 of 101 | |




Figure 18-1 Ear Reference Point HAC Phantom Alignment




Figure 18-2 HAC Phantom Plane Alignment

| FCC ID: ZNFG710VM | HAC (RF EMISSIONS) TEST REPORT | | ① LG | Approved by: Quality Manager |
|------------------------|--------------------------------|------------------|------|---------------------------------|
| Filename: | Test Dates: | DUT Type: | | Dags 100 of 101 |
| 1M1802260032-11-R3.ZNF | 03/05/2018 - 03/08/2018 | Portable Handset | | Page 100 of 101 |

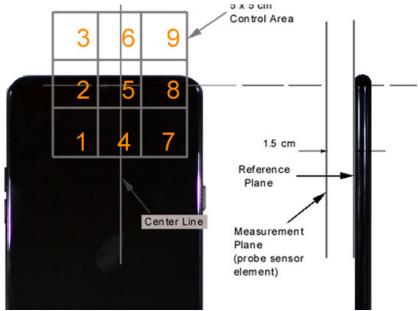


Figure 18-3 5x5 Scan grid above WD



Figure 18-4 E-Field WD Scan overlay

| FCC ID: ZNFG710VM | HAC (RF EMISSIONS) TEST REPORT | | ① LG | Approved by: Quality Manager |
|------------------------|--------------------------------|------------------|------|---------------------------------|
| Filename: | Test Dates: | DUT Type: | | Dags 101 of 101 |
| 1M1802260032-11-R3.ZNF | 03/05/2018 - 03/08/2018 | Portable Handset | | Page 101 of 101 |