



Function description:

Pairing:

1: Long press the menu to return ( + ). The indicator light enters the flash state, and the red light flashes quickly until After the indicator light changes to the flashing state, let go, and then the device enters the pairing mode

2: Turn on the Bluetooth of the device, search for the name SPRG1. Click and wait for the automatic connection

Voice function:

1: Press and hold the button to open the voice channel

2: Lift the button and close the voice channel

Infrared Learning:



1: 3 infrared learning keys, custom 1. Custom 2. Custom 3. ()

Learning status If there is no operation, it will go to sleep for about 10 seconds

2: Press and hold the study button long, and the red light of the indicator light changes from long height to slow flash state, indicating that the device is already in the study mode

3: Move the copying end that needs to copy the button to 1-2cm from the top of the learning end, align the infrared tube with each other, and press The button that needs to be copied. The indicator light of the learning station will change from slow flash to flash and then to extinguish, indicating that the learning is completed

Clear Infrared Learning:

1: Long press the volume- () and volume+ () until the indicator light is red and enters the flashing state in the always-on state

If you let go when you are in the state, the indicator light flashes twice and then goes out, and the infrared button for equipment learning will be emptied at this time.

Product specification:

Transmission method: Bluetooth

Number of keys: 16

Transmission distance: 10M

Battery Type: AAA + 2

Product material: ABS plastic + silicone button

Product size: 155 * 38 * 16

Product weight: 47g

FCC Warning Statement

Changes or modifications not expressly approved by the party responsible for compliance could void the user's authority to operate the equipment. This equipment has been tested and found to comply with the limits for a Class B digital device, pursuant to Part 15 of the FCC Rules. These limits are designed to provide reasonable protection against harmful interference in a residential installation. This equipment generates uses and can radiate radio frequency energy and, if not installed and used in accordance with the instructions, may cause harmful interference to radio communications. However, there is no guarantee that interference will not occur in a particular installation. If this equipment does cause harmful interference to radio or television reception, which can be determined by turning the equipment off and on, the user is encouraged to try to correct the interference by one or more of the following measures:

- Reorient or relocate the receiving antenna.
- Increase the separation between the equipment and receiver.
- Connect the equipment into an outlet on a circuit different from that to which the receiver is connected.
- Consult the dealer or an experienced radio/TV technician for help.

This device complies with part 15 of the FCC Rules. Operation is subject to the following two conditions: (1) This device may not cause harmful interference, and

(2) this device must accept any interference received, including interference that may cause undesired operation.

The device has been evaluated to meet general RF exposure requirement. The device can be used in portable exposure condition without restriction.