

## **TEST SETUP PHOTOS**

## for Part 24


Occupied Bandwidth, Conducted Power Measurement, Spurious Emission At Antenna Terminals (+/- 1MHz), Conducted Spurious Emission Measurement Setup





Unil@b Page 2 of 4

Unilab(Shanghai) Co.,Ltd. Report No. : UL15820160629FCC004-5




Frequency Stability Under Temperature & Voltage Variations Setup




Unilab(Shanghai) Co.,Ltd. Report No. : UL15820160629FCC004-5

ERP Test, Radiated Spurious Measurement(30MHz to 1GHz) Setup



Radiated Spurious Measurement (Above 1GHz), EIRP Test Setup



Unilab(Shanghai) Co.,Ltd. Report No.: UL15820160629FCC004-5 Unilab Page 4 of 4

## Zoom-in test setup photo



