## TEST SETUP PHOTO

## 1. Photographs of test setup (13.56 MHz)


1-1.Setup for Radiated Test  $: 30 \sim 1\ 000\ \text{MHz}$ 




[Rear]




1-2.Setup for Radiated Test : Above 1 GHz



[Rear]



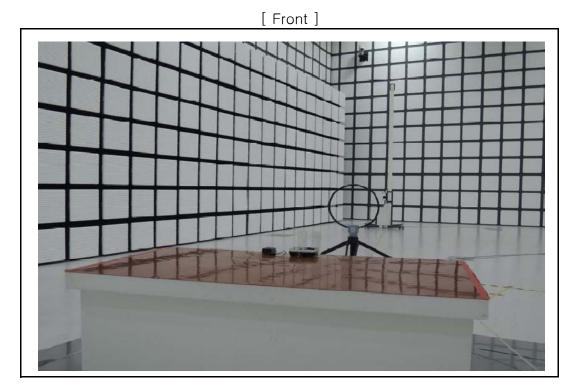
## 1–3.Setup for Conducted Test $: 0.15 \sim 30 \text{ MHz}$



[Rear]



1-4.Setup for Radiated Test  $: 9 \text{ kHz} \sim 30 \text{ MHz}$ 



[Rear]

