

Appendix A. Test Photos

FCC ID: Q87-EA8500 Page No. : A1 of A5





1. Photographs of Conducted Emissions Test Configuration

Test Mode: Mode 3



FRONT VIEW



REAR VIEW

FCC ID: Q87-EA8500 Page No. : A2 of A5





2. Photographs of Radiated Emissions Test Configuration

Test Configuration: $9kHz \sim 30MHz$ / Test Mode: Mode 4



FRONT VIEW




REAR VIEW

FCC ID: Q87-EA8500 Page No. : A3 of A5





Test Configuration: 30MHz~1GHz / Test Mode: Mode 4



FRONT VIEW




REAR VIEW

FCC ID: Q87-EA8500 Page No. : A4 of A5






Test Configuration: Above 1GHz



FRONT VIEW



REAR VIEW

FCC ID: Q87-EA8500 Page No. : A5 of A5