## February 26, 2018

10149- CAD	LTE-FDD (SC-FDMA, 50% RB, 20 MHz, 16-QAM)	x	2.75	67.40	15.78	0.00	150.0	±9.6 %
UND	10.52/101)	Y	2.58	66.55	15,14		150.0	
		Z	2.64	67.28	15.14		150.0	
10150- CAD	LTE-FDD (SC-FDMA, 50% RB, 20 MHz, 64-QAM)	X	2.88	67.47	15.86	0.00	150.0	± 9.6 %
07.40	ST SK STY	Y	2.71	66.66	15.25		150.0	
		Z	2.77	67.39	15.69	11	150.0	
10151- CAD	LTE-TDD (SC-FDMA, 50% RB, 20 MHz, QPSK)	×	4.99	75.67	20.72	3.98	65.0	± 9.6 %
		Y	4.54	74.14	19.94		65.0	-
_		Z	4.82	75.77	20.80		65.0	
10152- CAD	LTE-TDD (SC-FDMA, 50% RB, 20 MHz, 16-QAM)	×	4.45	70.90	18.86	3.98	65.0	± 9.6 %
		Y	4.17	69.87	18.26		65.0	
		Z	4.26	70.67	18.66		65.0	1
10153- CAD	LTE-TDD (SC-FDMA, 50% RB, 20 MHz, 64-QAM)	×	4.79	71.97	19.73	3.98	65.0	± 9.6 %
		Y	4.50	70.99	19.17		65.0	-
		Z	4.61	71.85	19.59		65.0	
10154- CAE	LTE-FDD (SC-FDMA, 50% RB, 10 MHz, QPSK)	x	2.08	69.01	16.23	0.00	150.0	± 9.6 %
		Y	1.85	67.42	15.08	-	150.0	
		Z	1,95	68.66	15.88	-	150.0	
10155- CAE	LTE-FDD (SC-FDMA, 50% RB, 10 MHz, 16-QAM)	×	2.49	68.62	16.01	0.00	150.0	± 9.6 %
		Y	2.26	67.33	15.03		150.0	
		Z	2.38	68.57	15.67		150.0	
10156- CAE	LTE-FDD (SC-FDMA, 50% RB, 5 MHz, QPSK)	x	1.62	68.33	14.75	0.00	150.0	±9.6 %
No.		Y	1.32	65.72	12.82		150.0	
		Z	1.42	67.19	13.63		150.0	
10157- CAE	LTE-FDD (SC-FDMA, 50% RB, 5 MHz, 16-QAM)	×	1.76	66.14	12.77	0.00	150.0	± 9.6 %
		Y	1.47	64.00	11.06		150.0	
		Z	1.47	64.54	11.21		150.0	
10158- CAE	LTE-FDD (SC-FDMA, 50% RB, 10 MHz, 64-QAM)	x	2.64	68.86	16.18	0.00	150.0	± 9.6 %
-		Y	2.41	67.62	15.24		150.0	
		Z	2.52	68.81	15.83		150.0	1
10159- CAE	LTE-FDD (SC-FDMA, 50% RB, 5 MHz, 64-QAM)	X	1.84	66.49	12.98	0.00	150.0	± 9.6 %
0,110		Y	1.52	64.19	11.20		150.0	
		Z	1.52	64.73	11.33		150.0	
10160- CAD	LTE-FDD (SC-FDMA, 50% RB, 15 MHz, QPSK)	×	2.60	68.75	16.31	0.00	150.0	± 9.6 %
		Y	2.41	67.74	15.55		150.0	
		Z	2.47	68.55	16.10		150.0	
10161- CAD	LTE-FDD (SC-FDMA, 50% RB, 15 MHz, 16-QAM)	×	2.76	67.44	15.73	0.00	150.0	± 9.6 %
		Y	2.59	66.58	15.07		150.0	
		Z	2.65	67.35	15.50		150.0	1.00
10162- CAD	LTE-FDD (SC-FDMA, 50% RB, 15 MHz, 64-QAM)	×	2.88	67.68	15.88	0.00	150.0	± 9.6 %
	1947-7 - Stan (7)	Y	2.70	66.83	15.23		150.0	
		Z	2.76	67.62	15.66		150.0	1.2.11-
10166- CAE	LTE-FDD (SC-FDMA, 50% RB, 1.4 MHz, QPSK)	×	3.02	67.96	18.28	3.01	150.0	± 9.6 %
		Y	3.03	68.30	18.53		150.0	
		Z	2.86	67.79	18.34		150.0	
10167- CAE	LTE-FDD (SC-FDMA, 50% RB, 1.4 MHz, 16-QAM)	×	3.42	70.11	18.44	3.01	150.0	± 9.6 %
				the second se			1.0.0	-
OF IL		Y	3.50	70.73	18.75		150.0	

Certificate No: EX3-7494\_Feb18

Page 17 of 39

February 26, 2018

10168- CAE	LTE-FDD (SC-FDMA, 50% RB, 1.4 MHz, 64-QAM)	X	3.80	72,47	19.91	3.01	150.0	± 9.6 %
		Y	3.97	73.52	20.42	-	150.0	
		Z	3.59	72.78	20.23	-	150.0	
10169- CAD	LTE-FDD (SC-FDMA, 1 RB, 20 MHz, QPSK)	x	2.40	66.10	17.40	3.01	150.0	± 9.6 %
		Y	2.46	66.60	17.71		150.0	
		Z	2.33	66.05	17.51	-	150.0	
10170- CAD	LTE-FDD (SC-FDMA, 1 RB, 20 MHz, 16-QAM)	x	2.86	70.22	19.21	3.01	150.0	± 9.6 %
		Y	3.07	71.47	19.80		150.0	
-		Z	2.76	70.55	19.53		150.0	
10171- AAD	LTE-FDD (SC-FDMA, 1 RB, 20 MHz, 64-QAM)	X	2.43	67.02	16.67	3.01	150.0	± 9.6 %
1000000	2. C. 2. C. C. W.	Y	2.55	67.67	16.96		150.0	
_		Z	2.33	67.12	16.84		150.0	
10172- CAD	LTE-TDD (SC-FDMA, 1 RB, 20 MHz, QPSK)	х	3.22	76.35	23.22	6.02	65.0	± 9.6 %
A STOLEY	A MARINE BAR	Y	2.88	74.18	22.38		65.0	
		Z	2.74	74.43	22.80		65.0	
10173- CAD	LTE-TDD (SC-FDMA, 1 RB, 20 MHz, 16-QAM)	X	4.36	80.46	22.94	6.02	65.0	± 9.6 %
- Phillippe		Y	4.63	81.45	23.36		65.0	
		Z	3.93	80.61	23.43		65.0	
10174- CAD	LTE-TDD (SC-FDMA, 1 RB, 20 MHz, 64-QAM)	x	3.95	78.13	21.47	6.02	65.0	± 9.6 %
The second	- concolword	Y	3.58	76.48	20.90		65.0	
		Z	3.41	77.60	21.68		65.0	
10175- CAE	LTE-FDD (SC-FDMA, 1 RB, 10 MHz, QPSK)	×	2.38	65.87	17.19	3.01	150.0	± 9.6 %
	and the second se	Y	2.43	66.33	17.47		150.0	
-		Z	2.30	65.82	17.28		150.0	
10176- CAE	LTE-FDD (SC-FDMA, 1 RB, 10 MHz, 16-QAM)	X	2.86	70.24	19.22	3.01	150.0	± 9.6 %
		Y	3.08	71.50	19.81		150.0	
		Z	2.76	70.57	19.54		150.0	
10177- CAG	LTE-FDD (SC-FDMA, 1 RB, 5 MHz, QPSK)	x	2.39	65.97	17.26	3.01	150.0	± 9.6 %
The Grade and Constant		Y	2.45	66.44	17.54		150.0	
		Z	2.32	65.91	17.35	-	150.0	
10178- CAE	LTE-FDD (SC-FDMA, 1 RB, 5 MHz, 16- QAM)	x	2.85	70.12	19.14	3.01	150.0	± 9.6 %
		Y	3.06	71.36	19.72		150.0	
		Z	2.75	70.47	19.48		150.0	
10179- CAE	LTE-FDD (SC-FDMA, 1 RB, 10 MHz, 64-QAM)	x	2.62	68.53	17.82	3.01	150.0	± 9.6 %
		Y	2.78	69.42	18.23		150.0	
and the second		Z	2.52	68.74	18.07	a marca	150.0	
10180- CAE	LTE-FDD (SC-FDMA, 1 RB, 5 MHz, 64- QAM)	x	2.43	66.99	16.64	3.01	150.0	± 9.6 %
		Y	2.55	67.64	16.93	I.	150.0	
		Z	2.33	67.10	16.82		150.0	
10181- CAD	LTE-FDD (SC-FDMA, 1 RB, 15 MHz, QPSK)	X	2.39	65.96	17.25	3.01	150.0	±9.6 %
_		Y	2.44	66.43	17.54		150.0	-
		Z	2.31	65.90	17.34	- wanter	150.0	
10182- CAD	LTE-FDD (SC-FDMA, 1 RB, 15 MHz, 16-QAM)	x	2.84	70.10	19.13	3.01	150.0	± 9.6 %
		Y	3.05	71.33	19.71		150.0	
		Z	2.75	70.45	19.47	in anna i d	150.0	
10183- AAC	LTE-FDD (SC-FDMA, 1 RB, 15 MHz, 64-QAM)	x	2.43	66.97	16.63	3.01	150.0	± 9,6 %
		Y	2.55	67.62	16.92		150.0	

Certificate No: EX3-7494\_Feb18

Page 18 of 39

February 26, 2018

10184- CAD	LTE-FDD (SC-FDMA, 1 RB, 3 MHz, QPSK)	x	2.39	65.99	17.27	3.01	150.0	±9.6 %
		Y	2.45	66.47	17.56		150.0	
		Z	2.32	65.93	17.36		150.0	
10185- CAD	LTE-FDD (SC-FDMA, 1 RB, 3 MHz, 16- QAM)	x	2.85	70.16	19.17	3.01	150.0	± 9.6 %
0/10	Montry	Y	3.07	71.40	19.75		150.0	-
		Z	2.76	70.51	19.50		150.0	
10186-	LTE-FDD (SC-FDMA, 1 RB, 3 MHz, 64-	X	2.44	67.02	16.66	3.01	150.0	±9.6 %
AAD	QAM)	1000	237.04	210,8253	Construction of the	5.01	102230751	1 3.0 %
		Y	2.56	67.67	16.95		150.0	
		Z	2.33	67.13	16.84		150.0	-
10187- CAE	LTE-FDD (SC-FDMA, 1 RB, 1.4 MHz, QPSK)	×	2.40	66.06	17.35	3.01	150.0	± 9.6 %
		Y	2.46	66,54	17.64		150.0	
		Z	2.33	66.01	17.45	1	150.0	
10188- CAE	LTE-FDD (SC-FDMA, 1 RB, 1.4 MHz, 16-QAM)	×	2.92	70.63	19.48	3.01	150.0	±9.6 %
		Y	3.15	71.97	20.11		150.0	1
		Z	2.82	70.99	19.83		150.0	S
10189- AAE	LTE-FDD (SC-FDMA, 1 RB, 1.4 MHz, 64-QAM)	×	2.48	67.32	16.90	3.01	150.0	± 9.6 %
		Y	2.60	68.01	17.21		150.0	
		Z	2.37	67.44	17.08		150.0	1
10193- CAC	IEEE 802.11n (HT Greenfield, 6.5 Mbps, BPSK)	x	4.36	66.79	16.12	0.00	150.0	± 9.6 %
	an arry	Y	4.24	66.43	15.86		150.0	
		Z	4.25	66.88	16.06		150.0	-
10194- CAC	IEEE 802.11n (HT Greenfield, 39 Mbps, 16-QAM)	x	4.50	67.02	16.25	0.00	150.0	± 9.6 %
ono	To spring	Y	4.38	66.66	16.00		150.0	
		Z	4.38	67.06	16.19		150.0	-
10195- CAC	IEEE 802.11n (HT Greenfield, 65 Mbps, 64-QAM)	X	4.53	67.04	16.27	0.00	150.0	±9.6 %
ono	so service and	Y	4.41	66.68	16.02		150.0	
_		Z	4.40	67.05	16.19		150.0	
10196- CAC	IEEE 802.11n (HT Mixed, 6.5 Mbps, BPSK)	X	4.34	66.79	16.11	0.00	150.0	±9.6 %
ONO	0.00)	Y	4.22	66.42	15.84		150.0	
		Z	4.23	66.84	16.03		150.0	
10197- CAC	IEEE 802.11n (HT Mixed, 39 Mbps, 16- QAM)	X	4.51	67.03	16.26	0.00	150.0	± 9.6 %
UNU	(CONVI)	Y	4.38	66.66	16.01		150.0	
		Z	4.38	67.05	16.19		150.0	-
10198- CAC	IEEE 802.11n (HT Mixed, 65 Mbps, 64- QAM)	X	4.53	67.04	16.27	0.00	150.0	± 9.6 %
0110		Y	4.40	66.67	16.02	-	150.0	
		Z	4.39	67.04	16.19		150.0	-
10219- CAC	IEEE 802.11n (HT Mixed, 7.2 Mbps, BPSK)	X	4.30	66.83	16.08	0.00	150.0	± 9.6 %
0110	an arry	Y	4.17	66.45	15.81		150.0	
_		Z	4.19	66.90	16.01		150.0	
10220-	IEEE 802.11n (HT Mixed, 43.3 Mbps, 16-	X	4.13	66.99	16.24	0.00	150.0	± 9.6 %
CAC	QAM)	100	CONTRACT.	1355959	C. NORSE AND	0.00		1 0.0 %
	and the second se	Y	4.38	66.63	16.00	-	150.0	
10221-	IEEE 802.11n (HT Mixed, 72.2 Mbps, 64-	Z X	4.37	67.02 66.98	16.18 16.26	0.00	150.0 150.0	± 9.6 %
CAC	QAM)		1.10	00.00	40.04		450.0	
_		Y	4.42	66.63	16.01	_	150.0	
10000	1777 000 44- 0 17 1	Z	4.41	67.00	16.19	0.00	150.0	
10222- CAC	IEEE 802.11n (HT Mixed, 15 Mbps, BPSK)	×	4.91	67.06	16.39	0.00	150.0	± 9.6 %
		Y	4.81	66.75	16.20		150.0	
		Z	4.81	67.01	16.35		150.0	

Certificate No: EX3-7494\_Feb18

Page 19 of 39

February 26, 2018

10223- CAC	IEEE 802.11n (HT Mixed, 90 Mbps, 16- QAM)	X	5.18	67.25	16.50	0.00	150.0	±9.6 %
		Y	5.07	66.94	16.31		150.0	
		Z	5.03	67,10	16.40		150.0	
10224- CAC	IEEE 802.11n (HT Mixed, 150 Mbps, 64- QAM)	X	4.95	67.17	16.38	0.00	150.0	± 9.6 %
		Y	4.85	66.86	16.19		150.0	
		Z	4.85	67.15	16.34			
10005						0.00	150.0	
10225- CAB	UMTS-FDD (HSPA+)	×	2.64	66.25	14.92	0.00	150.0	± 9.6 %
		Y	2.47	65.44	14.20	_	150.0	
-		Z	2.51	66.11	14.44		150.0	
10226- CAA	LTE-TDD (SC-FDMA, 1 RB, 1.4 MHz, 16-QAM)	X	4.57	81.37	23.38	6.02	65.0	± 9.6 %
		Y	4.90	82.52	23.85		65.0	
		Z	4.15	81.66	23.92		65.0	
10227- CAA	LTE-TDD (SC-FDMA, 1 RB, 1.4 MHz, 64-QAM)	X	4.60	80.57	22.40	6.02	65.0	± 9.6 %
energy u	to the second	Y	4.89	81.58	22.82		65.0	
		z	4.14	80.85	22.92		65.0	
10228-	LTE-TDD (SC-FDMA, 1 RB, 1.4 MHz,	X	3.35	77.29	23.65	6.02	65.0	± 9.6 %
CAA	QPSK)		_			0.02		1 3.0 %
		Y	3.36	77.54	23.87		65.0	-
		Z	2.92	75.79	23.43		65.0	Homes
10229- CAB	LTE-TDD (SC-FDMA, 1 RB, 3 MHz, 16- QAM)	X	4.39	80.55	22.98	6.02	65.0	± 9.6 %
		Y	4.67	81.55	23.40		65.0	
		Z	3.96	80.71	23.47	1	65.0	
10230- CAB	LTE-TDD (SC-FDMA, 1 RB, 3 MHz, 64- QAM)	X	4.37	79.68	21.99	6.02	65.0	±9.6 %
provide second		Y	4.61	80.55	22.37		65.0	
		Z	3.91	79.81	22.46		65.0	-
10231- CAB	LTE-TDD (SC-FDMA, 1 RB, 3 MHz, QPSK)	X	3.26	76.70	23.33	6.02	65.0	±9.6 %
unu	ar on	Y	3.26	76.88	23.51		65.0	
				and the second se	and the second se		the second s	
10000		Z	2.84	75.20	23.10	0.00	65.0	
10232- CAD	LTE-TDD (SC-FDMA, 1 RB, 5 MHz, 16- QAM)	×	4.39	80.53	22.98	6.02	65.0	±9.6 %
		Y	4.66	81.53	23.40		65.0	
and the second second		Z	3.96	80.69	23.47		65.0	
10233- CAD	LTE-TDD (SC-FDMA, 1 RB, 5 MHz, 64- QAM)	X	4.36	79.65	21.99	6.02	65.0	± 9.6 %
		Y	4.60	80.51	22.36		65.0	
		Z	3.89	79.77	22.44		65.0	
10234- CAD	LTE-TDD (SC-FDMA, 1 RB, 5 MHz, QPSK)	X	3.19	76.23	23.02	6.02	65.0	± 9.6 %
- 2.395.		Y	3.18	76.36	23.17		65.0	-
		Z	2.78	74.77	22.80		65.0	
10235- CAD	LTE-TDD (SC-FDMA, 1 RB, 10 MHz, 16-QAM)	X	4.38	80.55	22.98	6.02	65.0	±9.6 %
UNU	TST SO SITI	Y	4.66	81.55	23.41		65.0	
_		and the second s				-		-
10000	1 TE TOD /00 EDMA 4 DD 40 MI	Z	3.96	80.70	23.48	6.00	65.0	+0.0.00
10236- CAD	LTE-TDD (SC-FDMA, 1 RB, 10 MHz, 64-QAM)	x	4.40	79.78	22.03	6.02	65.0	± 9.6 %
		Y	4.64	80.65	22.40		65.0	
	the second s	Z	3.94	79.92	22.49		65.0	
10237- CAD	LTE-TDD (SC-FDMA, 1 RB, 10 MHz, QPSK)	X	3.25	76.71	23.34	6.02	65.0	±9.6 %
		Y	3.26	76.89	23.52		65.0	
		Z	2.83	75.20	23.10		65.0	
10238- CAD	LTE-TDD (SC-FDMA, 1 RB, 15 MHz, 16-QAM)	X	4.37	80.51	22.96	6.02	65.0	± 9.6 %
UAD	IMTNOMUT	V	1.05	91.50	23.39		65.0	-
		Y Z	4.65	81.50 80.66	23.39		65.0	
					124 644			

Certificate No: EX3-7494\_Feb18

Page 20 of 39

February 26, 2018

10239- CAD	LTE-TDD (SC-FDMA, 1 RB, 15 MHz, 64-QAM)	x	4.34	79.61	21.97	6.02	65.0	± 9.6 %
		Y	4.58	80.47	22.35		65.0	1
		Z	3.88	79.72	22.43		65.0	1 1 1 1 1 1
10240- CAD	LTE-TDD (SC-FDMA, 1 RB, 15 MHz, QPSK)	X	3.25	76.69	23.33	6.02	65.0	± 9.6 %
		Y	3.25	76.87	23.51		65.0	
	The second se	Z	2.83	75.19	23.10		65.0	-
10241-	LTE-TDD (SC-FDMA, 50% RB, 1.4 MHz,	X	5.67	76.94	23.64	6.98	65.0	± 9.6 %
CAA	16-QAM)	100	5220	0.515.0	CLOSED WILL	0.00	1013161	1 3.0 %
		Y	5.73	77.33	23.85		65.0	-
		Z	5.41	77.63	24.19	20.00	65.0	
10242- CAA	LTE-TDD (SC-FDMA, 50% RB, 1.4 MHz, 64-QAM)	x	5.51	76.48	23.38	6.98	65.0	± 9.6 %
		Y	5.15	75.22	22.87		65.0	
	And the second sec	Z	5.17	76.81	23.79	-	65.0	5
10243- CAA	LTE-TDD (SC-FDMA, 50% RB, 1.4 MHz, QPSK)	x	4.66	73.35	22.88	6.98	65.0	± 9.6 %
		Y	4.37	72.03	22.31		65.0	
		Z	4.40	73.35	23.12		65.0	
10244- CAB	LTE-TDD (SC-FDMA, 50% RB, 3 MHz, 16-QAM)	×	2.90	67.06	13.06	3.98	65.0	± 9.6 %
		Y	2.71	66.26	12.47		65.0	
		Z	2.39	65.15	11.38	10.0	65.0	
10245- CAB	LTE-TDD (SC-FDMA, 50% RB, 3 MHz, 64-QAM)	X	2.85	66.61	12.78	3.98	65.0	± 9.6 %
UND	04-02-141)	Y	2.68	65.84	12.20	_	65.0	-
		Z	2.36	64.77	11.12		65.0	-
10246- CAB	LTE-TDD (SC-FDMA, 50% RB, 3 MHz, QPSK)	X	3.01	71.40	15.89	3.98	65.0	± 9.6 %
UND	ar ory	Y	2.36	67.99	13.82		65.0	8
		Z	2.41	68.64	13.94		65.0	-
10247- CAD	LTE-TDD (SC-FDMA, 50% RB, 5 MHz, 16-QAM)	X	3.36	69.51	15.75	3.98	65.0	± 9.6 %
CAD	10-024(M)	Y	2.95	67.61	14.45		65.0	-
		Z	2.97	68.07	14.43		65.0	
10010	LTE-TDD (SC-FDMA, 50% RB, 5 MHz,		3.34			2.00		+0.0.0/
10248- CAD	64-QAM)	×	100000	68.90	15.44	3.98	65.0	± 9.6 %
		Y	2.95	67.15	14.22	_	65.0	
		Z	2.92	67.38	14.07		65.0	1
10249- CAD	LTE-TDD (SC-FDMA, 50% RB, 5 MHz, QPSK)	X	4.26	76.83	19.56	3.98	65.0	± 9.6 %
	1041 - X	Y	3.47	73.55	17.79		65.0	
		Z	3.81	75.50	18.55		65.0	
10250- CAD	LTE-TDD (SC-FDMA, 50% RB, 10 MHz, 16-QAM)	×	4.36	73.05	19.62	3.98	65.0	± 9.6 %
in the second		Y	4.02	71.77	18.85		65.0	
		Z	4.18	72.90	19.29		65.0	1
10251- CAD	LTE-TDD (SC-FDMA, 50% RB, 10 MHz, 64-QAM)	X	4.16	70.97	18.24	3.98	65.0	± 9.6 %
	101000000000000000000000000000000000000	Y	3.84	69.74	17.45		65.0	
		Z	3.91	70.51	17.72		65.0	
10252- CAD	LTE-TDD (SC-FDMA, 50% RB, 10 MHz, QPSK)	X	4.83	77.80	21.42	3.98	65.0	± 9.6 %
		Y	4.26	75.76	20.36		65.0	
		Z	4.64	77.86	21.33	-	65.0	
10253- CAD	LTE-TDD (SC-FDMA, 50% RB, 15 MHz, 16-QAM)	×	4.40	70.58	18.61	3.98	65.0	± 9.6 %
UTLC .	and writing	Y	4.13	69.58	18.00		65.0	
_		Z	4.13	70.40	18.37	-	65.0	-
10254-	LTE-TDD (SC-FDMA, 50% RB, 15 MHz,	X	4.22	71.50	19.34	3.98	65.0	± 9.6 %
CAD	64-QAM)		7.0460			5.50		1 3.0 %
		Y	4.41	70.53	18.77		65.0	-
		Z	4.51	71.38	19.13		65.0	1

Certificate No: EX3-7494\_Feb18

Page 21 of 39

## February 26, 2018

10255- CAD	LTE-TDD (SC-FDMA, 50% RB, 15 MHz, QPSK)	×	4.76	74.95	20.56	3.98	65.0	± 9.6 %
0.00		Y	4.35	73.52	19.81		65.0	
		Z	4.59	75.06	20.58		65.0	
10256- CAA	LTE-TDD (SC-FDMA, 100% RB, 1.4 MHz, 16-QAM)	X	2.08	63.27	9.80	3.98	65.0	± 9.6 %
		Y	1.95	62.60	9.21		65.0	
		Z	1.70	61.73	8.15		65.0	-
10257-	LTE-TDD (SC-FDMA, 100% RB, 1.4	X	2.07	62.91	9.50	3.98	65.0	± 9.6 %
CAA	MHz, 64-QAM)	Y	1.94	62.29	8.92	-	65.0	-
		Z	1.69	61.46	7.88		65.0	-
10258- CAA	LTE-TDD (SC-FDMA, 100% RB, 1.4 MHz, QPSK)	X	2.01	65.63	11.91	3.98	65.0	± 9.6 %
Considering of		Y	1.65	63.35	10.17		65.0	
		Z	1.59	63.25	9.83	-	65.0	
10259- CAB	LTE-TDD (SC-FDMA, 100% RB, 3 MHz, 16-QAM)	X	3.78	71.05	17.26	3.98	65.0	± 9.6 %
		Y	3.37	69.33	16.13		65.0	-
		z	3.46	70.13	16.31	-	65.0	
10260-	LTE-TDD (SC-FDMA, 100% RB, 3 MHz,	X	3.81	70.78	17.12	3.98	65.0	± 9.6 %
CAB	64-QAM)		_			0.00		1.3.0 %
_		Y	3.41	69.12	16.02		65.0	
10004	1 TE TOD (00 EDMA 400% DD 01%)	Z	3.48	69.84	and the second se	2.00	65.0	1000
10261- CAB	LTE-TDD (SC-FDMA, 100% RB, 3 MHz, QPSK)	X	4.32	76.55	20.03	3.98	65.0	± 9.6 %
		Y	3.68	73.97	18.61	_	65.0	-
	returned water working the set of the	Z	4.03	75.96	19.43	-	65.0	-
10262- CAD	LTE-TDD (SC-FDMA, 100% RB, 5 MHz, 16-QAM)	X	4.35	72.98	19.56	3.98	65.0	± 9.6 %
		Y	4.00	71.69	18.79		65.0	-
		Z	4.16	72.81	19.23	100.000	65.0	
10263- CAD	LTE-TDD (SC-FDMA, 100% RB, 5 MHz, 64-QAM)	X	4.15	70.95	18.23	3.98	65.0	±9.6 %
		Y	3.83	69.72	17.45		65.0	
		Z	3.90	70.49	17.72		65.0	
10264- CAD	LTE-TDD (SC-FDMA, 100% RB, 5 MHz, QPSK)	X	4.78	77.59	21.30	3.98	65.0	±9.6 %
	and the off	Y	4.21	75.55	20.24	-	65.0	
		Z	4,59	77.63	21.21	_	65.0	
10265- CAD	LTE-TDD (SC-FDMA, 100% RB, 10 MHz, 16-QAM)	X	4.45	70.90	18.87	3.98	65.0	±9.6 %
ono.	Mile, Ioserini	Y	4.17	69.87	18.27		65.0	
		Z	4.26	70.67	18.67		65.0	
10266- CAD	LTE-TDD (SC-FDMA, 100% RB, 10 MHz, 64-QAM)	X	4.79	71.96	19.72	3.98	65.0	± 9.6 %
		Y	4.50	70.98	19.16		65.0	
_		Z	4.60	71.84	19.58		65.0	
10267- CAD	LTE-TDD (SC-FDMA, 100% RB, 10 MHz, QPSK)	X	4.98	75.63	20.70	3.98	65.0	±9.6 %
	and the second s	Y	4.53	74.10	19.92		65.0	
		z	4.81	75.72	20.78		65.0	
10268- CAD	LTE-TDD (SC-FDMA, 100% RB, 15 MHz, 16-QAM)	X	5.11	71.08	19.43	3.98	65.0	± 9.6 %
we that	the set of	Y	4.84	70.20	18.97	-	65.0	
_		Z	4.92	70.93	19.36		65.0	
10269- CAD	LTE-TDD (SC-FDMA, 100% RB, 15 MHz, 64-QAM)	X	5.13	70.76	19.32	3.98	65.0	± 9.6 %
unu	minited Onesterning	Y	4.87	69.92	18.86	_	65.0	
		Z	4.07	70.66	19.25	_	65.0	-
10270-	LTE-TDD (SC-FDMA, 100% RB, 15	X	5.11	73.33	19.25	3.98	65.0	±9.6 %
CAD	MHz, QPSK)	13:50	SREENCA	- 10586302	Concernal.	0.00	10056862	2 510 70
_		Y	4.76	72.19	19.29		65.0	
		Z	4.96	73.43	19.98		65.0	

Certificate No: EX3-7494\_Feb18

Page 22 of 39

February 26, 2018

10274- CAB	UMTS-FDD (HSUPA, Subtest 5, 3GPP Rel8.10)	x	2.48	66.86	14.99	0.00	150.0	± 9.6 %
		Y	2.30	65.90	14.17		150.0	-
		Z	2.37	66.79	14.57		150.0	
10275- CAB	UMTS-FDD (HSUPA, Subtest 5, 3GPP Rel8.4)	×	1.53	68.05	15.40	0.00	150.0	±9.6 %
		Y	1.32	66.12	13.91		150.0	-
		Z	1.45	67.75	14.99		150.0	-
10277- CAA	PHS (QPSK)	x	1.30	58.93	4.20	9.03	50.0	± 9.6 %
		Y	1.32	58.56	3.87		50.0	
		Z	1.18	58.32	3.49		50.0	
10278- CAA	PHS (QPSK, BW 884MHz, Rolloff 0.5)	x	2.49	64.91	10.26	9.03	50.0	±9.6 %
2201-20		Y	2.32	63,55	9.26		50.0	
		Z	2.17	63.27	8.86		50.0	
10279- CAA	PHS (QPSK, BW 884MHz, Rolloff 0.38)	×	2.57	65.18	10.47	9.03	50.0	± 9.6 %
		Y	2.38	63.76	9.44		50.0	
		Z	2.22	63.44	9.03	-	50.0	
10290- AAB	CDMA2000, RC1, SO55, Full Rate	×	1.01	65.74	11.23	0.00	150.0	± 9.6 %
CALCULATE		Y	0.67	61.70	8.06		150.0	
		Z	0.69	62.65	8.67	_	150.0	
10291- AAB	CDMA2000, RC3, SO55, Full Rate	×	0.64	64.08	10.26	0.00	150.0	± 9.6 %
1997-941		Y	0.41	60.32	6.85		150.0	
		Z	0.48	61.84	8.06		150.0	
10292- AAB	CDMA2000, RC3, SO32, Full Rate	×	0.93	69,17	13.09	0.00	150.0	± 9.6 %
000000		Y	0.46	61.72	7.96		150.0	
		Z	0.63	65.19	10.18	-	150.0	
10293- AAB	CDMA2000, RC3, SO3, Full Rate	×	2.58	81.84	18.38	0.00	150.0	± 9.6 %
		Y	0.61	64.42	9.84		150.0	
		Z	1.45	74.16	14.40		150.0	
10295- AAB	CDMA2000, RC1, SO3, 1/8th Rate 25 fr.	×	16.38	93.11	24.71	9.03	50.0	± 9.6 %
		Y	16.06	90.60	23.14		50.0	_
		Z	41.75	104.48	26.91		50.0	
10297- AAC	LTE-FDD (SC-FDMA, 50% RB, 20 MHz, QPSK)	x	2.56	69.49	16.58	0.00	150.0	± 9.6 %
20000-1	Contract with	Y	2.33	68.15	15.68		150.0	
		Z	2.43	69.17	16.39		150.0	
10298- AAC	LTE-FDD (SC-FDMA, 50% RB, 3 MHz, QPSK)	x	1.18	65.35	11.77	0.00	150.0	± 9.6 %
		Y	0.89	62.40	9.35		150.0	
		Z	0.90	63.00	9.64	-	150.0	
10299- AAC	LTE-FDD (SC-FDMA, 50% RB, 3 MHz, 16-QAM)	×	1.36	63.05	9.42	0.00	150.0	± 9.6 %
		Y	1.26	62.26	8.62		150.0	
		Z	1.05	61.24	7.54		150.0	
10300- AAC	LTE-FDD (SC-FDMA, 50% RB, 3 MHz, 64-QAM)	×	1.15	60.99	7.59	0.00	150.0	± 9.6 %
		Y	1.07	60.46	6.94		150.0	
		Z	0.89	59.75	5.99		150.0	
10301- AAA	IEEE 802.16e WIMAX (29:18, 5ms, 10MHz, QPSK, PUSC)	x	4.25	64.73	16.86	4.17	50.0	±9.6 %
	and the second se	Y	4.21	64.78	16.74		50.0	
		Z	4.10	64.79	16.69		50.0	
10302- AAA	IEEE 802.16e WIMAX (29:18, 5ms, 10MHz, QPSK, PUSC, 3 CTRL symbols)	x	4.74	65.43	17.63	4.96	50.0	± 9.6 %
	and and a second s	V	4.66	65.24	17.38		50.0	
		Y	4.00	03.24	17,00		0.06	

Certificate No: EX3-7494\_Feb18

February 26, 20	. 2010
-----------------	--------

10303- AAA	IEEE 802.16e WIMAX (31:15, 5ms, 10MHz, 64QAM, PUSC)	X	4.49	65.00	17.39	4.96	50.0	± 9.6 %
		Y	4.44	65.13	17.34		50.0	
		Z	4.36	65.13	17.21		50.0	
10304- AAA	IEEE 802.16e WIMAX (29:18, 5ms, 10MHz, 64QAM, PUSC)	X	4.34	65.04	16.98	4.17	50.0	± 9.6 %
una a onte-		Y	4.25	64.81	16.70		50.0	
		Z	4.21	65.16	16.81		50.0	
10305- AAA	IEEE 802.16e WiMAX (31:15, 10ms, 10MHz, 64QAM, PUSC, 15 symbols)	X	3.71	65.40	17.85	6.02	35.0	± 9.6 %
	10mm (2, 040/m, 1 000, 10 symbols)	Y	3.72	65.71	17.67	-	35.0	-
		Z	3.59	65.50	17.36		35.0	
10306- AAA	IEEE 802.16e WIMAX (29:18, 10ms, 10MHz, 64QAM, PUSC, 18 symbols)	X	4.14	65.15	17.96	6.02	35.0	± 9.6 %
10.0.0	Tominiz, orde in, i doo, to symboly	Y	4.12	65.33	17.82		35.0	
_		z	4.02	65.33	17.66		35.0	
10307-	IEEE 802.16e WiMAX (29:18, 10ms,	X	4.01	65.07	17.81	6.02	35.0	± 9.6 %
AAA	10MHz, QPSK, PUSC, 18 symbols)					0.02		1 9.0 %
_		Y	3.99	65.26	17.66		35.0	
10000		Z	3.89	65.22	17.49		35.0	
10308- AAA	IEEE 802.16e WiMAX (29:18, 10ms, 10MHz, 16QAM, PUSC)	X	3.97	65.21	17.93	6.02	35.0	± 9.6 %
_		Y	3.96	65.42	17.79		35.0	1.00
		Z	3.86	65.37	17.62		35.0	
10309- AAA	IEEE 802.16e WIMAX (29:18, 10ms, 10MHz, 16QAM, AMC 2x3, 18 symbols)	×	4.16	65.22	18.05	6.02	35.0	±9.6 %
		Y	4.14	65.39	17.90		35.0	
	And a second	Z	4.03	65.36	17.74		35.0	
10310- AAA	IEEE 802.16e WIMAX (29:18, 10ms, 10MHz, QPSK, AMC 2x3, 18 symbols)	X	4.09	65.15	17.92	6.02	35.0	± 9.6 %
		Y	4.07	65.35	17.79		35.0	-
		Z	3.97	65.35	17.65		35.0	
10311- AAC	LTE-FDD (SC-FDMA, 100% RB, 15 MHz, QPSK)	X	2.92	68.73	16.23	0.00	150.0	± 9.6 %
		Y	2.68	67.45	15.43		150.0	
		Z	2.78	68.38	16.08		150.0	-
10313-	IDEN 1:3	X	2.23	70.71	15.35	6.99	70.0	±9.6 %
AAA							-	
_		Y	1.69	66.90	13.17		70.0	
		Z	2.30	71.64	15.93	10007-0	70.0	
10314- AAA	IDEN 1:6	x	4.08	80.89	22.31	10.00	30.0	± 9.6 %
		Y	3.04	75.07	19.42		30.0	
		Z	4.65	83.62	23.48		30.0	
10315- AAB	IEEE 802.11b WiFi 2.4 GHz (DSSS, 1 Mbps, 96pc duty cycle)	×	1.04	63.55	14.98	0.17	150.0	±9.6 %
		Y	0.94	62.52	14.02		150.0	
		Z	1.03	63.50	14.81		150.0	Cashe .
10316- AAB	IEEE 802.11g WiFi 2.4 GHz (ERP- OFDM, 6 Mbps, 96pc duty cycle)	×	4.37	66.68	16.19	0.17	150.0	±9.6 %
		Y	4.26	66.34	15.95		150.0	
			4.26	66.72	16.11		150.0	
_		4				0.17	150.0	±9.6 %
	IEEE 802.11a WiFi 5 GHz (OFDM, 6 Mbps, 96pc duty cycle)	Z X	4.37	66.68	16.19	0.17	100.0	1. 27.27.2
	IEEE 802.11a WiFi 5 GHz (OFDM, 6 Mbps, 96pc duty cycle)		4.37	66.68	16.19 15.95	0.17	150.0	. 5.215.95
		X Y	4.37 4.26	66.68 66.34		0.17	150.0	. 2.215 17
10317- AAC 10400- AAD	Mbps, 96pc duty cycle) IEEE 802.11ac WiFi (20MHz, 64-QAM,	×	4.37	66.68	15.95	0.00	CACHER .	
AAC	Mbps, 96pc duty cycle)	X Y Z X	4.37 4.26 4.26 4.46	66.68 66.34 66.72 67.02	15.95 16.11 16.23		150.0 150.0 150.0	± 9.6 %
AAC 10400-	Mbps, 96pc duty cycle) IEEE 802.11ac WiFi (20MHz, 64-QAM,	X Y Z X Y	4.37 4.26 4.26 4.46 4.33	66.68 66.34 66.72 67.02 66.64	15.95 16.11 16.23 15.97		150.0 150.0 150.0 150.0	
AAC 10400- AAD 10401-	Mbps, 96pc duty cycle) IEEE 802.11ac WiFi (20MHz, 64-QAM, 99pc duty cycle) IEEE 802.11ac WiFi (40MHz, 64-QAM,	X Y Z X	4.37 4.26 4.26 4.46	66.68 66.34 66.72 67.02	15.95 16.11 16.23		150.0 150.0 150.0	±9.6 %
AAC 10400- AAD	Mbps, 96pc duty cycle) IEEE 802.11ac WiFi (20MHz, 64-QAM, 99pc duty cycle)	X Y Z X Y Z	4.37 4.26 4.26 4.46 4.33 4.31	66.68 66.34 66.72 67.02 66.64 66.98	15.95 16.11 16.23 15.97 16.13	0.00	150.0 150.0 150.0 150.0 150.0	

Certificate No: EX3-7494\_Feb18

Page 24 of 39

```
February 26, 2018
```

10402- AAD	IEEE 802.11ac WiFi (80MHz, 64-QAM, 99pc duty cycle)	X	5.47	67.39	16.42	0.00	150.0	± 9.6 %
		Y	5.37	67.08	16.25		150.0	
_		Z	5.37	67.35	16.39		150.0	
10403- AAB	CDMA2000 (1xEV-DO, Rev. 0)	X	1.01	65.74	11.23	0.00	115.0	± 9.6 %
		Y	0.67	61.70	8.06		115.0	
		Z	0.69	62.65	8.67		115.0	
10404- AAB	CDMA2000 (1xEV-DO, Rev. A)	×	1.01	65.74	11.23	0.00	115.0	± 9.6 %
		Y	0.67	61.70	8.06	_	115.0	
		Z	0.69	62.65	8.67		115.0	
10406- AAB	CDMA2000, RC3, SO32, SCH0, Full Rate	×	13.40	94.87	22.42	0.00	100.0	±9.6 %
		Y	37.24	104.89	24.38		100.0	
		Z	100.00	114.79	25.79		100.0	
10410- AAD	LTE-TDD (SC-FDMA, 1 RB, 10 MHz, QPSK, UL Subframe=2,3,4,7,8,9, Subframe Conf=4)	×	2.95	79.35	18.40	3.23	80.0	± 9.6 %
		Y	3.69	82.30	19.32		80.0	1
		Z	3.87	84.90	20.56	2220	80.0	
10415- AAA	IEEE 802.11b WiFi 2.4 GHz (DSSS, 1 Mbps, 99pc duty cycle)	x	1.00	63.14	14.62	0.00	150.0	± 9.6 %
		Y	0.91	62.12	13.65		150.0	
	The second s	Z	0.99	63.08	14.44		150.0	
10416- AAA	IEEE 802.11g WiFi 2.4 GHz (ERP- OFDM, 6 Mbps, 99pc duty cycle)	X	4.35	66.77	16.19	0.00	150.0	± 9.6 %
		Y	4.23	66.41	15.93		150.0	
		Z	4.24	66.81	16.11	11111	150.0	
10417- AAB	IEEE 802.11a/h WiFi 5 GHz (OFDM, 6 Mbps, 99pc duty cycle)	×	4.35	66.77	16.19	0.00	150.0	±9.6 %
		Y	4.23	66.41	15.93		150.0	
		Z	4.24	66.81	16.11		150.0	
10418- AAA	IEEE 802.11g WiFi 2.4 GHz (DSSS- OFDM, 6 Mbps, 99pc duty cycle, Long preambule)	x	4.35	66.98	16.25	0.00	150.0	± 9.6 %
		Y	4.23	66.61	15.99	_	150.0	
Contraction of		Z	4.23	67.03	16.19	11100000	150.0	
10419- AAA	IEEE 802.11g WiFi 2.4 GHz (DSSS- OFDM, 6 Mbps, 99pc duty cycle, Short preambule)	x	4.36	66.91	16.23	0.00	150.0	±9.6 %
		Y	4.24	66.55	15.97		150.0	
		Z	4.25	66.96	16.17		150.0	
10422- AAB	IEEE 802.11n (HT Greenfield, 7.2 Mbps, BPSK)	×	4.47	66.89	16.24	0.00	150.0	± 9.6 %
		Y	4,35	66.53	15.99		150.0	
		Z	4.35	66.92	16.18		150.0	-
10423- AAB	IEEE 802.11n (HT Greenfield, 43.3 Mbps, 16-QAM)	×	4.59	67.14	16.33	0.00	150.0	± 9.6 %
	a anna an an tar 1618 an an an an an Arthur	Y	4.47	66.78	16.08		150.0	
		Z	4,46	67.16	16.25		150.0	
10424- AAB	IEEE 802.11n (HT Greenfield, 72.2 Mbps, 64-QAM)	X	4.52	67.09	16,31	0.00	150.0	± 9.6 %
		Y	4.40	66.73	16.05		150.0	
		Z	4.39	67.09	16.23		150.0	
10425- AAB	IEEE 802.11n (HT Greenfield, 15 Mbps, BPSK)	×	5.15	67.27	16.49	0.00	150.0	± 9.6 %
		Y	5.05	66.98	16.31		150.0	1.000
		Z	5.01	67.17	16.41		150.0	
10426- AAB	IEEE 802.11n (HT Greenfield, 90 Mbps, 16-QAM)	×	5.17	67.36	16,53	0.00	150.0	± 9.6 %
	a successful to the second	1.1.1.1	10.00.00	07.40	40.00		470.0	
	and the second se	Y	5.08	67.12	16.38		150.0	

Certificate No: EX3-7494\_Feb18

Page 25 of 39

February 26, 2018

10427- AAB	IEEE 802.11n (HT Greenfield, 150 Mbps, 64-QAM)	X	5.13	67.15	16.42	0.00	150.0	± 9.6 %
		Y	5.03	66.85	16.24		150.0	-
	and the second	Z	5.01	67.11	16.38	_	150.0	
10430- AAB	LTE-FDD (OFDMA, 5 MHz, E-TM 3.1)	×	4.23	72.27	18.34	0.00	150.0	± 9.6 %
		Y	3.99	71.49	17.71		150.0	
	a lost and the second	Z	4.17	72.80	18.15		150.0	-
10431- AAB	LTE-FDD (OFDMA, 10 MHz, E-TM 3.1)	x	3.96	67.36	16.06	0.00	150.0	± 9.6 %
		Y	3.81	66.88	15.67		150.0	
	and the second sec	Z	3.81	67.37	15.87		150.0	
10432- AAB	LTE-FDD (OFDMA, 15 MHz, E-TM 3.1)	x	4.29	67.19	16.23	0.00	150.0	± 9.6 %
		Y	4.15	66.79	15.93		150.0	
_		Z	4.15	67.22	16.13		150.0	
10433- AAB	LTE-FDD (OFDMA, 20 MHz, E-TM 3.1)	×	4.54	67.13	16.33	0.00	150.0	± 9.6 %
		Y	4.42	66.76	16.08		150.0	
		Z	4.41	67.14	16.25	-	150.0	
10434-	W-CDMA (BS Test Model 1, 64 DPCH)	X	4.34	73.15	18.13	0.00	150.0	± 9.6 %
AAA		Y	3.97	71.83	17.20	0.000	150.0	
		Z	4,17	73.19	17.60		150.0	-
10435-	LTE-TDD (SC-FDMA, 1 RB, 20 MHz,	X	2.84	78.74	18.13	3.23	80.0	± 9.6 %
AAC	QPSK, UL Subframe=2,3,4,7,8,9)	Y	3.48	81.45	18.98	3.23	80.0	1 9.0 %
		Z	3.64	83.98	20.20		80.0	
10447- AAB	LTE-FDD (OFDMA, 5 MHz, E-TM 3.1, Clipping 44%)	X	3.20	67.15	14.91	0.00	150.0	± 9.6 %
	Coppose to the	Y	2.99	66.28	14.17		150.0	
_		Ż	2.97	66.77	14.26		150.0	
10448- AAB	LTE-FDD (OFDMA, 10 MHz, E-TM 3.1, Clippin 44%)	x	3.83	67.16	15.94	0.00	150.0	± 9.6 %
A464.05		Y	3.68	66.67	15.55		150.0	
		Z	3.69	67.18	15.75		150.0	
10449- AAB	LTE-FDD (OFDMA, 15 MHz, E-TM 3.1, Cliping 44%)	X	4.13	67.03	16.13	0.00	150.0	±9.6 %
		Y	4.00	66.61	15.83		150.0	
		Z	4.00	67.05	16.03		150.0	
10450- AAB	LTE-FDD (OFDMA, 20 MHz, E-TM 3.1, Clipping 44%)	×	4.34	66.91	16.19	0.00	150.0	± 9.6 %
		Y	4.22	66.53	15.92		150.0	
		Z	4.23	66.92	16,11		150.0	
10451- AAA	W-CDMA (BS Test Model 1, 64 DPCH, Clipping 44%)	×	2,99	66.88	14.14	0.00	150.0	± 9.6 %
	and a state of the second s	Y	2.74	65.78	13.23		150.0	
		Z	2.69	66.07	13.18		150.0	
10456- AAB	IEEE 802.11ac WiFi (160MHz, 64-QAM, 99pc duty cycle)	x	6.06	67.78	16.63	0.00	150.0	±9.6 %
		Y	6.00	67.55	16.51	-	150.0	
		Z	6.07	68.05	16.78		150.0	
10457- AAA	UMTS-FDD (DC-HSDPA)	×	3.71	65.53	15.92	0.00	150.0	± 9.6 %
		Y	3.61	65.20	15.66		150.0	
		Z	3.65	65.68	15.87		150.0	
10458- AAA	CDMA2000 (1xEV-DO, Rev. B, 2 carriers)	×	3.70	71.13	16.64	0.00	150.0	± 9.6 %
		Y	3.25	69.16	15.28	-	150.0	
		Z	3.15	69.17	14.95		150.0	
10459- AAA	CDMA2000 (1xEV-DO, Rev. B, 3 carriers)	×	4.84	69.11	17.84	0.00	150.0	± 9.6 %
		Y	4.69	68.77	17.48		150.0	
		A	4.00	00,11	11-10		150.0	

Certificate No: EX3-7494\_Feb18

Page 26 of 39

```
February 26, 2018
```

10460- AAA	UMTS-FDD (WCDMA, AMR)	x	0.88	68.39	16.07	0.00	150.0	±9.6 %
		Y	0.70	65.56	13.77	-	150.0	
		Z	0.84	67.99	15.62		150.0	-
10461- AAA	LTE-TDD (SC-FDMA, 1 RB, 1.4 MHz, QPSK, UL Subframe=2,3,4,7,8,9)	x	1.57	72.49	16.91	3.29	80.0	± 9.6 %
		Y	2.31	77.86	18.85		80.0	-
_		Z	1.89	76.90	18.97	_	80.0	-
10462-	LTE TOD /CC EDMA 4 DD 4 4 MUS		0.65	60.00	7.36	2.02	80.0	1000
AAA	LTE-TDD (SC-FDMA, 1 RB, 1.4 MHz, 16-QAM, UL Subframe=2,3,4,7,8,9)	×	3870755 L	10001000	142.57.09	3.23		± 9.6 %
		Y	0.67	60.00	7.26		80.0	
		Z	0.57	60.00	7.02		80.0	
10463- AAA	LTE-TDD (SC-FDMA, 1 RB, 1.4 MHz, 64-QAM, UL Subframe=2,3,4,7,8,9)	×	0.67	60.00	6.67	3.23	80.0	± 9.6 %
		Y	0.68	60,00	6.58		80.0	
		Z	0.60	60.00	6.22		80.0	1
10464- AAA	LTE-TDD (SC-FDMA, 1 RB, 3 MHz, QPSK, UL Subframe=2,3,4,7,8,9)	x	1.23	69.24	14.93	3.23	80.0	± 9.6 %
	ar and ac addition claim later	Y	1.59	72.66	16.19		80.0	-
		Z	1.42	72.83	16.69		80.0	
10465	ITE TOD (SC EDMA 4 DD 2 MUL 40				7.28	2.02		+000
10465- AAA	LTE-TDD (SC-FDMA, 1 RB, 3 MHz, 16- QAM, UL Subframe=2,3,4,7,8,9)	×	0.65	60.00		3.23	80.0	± 9.6 %
		Y	0.67	60.00	7.19		80.0	
the state of the s		Z	0.57	60.00	6.95	-	80.0	
10466- AAA	LTE-TDD (SC-FDMA, 1 RB, 3 MHz, 64- QAM, UL Subframe=2,3,4,7,8,9)	X	0.67	60.00	6.62	3.23	80.0	± 9.6 %
	Putty with his a concernence of the concernence of the concernence of the	Y	0.69	60.00	6.54		80.0	
-		Z	0.60	60.00	6.18		80.0	
10467- AAC	LTE-TDD (SC-FDMA, 1 RB, 5 MHz, QPSK, UL Subframe=2.3.4,7,8,9)	X	1.28	69.83	15.22	3.23	80.0	± 9.6 %
		Y	1.71	73.64	16.62		80.0	
_		Z	1.51	73.74	17.10		80.0	
10468- AAC	LTE-TDD (SC-FDMA, 1 RB, 5 MHz, 16- QAM, UL Subframe=2,3,4,7,8,9)	X	0.65	60.00	7.31	3.23	80.0	± 9.6 %
nno	Grun, OC Subirano-2,5,4,7,0,5)	Y	0.66	60.00	7.22		80.0	-
_		Z	0.57				80.0	
10469-	LTE-TDD (SC-FDMA, 1 RB, 5 MHz, 64-	X	0.67	60.00 60.00	6.98 6.62	3.23	80.0	± 9.6 %
AAC	QAM, UL Subframe=2,3,4,7,8,9)		0.00	00.00	0.54	_	00.0	
		Y	0.68	60.00	6.54		80.0	
		Z	0.60	60.00	6.18		80.0	
10470- AAC	LTE-TDD (SC-FDMA, 1 RB, 10 MHz, QPSK, UL Subframe=2,3,4,7,8,9)	x	1.27	69.83	15.21	3.23	80.0	± 9.6 %
0100667		Y	1.71	73.66	16.62		80.0	
		Z	1.50	73.77	17.11		80.0	- C
10471- AAC	LTE-TDD (SC-FDMA, 1 RB, 10 MHz, 16- QAM, UL Subframe=2,3,4,7,8,9)	x	0.65	60.00	7.29	3.23	80.0	± 9.6 %
	over and the second s	Y	0.66	60.00	7.20		80.0	
_		Z	0.57	60.00	6.96		80.0	
10472- AAC	LTE-TDD (SC-FDMA, 1 RB, 10 MHz, 64- QAM, UL Subframe=2,3,4,7,8,9)	X	0.67	60.00	6.60	3.23	80.0	± 9.6 %
1000		Y	0.68	60.00	6.52		80.0	
		Z	0.31	55.91	4.03		80.0	-
10473-	LTE-TDD (SC-FDMA, 1 RB, 15 MHz,	and the second sec		69.80		2.02		+0.0 %
10473- AAC	QPSK, UL Subframe=2,3,4,7,8,9)	X	1.27		15.19	3.23	80.0	± 9.6 %
_		Y	1.70	73.59	16.59		80.0	
		Z	1.50	73.71	17.08		80.0	
10474- AAC	LTE-TDD (SC-FDMA, 1 RB, 15 MHz, 16- QAM, UL Subframe=2,3,4,7,8,9)	x	0.65	60.00	7.29	3.23	80.0	± 9.6 %
		Y	0.66	60.00	7.20		80.0	
		Z	0.57	60.00	6.96	-	80.0	100
10475- AAC	LTE-TDD (SC-FDMA, 1 RB, 15 MHz, 64- QAM, UL Subframe=2,3,4,7,8,9)	x	0.67	60.00	6.60	3.23	80.0	± 9.6 %
	Ser (17) SE WORTON (2,0,7) (10,0)	Y	0.68	60.00	6.52		80.0	-
		Z	0.88	55.90	4.03	_	80.0	

Certificate No: EX3-7494\_Feb18

Page 27 of 39

February 26, 2018

10477-	LTE-TDD (SC-FDMA, 1 RB, 20 MHz, 16-	X	0.65	60.00	7.26	3.23	80.0	±9.6 %
AAC	QAM, UL Subframe=2,3,4,7,8,9)	1000				5.25	-032500	1 9.0 %
		Y	0.66	60.00	7.17		80.0	
	No. of the second se	Z	0.57	60.00	6.93		80.0	-
10478- AAC	LTE-TDD (SC-FDMA, 1 RB, 20 MHz, 64- QAM, UL Subframe=2,3,4,7,8,9)	X	0.67	60.00	6.59	3.23	80.0	± 9.6 %
		Y	0.68	60.00	6.51		80.0	
		Z	0.31	55.89	4.01		80.0	
10479-	LTE-TDD (SC-FDMA, 50% RB, 1.4 MHz,	X	3.24	76.16	18.67	3.23	80.0	± 9.6 %
AAA	QPSK, UL Subframe=2,3,4,7,8,9)	2255	13191-1	182028	199397	3.20	10000	19.0 %
		Y	4.42	80.82	20.23		80.0	
_	the second se	Z	4.39	82.21	20.82		80.0	10
10480- AAA	LTE-TDD (SC-FDMA, 50% RB, 1.4 MHz, 16-QAM, UL Subframe=2,3,4,7,8,9)	X	2.03	66.76	12.73	3.23	80.0	± 9.6 %
		Y	2.05	66.92	12.60		80.0	
		Z	1.85	67.01	12.43		80.0	
10481-	LTE-TDD (SC-FDMA, 50% RB, 1.4 MHz,	X	1.62	63.96	11.04	3.23	80.0	± 9.6 %
AAA	64-QAM, UL Subframe=2,3,4,7,8,9)		7.84					
		Y	1.57	63.66	10.70	-	80.0	
		Z	1.32	63.18	10.24		80.0	
10482- AAA	LTE-TDD (SC-FDMA, 50% RB, 3 MHz, QPSK, UL Subframe=2,3,4,7,8,9)	X	1.53	65.20	12.69	2.23	80.0	± 9.6 %
040400	CONTRACTOR CONTRACTOR CONTRACTOR	Y	1.10	61.56	10.21		80.0	
		Z	1.14	62.42	10.54	_	80.0	
10483-	LTE-TDD (SC-FDMA, 50% RB, 3 MHz,	X	1.45	61.38	9.71	2.23	80.0	± 9.6 %
AAA	16-QAM, UL Subframe=2,3,4,7,8,9)		10.2332411		- Internet	2.20		1 9.0 %
		Y	1.32	60.52	8.97	_	80.0	
		Z	1.16	60.00	8.17		80.0	
10484- AAA	LTE-TDD (SC-FDMA, 50% RB, 3 MHz, 64-QAM, UL Subframe=2,3,4,7,8,9)	X	1.44	61.07	9.53	2.23	80.0	± 9.6 %
Contract Con	the second s	Y	1.32	60.25	8.82		80.0	
		Z	1.19	60.00	8.15	-	80.0	
10485- AAC	LTE-TDD (SC-FDMA, 50% RB, 5 MHz, QPSK, UL Subframe=2,3,4,7,8,9)	X	2.16	69.31	16.02	2.23	80.0	±9.6 %
Mic	GF 5K, 0L Subirane=2,5,4,1,0,3)	Y	1.69	66.06	14.04		80.0	
10100		Z	1.93	68.38	15.12	0.00	80.0	1000
10486- AAC	LTE-TDD (SC-FDMA, 50% RB, 5 MHz, 16-QAM, UL Subframe=2,3,4,7,8,9)	X	2.10	65.45	13.37	2.23	80.0	± 9.6 %
		Y	1.71	62.92	11.64		80.0	
		Z	1.73	63.60	11.80	-	80.0	
10487- AAC	LTE-TDD (SC-FDMA, 50% RB, 5 MHz, 64-QAM, UL Subframe=2,3,4,7,8,9)	X	2.11	65.08	13,16	2.23	80.0	± 9.6 %
MAG	04-02AM, UL SUDITAITIE-2,3,4,7,0,9)	Y	1.72	62.60	11.40		80.0	-
			1.73	62.69	11.49	_	80.0	
		Z	1.73	63.23	11.57	0.00	80.0	
10488- AAC	LTE-TDD (SC-FDMA, 50% RB, 10 MHz, QPSK, UL Subframe=2,3,4,7,8,9)	x	2.58	69.55	17.35	2.23	80.0	±9.6 %
_		Y	2.27	67.73	16.25	100	80.0	
		Z	2.45	69.44	17.18		80.0	
10489- AAC	LTE-TDD (SC-FDMA, 50% RB, 10 MHz, 16-QAM, UL Subframe=2,3,4,7,8,9)	x	2.75	67.17	16.06	2.23	80.0	± 9.6 %
110	15 sectify 52 5000 0000 - 2,0,7,7,0,0)	Y	2.49	65.86	15.18		80.0	
								-
10100		Z	2.63	67.13	15.78	0.00	80.0	10.000
10490- AAC	LTE-TDD (SC-FDMA, 50% RB, 10 MHz, 64-QAM, UL Subframe=2,3,4,7,8,9)	x	2.83	67.06	16.01	2.23	80.0	± 9.6 %
		Y	2.57	65.81	15.15		80.0	
		Z	2.69	66.99	15.69		80.0	
10491- AAC	LTE-TDD (SC-FDMA, 50% RB, 15 MHz, QPSK, UL Subframe=2,3,4,7,8,9)	X	2.92	68.61	17.17	2.23	80.0	± 9.6 %
	an one of our of one ingree of the or of of	Y	2.65	67.28	16.37		80.0	
				and summer international states as forement on				
10100		Z	2.77	68.48	17.08	0.00	80.0	1000
0492-	LTE-TDD (SC-FDMA, 50% RB, 15 MHz,	X	3.13	66.69	16.33	2.23	80.0	± 9.6 %
AAC	16-QAM, UL Subframe=2,3,4,7,8,9)						-	
	16-QAM, UL Subframe=2,3,4,7,8,9)	Y	2.92	65.77	15.72 16.19		80.0 80.0	

Certificate No: EX3-7494\_Feb18

Page 28 of 39

## February 26, 2018

AAC	LTE-TDD (SC-FDMA, 50% RB, 20 MHz, QPSK, UL Subframe=2,3,4,7,8,9) LTE-TDD (SC-FDMA, 50% RB, 20 MHz, 16-QAM, UL Subframe=2,3,4,7,8,9) LTE-TDD (SC-FDMA, 50% RB, 20 MHz, 64-QAM, UL Subframe=2,3,4,7,8,9) LTE-TDD (SC-FDMA, 100% RB, 1.4 MHz, QPSK, UL Subframe=2,3,4,7,8,9) LTE-TDD (SC-FDMA, 100% RB, 1.4 MHz, 16-QAM, UL	Y Z X Y Z X Y Z X Y Z X Y Z Z X	2.99 3.07 3.09 2.78 2.93 3.15 2.94 3.03 3.24 3.03 3.24 3.04 3.12 0.93	65.70 66.59 69.75 68.23 69.54 66.91 65.97 66.87 66.76 65.88 66.74 60.00	15.69 16.12 17.58 16.72 17.51 16.53 15.94 16.43 16.49 15.93 16.39 8.57	2.23 2.23 2.23	80.0 80.0 80.0 80.0 80.0 80.0 80.0 80.0	± 9.6 % ± 9.6 %
AAC 10495- AAC 10496- AAC 10497- AAA 10497- AAA	QPSK, UL Subframe=2,3,4,7,8,9) LTE-TDD (SC-FDMA, 50% RB, 20 MHz, 16-QAM, UL Subframe=2,3,4,7,8,9) LTE-TDD (SC-FDMA, 50% RB, 20 MHz, 64-QAM, UL Subframe=2,3,4,7,8,9) LTE-TDD (SC-FDMA, 100% RB, 1.4 MHz, QPSK, UL Subframe=2,3,4,7,8,9) LTE-TDD (SC-FDMA, 100% RB, 1.4 MHz, 16-QAM, UL	Z X Y Z X Y Z X Y Z X Y Z X Y	3.07 3.09 2.78 2.93 3.15 2.94 3.03 3.24 3.04 3.12 0.93	66.59 69.75 68.23 69.54 66.91 65.97 66.87 66.76 65.88 66.74	16.12 17.58 16.72 17.51 16.53 15.94 16.43 16.49 15.93 16.39	2.23	80.0 80.0 80.0 80.0 80.0 80.0 80.0 80.0	± 9.6 %
AAC 10495- AAC 10496- AAC 10497- AAA 10497- AAA	QPSK, UL Subframe=2,3,4,7,8,9) LTE-TDD (SC-FDMA, 50% RB, 20 MHz, 16-QAM, UL Subframe=2,3,4,7,8,9) LTE-TDD (SC-FDMA, 50% RB, 20 MHz, 64-QAM, UL Subframe=2,3,4,7,8,9) LTE-TDD (SC-FDMA, 100% RB, 1.4 MHz, QPSK, UL Subframe=2,3,4,7,8,9) LTE-TDD (SC-FDMA, 100% RB, 1.4 MHz, 16-QAM, UL	X Y Z X Y Z X Y Z X Y Y	3.09 2.78 2.93 3.15 2.94 3.03 3.24 3.04 3.12 0.93	69.75 68.23 69.54 66.91 65.97 66.87 66.76 65.88 66.74	17.58 16.72 17.51 16.53 15.94 16.43 16.49 15.93 16.39	2.23	80.0 80.0 80.0 80.0 80.0 80.0 80.0 80.0	± 9.6 %
10495- AAC 10496- AAC 10497- AAA 10498-	LTE-TDD (SC-FDMA, 50% RB, 20 MHz, 16-QAM, UL Subframe=2,3,4,7,8,9) LTE-TDD (SC-FDMA, 50% RB, 20 MHz, 64-QAM, UL Subframe=2,3,4,7,8,9) LTE-TDD (SC-FDMA, 100% RB, 1.4 MHz, QPSK, UL Subframe=2,3,4,7,8,9) LTE-TDD (SC-FDMA, 100% RB, 1.4 MHz, 16-QAM, UL	Z Y Z X Y Z X Y	2.93 3.15 2.94 3.03 3.24 3.04 3.12 0.93	69.54 66.91 65.97 66.87 66.76 65.88 66.74	17.51 16.53 15.94 16.43 16.49 15.93 16.39	Declared.	80.0 80.0 80.0 80.0 80.0 80.0	
10496- AAC 10497- AAA 10498-	16-QAM, UL Subframe=2,3,4,7,8,9) LTE-TDD (SC-FDMA, 50% RB, 20 MHz, 64-QAM, UL Subframe=2,3,4,7,8,9) LTE-TDD (SC-FDMA, 100% RB, 1.4 MHz, QPSK, UL Subframe=2,3,4,7,8,9) LTE-TDD (SC-FDMA, 100% RB, 1.4 MHz, 16-QAM, UL	Z Y Z X Y Z X Y	2.93 3.15 2.94 3.03 3.24 3.04 3.12 0.93	69.54 66.91 65.97 66.87 66.76 65.88 66.74	17.51 16.53 15.94 16.43 16.49 15.93 16.39	Declared.	80.0 80.0 80.0 80.0 80.0 80.0	
10496- AAC 10497- AAA 10498-	16-QAM, UL Subframe=2,3,4,7,8,9) LTE-TDD (SC-FDMA, 50% RB, 20 MHz, 64-QAM, UL Subframe=2,3,4,7,8,9) LTE-TDD (SC-FDMA, 100% RB, 1.4 MHz, QPSK, UL Subframe=2,3,4,7,8,9) LTE-TDD (SC-FDMA, 100% RB, 1.4 MHz, 16-QAM, UL	X Y Z X Y Z X Y	3.15 2.94 3.03 3.24 3.04 3.12 0.93	66.91 65.97 66.87 66.76 65.88 66.74	16.53 15.94 16.43 16.49 15.93 16.39	Declared.	80.0 80.0 80.0 80.0	
10496- AAC 10497- AAA 10498-	16-QAM, UL Subframe=2,3,4,7,8,9) LTE-TDD (SC-FDMA, 50% RB, 20 MHz, 64-QAM, UL Subframe=2,3,4,7,8,9) LTE-TDD (SC-FDMA, 100% RB, 1.4 MHz, QPSK, UL Subframe=2,3,4,7,8,9) LTE-TDD (SC-FDMA, 100% RB, 1.4 MHz, 16-QAM, UL	Y Z X Y Z X Y	2.94 3.03 3.24 3.04 3.12 0.93	65.97 66.87 66.76 65.88 66.74	15.94 16.43 16.49 15.93 16.39	Declared.	80.0 80.0 80.0	
AAC 10497- AAA 10498-	64-QAM, UL Subframe=2,3,4,7,8,9) LTE-TDD (SC-FDMA, 100% RB, 1.4 MHz, QPSK, UL Subframe=2,3,4,7,8,9) LTE-TDD (SC-FDMA, 100% RB, 1.4 MHz, 16-QAM, UL	Z X Y Z X Y	3.03 3.24 3.04 3.12 0.93	66.87 66.76 65.88 66.74	16.43 16.49 15.93 16.39	2.23	80.0 80.0	± 9.6 %
AAC 10497- AAA 10498-	64-QAM, UL Subframe=2,3,4,7,8,9) LTE-TDD (SC-FDMA, 100% RB, 1.4 MHz, QPSK, UL Subframe=2,3,4,7,8,9) LTE-TDD (SC-FDMA, 100% RB, 1.4 MHz, 16-QAM, UL	X Y Z X Y	3.24 3.04 3.12 0.93	66.76 65.88 66.74	16.49 15.93 16.39	2.23	80.0	± 9.6 %
AAC 10497- AAA 10498-	64-QAM, UL Subframe=2,3,4,7,8,9) LTE-TDD (SC-FDMA, 100% RB, 1.4 MHz, QPSK, UL Subframe=2,3,4,7,8,9) LTE-TDD (SC-FDMA, 100% RB, 1.4 MHz, 16-QAM, UL	Y Z X Y	3.04 3.12 0.93	65.88 66.74	15.93 16.39	2.23	25/2/52/0	±9.6 %
AAA 10498-	MHz, QPSK, UL Subframe=2,3,4,7,8,9) LTE-TDD (SC-FDMA, 100% RB, 1.4 MHz, 16-QAM, UL	Z X Y	3.12 0.93	66.74	16.39	-	80.0	
AAA 10498-	MHz, QPSK, UL Subframe=2,3,4,7,8,9) LTE-TDD (SC-FDMA, 100% RB, 1.4 MHz, 16-QAM, UL	X Y	0.93					1
AAA 10498-	MHz, QPSK, UL Subframe=2,3,4,7,8,9) LTE-TDD (SC-FDMA, 100% RB, 1.4 MHz, 16-QAM, UL	Y	2012/02/04	60.00	8.57		80.0	
	MHz, 16-QAM, UL		0.00		0.07	2.23	80.0	± 9.6 %
	MHz, 16-QAM, UL		0.90	60.00	7.78		80.0	
	MHz, 16-QAM, UL		0.86	60.00	7.53		80.0	
	Subframe=2,3,4,7,8,9)	x	1.10	60.00	7.25	2.23	80.0	±9.6 %
	566/16/16-2.0,4,7,0,0)	Y	1.08	60.00	6.57		80.0	
		Z	1.05	60.00	6.14		80.0	
10100						0.00		1000
10499- AAA	LTE-TDD (SC-FDMA, 100% RB, 1.4 MHz, 64-QAM, UL Subframe=2,3,4,7,8,9)	×	1.12	60.00	7.08	2.23	80.0	± 9.6 %
		Y	1.11	60.00	6.40		80.0	
		Z	1.08	60.00	5.96		80.0	
10500- AAA	LTE-TDD (SC-FDMA, 100% RB, 3 MHz, QPSK, UL Subframe=2,3,4,7,8,9)	x	2.33	69.42	16.57	2.23	80.0	± 9.6 %
and all all all all all all all all all al		Y	1.93	66.88	15.00	- 10 m - 10	80.0	
		Z	2.16	69.02	16.03		80.0	
10501- AAA	LTE-TDD (SC-FDMA, 100% RB, 3 MHz, 16-QAM, UL Subframe=2,3,4,7,8,9)	x	2.42	66.55	14.60	2.23	80.0	± 9.6 %
		Y	2.06	64.46	13.19		80.0	
		Z	2.16	65.57	13.59		80.0	
10502- AAA	LTE-TDD (SC-FDMA, 100% RB, 3 MHz, 64-QAM, UL Subframe=2,3,4,7,8,9)	X	2.46	66.38	14.43	2.23	80.0	± 9.6 %
And a state of the		Y	2.09	64.32	13.03		80.0	
		Z	2.17	65.33	13.38		80.0	
10503- AAC	LTE-TDD (SC-FDMA, 100% RB, 5 MHz, QPSK, UL Subframe=2,3,4,7,8,9)	x	2.55	69.37	17.25	2.23	80.0	± 9.6 %
		Y	2.24	67.56	16.15	-	80.0	
		Z	2.42	69.25	17.08		80.0	
10504- AAC	LTE-TDD (SC-FDMA, 100% RB, 5 MHz, 16-QAM, UL Subframe≈2,3,4,7,8,9)	X	2.73	67.07	16.00	2.23	80.0	± 9.6 %
	Contraction of the Design of the Contract of t	Y	2.48	65.76	15,11		80.0	
		Z	2.61	67.02	15.71		80.0	
10505- AAC	LTE-TDD (SC-FDMA, 100% RB, 5 MHz, 64-QAM, UL Subframe=2,3,4,7,8,9)	x	2.82	66.97	15.95	2.23	80.0	± 9.6 %
		Y	2.56	65.72	15.09		80.0	
		Z	2.68	66.89	15.62		80.0	
10505	LTE-TDD (SC-FDMA, 100% RB, 10		3.07	69.63	17.51	2.22	80.0	+06%
10506- AAC	MHz, QPSK, UL Subframe=2,3,4,7,8,9)	X				2.23	and and	± 9.6 %
			2.76	68.11	16.65		80.0	
		Z	2.91	69.41	17.44		80.0	
10507- AAC	LTE-TDD (SC-FDMA, 100% RB, 10 MHz, 16-QAM, UL Subframe=2,3,4,7,8,9)	×	3.14	66.85	16.49	2.23	80.0	±9.6 %
		Y	2.93	65.91	15.90		80.0	
		Z	3.02	66.81	16.39		80.0	

Certificate No: EX3-7494\_Feb18

Page 29 of 39

# February 26, 2018

10508- AAC	LTE-TDD (SC-FDMA, 100% RB, 10 MHz, 64-QAM, UL Subframe=2,3,4,7,8,9)	x	3.23	66.69	16.44	2.23	80.0	±9.6 %
	1 / / / / / / / / / / / / / / / / / / /	Y	3.03	65.82	15.89		80.0	
		Z	3.11	66.67	16.35		80.0	
10509- AAC	LTE-TDD (SC-FDMA, 100% RB, 15 MHz, QPSK, UL Subframe=2,3,4,7,8,9)	x	3.52	68.96	17.25	2.23	80.0	± 9.6 %
		Y	3.24	67.75	16.57		80.0	
		Z	3.37	68.79	17.22		80.0	
10510- AAC	LTE-TDD (SC-FDMA, 100% RB, 15 MHz, 16-QAM, UL Subframe=2,3,4,7,8,9)	x	3.62	66.72	16.61	2.23	80.0	± 9.6 %
		Y	3.43	65.94	16.15		80.0	
		Z	3.50	66.61	16.55		80.0	
10511- AAC	LTE-TDD (SC-FDMA, 100% RB, 15 MHz, 64-QAM, UL Subframe=2,3,4,7,8,9)	x	3.70	66.58	16.58	2.23	80.0	± 9.6 %
	and the second	Y	3.51	65.85	16.14		80.0	
		Z	3.58	66.51	16.52		80.0	
10512- AAC	LTE-TDD (SC-FDMA, 100% RB, 20 MHz, QPSK, UL Subframe=2,3,4,7,8,9)	x	3.56	70.02	17.57	2.23	80.0	± 9.6 %
		Y	3.23	68.54	16.78		80.0	
		Z	3.39	69.70	17.50		80.0	
10513- AAC	LTE-TDD (SC-FDMA, 100% RB, 20 MHz, 16-QAM, UL Subframe=2,3,4,7,8,9)	x	3.50	66.80	16.66	2.23	80.0	±9.6 %
		Y	3.31	65.98	16.18		80.0	
		Z	3.39	66.65	16.59		80.0	
10514- AAC	LTE-TDD (SC-FDMA, 100% RB, 20 MHz, 64-QAM, UL Subframe=2,3,4,7,8,9)	x	3.56	66.53	16.58	2.23	80.0	± 9.6 %
		Y	3.38	65.75	16.13		80.0	
		Z	3.45	66.40	16.52		80.0	
10515- AAA	IEEE 802.11b WiFi 2.4 GHz (DSSS, 2 Mbps, 99pc duty cycle)	X	0.96	63.31	14.68	0.00	150.0	±9.6 %
000000	and share the transformation of the	Y	0.87	62.23	13.64		150.0	
		Z	0.95	63.24	14.49		150.0	
10516- AAA	IEEE 802.11b WiFi 2.4 GHz (DSSS, 5.5 Mbps, 99pc duty cycle)	x	0.59	70.32	17,28	0.00	150.0	±9.6 %
		Y	0.43	66.45	13.92		150.0	
		Z	0.56	69.40	16.67		150.0	
10517- AAA	IEEE 802.11b WiFi 2.4 GHz (DSSS, 11 Mbps, 99pc duty cycle)	x	0.81	65.09	15.27	0.00	150.0	±9.6 %
		Y	0.69	63.42	13.73		150.0	
		Z	0.79	64.83	14.98		150.0	
10518- AAB	IEEE 802.11a/h WiFi 5 GHz (OFDM, 9 Mbps, 99pc duty cycle)	X	4.34	66.88	16.18	0.00	150.0	±9.6 %
		Y	4.22	66.51	15.92		150.0	
		Z	4.23	66.93	16.12		150.0	
10519- AAB	IEEE 802.11a/h WiFi 5 GHz (OFDM, 12 Mbps, 99pc duty cycle)	x	4.48	67.04	16.27	0.00	150.0	±9.6 %
		Y	4.36	66.68	16.01		150.0	
(and the second		Z	4.35	67.07	16.19	- anne	150.0	
10520- AAB	IEEE 802.11a/h WiFi 5 GHz (OFDM, 18 Mbps, 99pc duty cycle)	x	4.34	66.97	16.18	0.00	150.0	± 9.6 %
		Y	4.22	66.59	15.92		150.0	
		Z	4.22	66.99	16.11		150.0	
10521- AAB	IEEE 802.11a/h WiFi 5 GHz (OFDM, 24 Mbps, 99pc duty cycle)	×	4.28	66.94	16.16	0.00	150.0	±9.6 %
		Y	4.15	66.54	15.89		150.0	
		Z	4.15	66.93	16.07		150.0	
10522- AAB	IEEE 802.11a/h WiFI 5 GHz (OFDM, 36 Mbps, 99pc duty cycle)	X	4.32	67.05	16.25	0.00	150.0	± 9.6 %
		Y	4.19	66.65	15.97		150.0	
		Z	4.18	66.98	16.13		150.0	

Certificate No: EX3-7494\_Feb18

Page 30 of 39

## February 26, 2018

10523- AAB	IEEE 802.11a/h WiFi 5 GHz (OFDM, 48 Mbps, 99pc duty cycle)	X	4.26	67.08	16.19	0.00	150.0	± 9.6 %
1.54 MT	and a second	Y	4.13	66.69	15.91		150.0	
		Z	4.15	67.15	16.14		150.0	
10524- AAB	IEEE 802.11a/h WiFi 5 GHz (OFDM, 54 Mbps, 99pc duty cycle)	X	4.28	67.03	16.25	0.00	150.0	± 9.6 %
		Y	4.15	66.64	15.98		150.0	
		Z	4.14	67.03	16.17		150.0	-
10525- AAB	IEEE 802.11ac WiFi (20MHz, MCS0, 99pc duty cycle)	×	4.31	66.15	15.88	0.00	150.0	± 9.6 %
		Y	4.19	65.75	15.61		150.0	
-		Z	4.20	66.20	15.83		150.0	
10526- AAB	IEEE 802.11ac WiFi (20MHz, MCS1, 99pc duty cycle)	×	4.43	66.41	15.99	0.00	150.0	± 9.6 %
		Y	4.30	66.01	15.72	-	150.0	
		Z	4.30	66.42	15.92		150.0	
10527- AAB	IEEE 802.11ac WiFi (20MHz, MCS2, 99pc duty cycle)	x	4.36	66.39	15.93	0.00	150.0	± 9.6 %
	1 66 1	Y	4.23	65.97	15.65	_	150.0	
		Z	4.24	66.40	15.86		150.0	-
10528- AAB	IEEE 802.11ac WiFi (20MHz, MCS3, 99pc duty cycle)	x	4.38	66.40	15.96	0.00	150.0	± 9.6 %
		Y	4.25	65.99	15.69		150.0	
		Z	4.25	66.41	15.89		150.0	
10529- AAB	IEEE 802.11ac WiFi (20MHz, MCS4, 99pc duty cycle)	×	4.38	66.40	15.96	0.00	150.0	± 9.6 %
		Y	4.25	65.99	15.69	-	150.0	
		Z	4.25	66.41	15.89		150.0	
10531- AAB	IEEE 802.11ac WiFi (20MHz, MCS6, 99pc duty cycle)	X	4.34	66.42	15.94	0.00	150.0	± 9.6 %
		Y	4.21	65.99	15.65		150.0	
		Z	4.20	66.38	15.85		150.0	
10532- AAB	IEEE 802.11ac WiFi (20MHz, MCS7, 99pc duty cycle)	X	4.23	66.28	15.87	0.00	150.0	± 9.6 %
		Y	4.09	65.84	15.58		150.0	
		Z	4.10	66.26	15.79		150.0	
10533- AAB	IEEE 802.11ac WiFi (20MHz, MCS8, 99pc duty cycle)	X	4.38	66.48	15.97	0.00	150.0	± 9.6 %
	1. In 0. 12 v.	Y	4.25	66.07	15.69		150.0	
		Z	4.25	66.50	15.90		150.0	
10534- AAB	IEEE 802.11ac WiFi (40MHz, MCS0, 99pc duty cycle)	X	4.94	66.38	16.03	0.00	150.0	± 9.6 %
		Y	4.83	66.04	15.82		150.0	
		Z	4.83	66.34	15.98		150.0	
10535- AAB	IEEE 802.11ac WiFi (40MHz, MCS1, 99pc duty cycle)	X	4.98	66.50	16.09	0.00	150.0	± 9.6 %
1725-03	and the stand of the	Y	4.87	66.15	15.88		150.0	
		Z	4.85	66.43	16.03		150.0	
10536- AAB	IEEE 802.11ac WiFi (40MHz, MCS2, 99pc duty cycle)	X	4.87	66.51	16.07	0.00	150.0	± 9.6 %
		Y	4.76	66.13	15.84		150.0	
		Z	4.75	66.43	16.01		150.0	
10537-	IEEE 802.11ac WiFi (40MHz, MCS3,	X	4.94	66.51	16.07	0.00	150.0	± 9.6 %
AAB	99pc duty cycle)	1.11	4.00	00.40	45.00		400.0	-
_		Y	4.83	66.19	15.88		150.0	
10000		Z	4.83	66.50	16.04	0.00	150.0	10.00
10538- AAB	IEEE 802.11ac WiFi (40MHz, MCS4, 99pc duty cycle)	×	5.00	66.46	16.08	0.00	150.0	± 9.6 %
		Y	4.89	66.12	15.88		150.0	
		Z	4.87	66.39	16.02		150.0	
10540- AAB	IEEE 802.11ac WiFi (40MHz, MCS6, 99pc duty cycle)	×	4.93	66.42	16.08	0.00	150.0	± 9.6 %
		Y	4.82	66.06	15.87		150.0	
		Z	4.81	66.35	16.02		150.0	

Certificate No: EX3-7494\_Feb18

Page 31 of 39

February 26, 2018

10541- AAB	IEEE 802.11ac WiFi (40MHz, MCS7, 99pc duty cycle)	×	4.92	66.35	16.03	0.00	150.0	± 9.6 %
	10 10 10 10 10 10 10 10 10 10 10 10 10 1	Y	4.81	65.99	15.82		150.0	-
		Z	4.81	66.31	15.98	2	150.0	-
10542- AAB	IEEE 802.11ac WiFi (40MHz, MCS8, 99pc duty cycle)	×	5.07	66.45	16.09	0.00	150.0	± 9.6 %
	sopo dal ofoiof	Y	4.96	66.11	15.90		150.0	
		Z	4.95	66.40	16.04		150.0	-
10543-	IEEE 802.11ac WiFi (40MHz, MCS9,	X	5.15	66.53	16.16	0.00	150.0	± 9.6 %
AAB	99pc duty cycle)		a grad desta			0.00	E LICOLT	19.0 %
_		Y	5.05	66.25	16.00	_	150.0	
10511	1000 000 11 1100 000 11000	Z	5.03	66.51	16.13		150.0	
10544- AAB	IEEE 802.11ac WiFi (80MHz, MCS0, 99pc duty cycle)	×	5.29	66.46	16.02	0.00	150.0	± 9.6 %
		Y	5.19	66.11	15.83		150.0	
		Z	5.19	66.38	15.97		150.0	1
10545- AAB	IEEE 802.11ac WiFi (80MHz, MCS1, 99pc duty cycle)	×	5.46	66.89	16.19	0.00	150.0	±9.6 %
THE REPORT		Y	5.37	66.61	16.04		150.0	
		Z	5.35	66.81	16.15		150.0	
10546- AAB	IEEE 802.11ac WiFi (80MHz, MCS2, 99pc duty cycle)	×	5.32	66.57	16.05	0.00	150.0	± 9.6 %
- F. M.		Y	5.22	66.23	15.86		150.0	
		Z	5.22	66.48	15.99	-	150.0	-
10547-	IEEE 802.11ac WiFi (80MHz, MCS3,	X	5.40	66.70	16.10	0.00	150.0	± 9.6 %
AAB	99pc duty cycle)					0.00		10.0 %
_		Y	5.32	66.42	15.95	_	150.0	
		Z	5.33	66.71	16.11		150.0	
10548- AAB	IEEE 802.11ac WiFi (80MHz, MCS4, 99pc duty cycle)	×	5.53	67.27	16.37	0.00	150.0	± 9.6 %
		Y	5.44	66.98	16.21		150.0	
		Z	5.38	67.07	16.27		150.0	
10550- AAB	IEEE 802.11ac WiFi (80MHz, MCS6, 99pc duty cycle)	×	5.38	66.78	16.16	0.00	150.0	± 9.6 %
		Y	5.31	66.53	16.02		150.0	
		Z	5.31	66.81	16.17		150.0	
10551- AAB	IEEE 802.11ac WiFi (80MHz, MCS7, 99pc duty cycle)	×	5.31	66.54	16.01	0.00	150.0	± 9.6 %
1 11 11.2	sope any eyerey	Y	5.20	66.17	15.81		150.0	
		Z	5.19	66.41	15.94		150.0	
10552- AAB	IEEE 802.11ac WiFi (80MHz, MCS8, 99pc duty cycle)	X	5.30	66.58	16.03	0.00	150.0	± 9.6 %
-MD	sope daty cycle)	Y	5.19	66.23	15.83	-	150.0	
_		Z	5.20	66.53	15.99		150.0	
10553- AAB	IEEE 802.11ac WiFi (80MHz, MCS9, 99pc duty cycle)	X	5.35	66.52	16.03	0.00	150.0	± 9.6 %
1010	sops duly of duly	Y	5.24	66.17	15.83		150.0	
		Z	5.24	66.44	15.97		150.0	
10554- AAC	IEEE 802.11ac WiFi (160MHz, MCS0, 99pc duty cycle)	X	5.71	66.79	16.10	0.00	150.0	± 9.6 %
AND .	sopo duty cycles	Y	5.62	66.47	15.93		150.0	
			the second s					
IOFFF		Z	5.63	66.70	16.05	0.00	150.0	1000
10555- AAC	IEEE 802.11ac WiFi (160MHz, MCS1, 99pc duty cycle)	X	5.80	67.00	16.19	0.00	150.0	± 9.6 %
		Y	5.71	66.69	16.02		150.0	
	and a second sec	Z	5.70	66.87	16.12		150.0	
10556- AAC	IEEE 802.11ac WiFi (160MHz, MCS2, 99pc duty cycle)	×	5.84	67.12	16.24	0.00	150.0	±9.6 %
		Y	5.76	66.85	16.09		150.0	
		Z	5.75	67.04	16.20		150.0	
10557- AAC	IEEE 802.11ac WiFI (160MHz, MCS3, 99pc duty cycle)	X	5.79	66.99	16.19	0.00	150.0	± 9.6 %
nno -	sopo unty cycle)	Y	5.70	66.66	16.02		150.0	-
		Z	5.70	66.88	16.02		150.0	
			- T / I I		113.14		100.0	

Certificate No: EX3-7494\_Feb18

## February 26, 2018

10558- AAC	IEEE 802.11ac WiFi (160MHz, MCS4, 99pc duty cycle)	X	5.80	67.03	16.23	0.00	150.0	± 9.6 %
	Continued of Addition	Y	5.69	66.67	16.04		150.0	
		Z	5.67	66.84	16.13		150.0	
10560- AAC	IEEE 802.11ac WiFi (160MHz, MCS6, 99pc duty cycle)	x	5.82	66.97	16.24	0.00	150.0	± 9.6 %
		Y	5.72	66.63	16.06		150.0	
		Z	5.71	66.83	16.16		150.0	
10561- AAC	IEEE 802.11ac WiFi (160MHz, MCS7, 99pc duty cycle)	X	5.76	66.95	16.26	0.00	150.0	± 9.6 %
		Y	5.66	66.63	16.09		150.0	
		Z	5.65	66.81	16.18		150.0	-
10562- AAC	IEEE 802.11ac WiFi (160MHz, MCS8, 99pc duty cycle)	x	5.80	67.11	16.34	0.00	150.0	± 9.6 %
		Y	5.70	66.75	16.15		150.0	
		Z	5.68	66.93	16.24		150.0	
10563- AAC	IEEE 802.11ac WiFi (160MHz, MCS9, 99pc duty cycle)	x	5.91	67.11	16.30	0.00	150.0	± 9.6 %
	1. Mar Conta-st.	Y	5,83	66.82	16.15		150.0	1
		Z	5.80	66.98	16.24	C	150.0	
10564- AAA	IEEE 802.11g WiFi 2.4 GHz (DSSS- OFDM, 9 Mbps, 99pc duty cycle)	×	4.65	66.88	16.30	0.46	150.0	± 9.6 %
		Y	4.54	66.54	16.07		150.0	1
		Z	4.53	66.91	16.24		150.0	1.000
10565- AAA	IEEE 802.11g WiFi 2.4 GHz (DSSS- OFDM, 12 Mbps, 99pc duty cycle)	×	4.85	67.29	16.62	0.46	150.0	± 9.6 %
		Y	4.73	66.97	16.40		150.0	
		Z	4.71	67.32	16.56		150.0	
10566- AAA	IEEE 802.11g WiFi 2.4 GHz (DSSS- OFDM, 18 Mbps, 99pc duty cycle)	×	4.68	67.10	16.42	0.46	150.0	± 9.6 %
		Y	4.56	66.75	16.18		150.0	
		Z	4.55	67.11	16.35		150.0	
10567- AAA	IEEE 802.11g WiFi 2.4 GHz (DSSS- OFDM, 24 Mbps, 99pc duty cycle)	x	4.72	67.51	16.80	0.46	150.0	± 9.6 %
	the second of the second data second	Y	4.60	67.16	16.57		150.0	
		Z	4.59	67.52	16.75		150.0	
10568- AAA	IEEE 802.11g WiFi 2.4 GHz (DSSS- OFDM, 36 Mbps, 99pc duty cycle)	×	4.57	66.80	16.14	0.46	150.0	± 9.6 %
		Y	4.45	66.43	15.88		150.0	1
		Z	4.42	66.71	16.01		150.0	
10569- AAA	IEEE 802.11g WiFi 2.4 GHz (DSSS- OFDM, 48 Mbps, 99pc duty cycle)	×	4.71	67,75	16.95	0.46	150.0	± 9.6 %
		Y	4.59	67.42	16.73		150.0	
		Z	4.60	67.83	16.93		150.0	1.1.1
10570- AAA	IEEE 802.11g WiFi 2.4 GHz (DSSS- OFDM, 54 Mbps, 99pc duty cycle)	x	4.71	67.51	16.83	0.46	150.0	± 9.6 %
100	a second and the second s	Y	4.59	67.18	16.60		150.0	
		Z	4.57	67.54	16.78		150.0	-
10571- AAA	IEEE 802.11b WiFi 2.4 GHz (DSSS, 1 Mbps, 90pc duty cycle)	x	1.08	63.64	15.05	0.46	130.0	± 9.6 %
S. 10		Y	0.98	62.63	14.12		130.0	
		Z	1.06	63.58	14.89		130.0	1.
10572- AAA	IEEE 802.11b WiFi 2.4 GHz (DSSS, 2 Mbps, 90pc duty cycle)	x	1.08	64.13	15.38	0.46	130.0	± 9.6 %
		Y	0.98	63.05	14.41		130.0	
		Z	1.07	64.06	15.22	-	130.0	1
10573- AAA	IEEE 802.11b WiFi 2.4 GHz (DSSS, 5.5 Mbps, 90pc duty cycle)	x	1.08	77.41	20.56	0.46	130.0	± 9.6 %
		Y	0.73	71.46	16,79		130.0	
		Z	0.99	75.97	19.89		130.0	
10574- AAA	IEEE 802.11b WiFi 2.4 GHz (DSSS, 11 Mbps, 90pc duty cycle)	×	1.10	68.88	18.01	0.46	130.0	± 9.6 %
		Y	0.95	66.93	16.52		130.0	

Certificate No: EX3-7494\_Feb18

Page 33 of 39

## February 26, 2018

10575- AAA	IEEE 802.11g WiFi 2.4 GHz (DSSS- OFDM, 6 Mbps, 90pc duty cycle)	X	4.42	66.59	16.28	0.46	130.0	± 9.6 %
	and the second	Y	4.31	66.26	16.05		130.0	
		Z	4.30	66.63	16.21		130.0	
10576- AAA	IEEE 802.11g WiFi 2.4 GHz (DSSS- OFDM, 9 Mbps, 90pc duty cycle)	X	4.45	66.80	16.37	0.46	130.0	± 9.6 %
	ar ann a mapar aspa and a para	Y	4.34	66.48	16,14		130.0	
		Z	4.33	66.87	16.32		130.0	
10577-	IEEE 802.11g WiFi 2.4 GHz (DSSS-	X	4.61	67.03		0.46		+0.00
AAA	OFDM, 12 Mbps, 90pc duty cycle)	200			16.52	0.40	130.0	± 9.6 %
_		Y	4.49	66.71	16.29		130.0	
		Z	4.48	67.07	16.45		130.0	
10578- AAA	IEEE 802.11g WiFi 2.4 GHz (DSSS- OFDM, 18 Mbps, 90pc duty cycle)	X	4.51	67.18	16.63	0.46	130.0	±9.6 %
		Y	4.40	66.85	16.40		130.0	-
	warmen and an and a second second	Z	4.39	67.23	16.57		130.0	
10579- AAA	IEEE 802.11g WiFi 2.4 GHz (DSSS- OFDM, 24 Mbps, 90pc duty cycle)	X	4.26	66.33	15.85	0.46	130.0	±9.6 %
		Y	4.14	65.96	15.59		130.0	
		Z	4.13	66.29	15.75		130.0	
10580-	IEEE 802.11g WiFi 2.4 GHz (DSSS-	X	4.29	66.37	15.87	0.46	130.0	± 9.6 %
AAA	OFDM, 36 Mbps, 90pc duty cycle)	100	10000	1.1.1.1.1.1.1.1	in relievi	stasone -		
		Y	4.17	66.01	15.60		130.0	
	terrest and the second second second	Z	4.14	66.28	15.72		130.0	1 million
10581- AAA	IEEE 802.11g WiFi 2.4 GHz (DSSS- OFDM, 48 Mbps, 90pc duty cycle)	X	4.43	67.26	16.60	0.46	130.0	± 9.6 %
		Y	4.31	66.92	16.36		130.0	1
		Z	4.31	67.34	16.57		130.0	
10582- AAA	IEEE 802.11g WiFi 2.4 GHz (DSSS- OFDM, 54 Mbps, 90pc duty cycle)	X	4.19	66.09	15.63	0.46	130.0	±9.6 %
	or one, or more, sope day cycley	Y	4.07	65.73	15.36		130.0	
		Z	4.05	66.04	15.51		130.0	
10583- AAB	IEEE 802.11a/h WiFi 5 GHz (OFDM, 6 Mbps, 90pc duty cycle)	X	4.42	66.59	16.28	0.46	130.0	± 9.6 %
	mops, sope duty cycle)	Y	4.31	66.26	16.05		130.0	
		Z	4.30	66.63	16.21		130.0	
10501						0.40		± 9.6 %
10584- AAB	IEEE 802.11a/h WiFi 5 GHz (OFDM, 9 Mbps, 90pc duty cycle)	x	4.45	66.80	16.37	0.46	130.0	19.0 %
_		Y	4.34	66.48	16,14		130.0	
	A COMPANY AND A	Z	4.33	66.87	16.32		130.0	
10585- AAB	IEEE 802.11a/h WiFi 5 GHz (OFDM, 12 Mbps, 90pc duty cycle)	X	4.61	67.03	16.52	0.46	130.0	±9.6 %
		Y	4.49	66.71	16.29		130.0	0
		Z	4.48	67.07	16,45		130.0	
10586- AAB	IEEE 802.11a/h WiFi 5 GHz (OFDM, 18 Mbps, 90pc duty cycle)	X	4.51	67.18	16.63	0.46	130.0	±9.6 %
		Y	4.40	66.85	16.40		130.0	
		Z	4.39	67.23	16.57	-	130.0	
10587- AAB	IEEE 802.11a/h WiFi 5 GHz (OFDM, 24 Mbps, 90pc duty cycle)	X	4.26	66.33	15.85	0.46	130.0	± 9.6 %
	maket asks and along	Y	4.14	65.96	15.59		130.0	
		Z	4.13	66.29	15.75		130.0	
10588-	IEEE 802.11a/h WiFi 5 GHz (OFDM, 36	X	4.13	66.37	15.87	0.46	130.0	±9.6 %
AAB	Mbps, 90pc duty cycle)	1561	1 529-06201	1922020	15.60	0.40	C.C.C.C.C.C.	1 0.0 %
		Y	4.17	66.01	and the second se		130.0	-
	the second se	Z	4.14	66.28	15.72	0.10	130.0	
	the second se	X	4.43	67.26	16.60	0.46	130.0	±9.6 %
	IEEE 802.11a/h WiFi 5 GHz (OFDM, 48 Mbps, 90pc duty cycle)			-			and the second second	
		Y	4.31	66.92	16.36		130.0	
10589- AAB			4.31	66.92 67.34	16.36 16.57		130.0 130.0	
AAB 10590-	Mbps, 90pc duty cycle) IEEE 802.11a/h WiFi 5 GHz (OFDM, 54	Y				0.46		±9.6 %
AAB	Mbps, 90pc duty cycle)	Y Z	4.31	67,34	16.57	0.46	130.0	±9.6 %

Certificate No: EX3-7494\_Feb18

Page 34 of 39

## February 26, 2018

10591- AAB	IEEE 802.11n (HT Mixed, 20MHz, MCS0, 90pc duty cycle)	X	4.58	66.69	16.41	0.46	130.0	± 9.6 %
	Contraction of the contraction o	Y	4.47	66.39	16.20		130.0	
		Z	4.47	66.76	16.36		130.0	
10592- AAB	IEEE 802.11n (HT Mixed, 20MHz, MCS1, 90pc duty cycle)	X	4.69	66.97	16.53	0.46	130.0	±9.6 %
	moon, sope and ofoiof	Y	4.58	66.66	16.32		130.0	
		Z	4.56	67.00	16.47		130.0	
10593-	IEEE 802.11n (HT Mixed, 20MHz,	X	4.61	66.84	16.38	0.46	130.0	±9.6 %
AAB	MCS2, 90pc duty cycle)	1,252	100307	Statistics.	1929222	0.40	383032	1 9.0 %
		Y	4.49	66.52	16.16		130.0	
		Z	4.48	66.87	16.32		130.0	
10594- AAB	IEEE 802.11n (HT Mixed, 20MHz, MCS3, 90pc duty cycle)	×	4.66	67.02	16.56	0.46	130.0	± 9.6 %
		Y	4.55	66.71	16.34		130.0	
		Z	4.54	67.06	16.50		130.0	1000
10595- AAB	IEEE 802.11n (HT Mixed, 20MHz, MCS4, 90pc duty cycle)	X	4.63	67.00	16.46	0.46	130.0	± 9.6 %
		Y	4.51	66.68	16.25		130.0	
	the second s	Z	4.50	67.04	16.41	1	130.0	
10596- AAB	IEEE 802.11n (HT Mixed, 20MHz, MCS5, 90pc duty cycle)	×	4.56	66.95	16.45	0.46	130.0	± 9.6 %
2000	and the second se	Y	4.44	66.62	16.22		130.0	
	Sector and the sector of the sector	Z	4.42	66.95	16.38		130.0	
10597- AAB	IEEE 802.11n (HT Mixed, 20MHz, MCS6, 90pc duty cycle)	×	4.51	66.82	16.30	0.46	130.0	± 9.6 %
		Y	4.39	66.48	16.06		130.0	
		Z	4.38	66.82	16.22		130.0	-
10598- AAB	IEEE 802.11n (HT Mixed, 20MHz, MCS7, 90pc duty cycle)	x	4,51	67.06	16.58	0.46	130.0	± 9.6 %
	moor, sope day eyes	Y	4.39	66.73	16.35		130.0	
	1.73	Z	4.39	67.10	16.52		130.0	
10599- AAB	IEEE 802.11n (HT Mixed, 40MHz, MCS0, 90pc duty cycle)	×	5.26	67.16	16.67	0.46	130.0	± 9.6 %
	mood, dopo daty cycler	Y	5.19	66.95	16.55		130.0	
		Z	5.18	67.23	16.69	-	130.0	-
10600- AAB	IEEE 802.11n (HT Mixed, 40MHz, MCS1, 90pc duty cycle)	X	5.35	67.49	16.81	0.46	130.0	± 9.6 %
MAD	MOST, SOPE duty cycle)	Y	5.29	67.35	16.72	-	130.0	
		Z	5.23	67.44	16.76	-	130.0	
10601- AAB	IEEE 802.11n (HT Mixed, 40MHz, MCS2, 90pc duty cycle)	X	5.26	67.29	16.73	0.46	130.0	± 9.6 %
MMD	MC32, SODE duty Cycle)	Y	5.19	67.12	16.62		130.0	
		Z	5.20	67.45	16.79		130.0	-
10602- AAB	IEEE 802.11n (HT Mixed, 40MHz, MCS3, 90pc duty cycle)	X	5.35	67.29	16.64	0.46	130.0	± 9.6 %
- mu	mood, sope daily cycle)	Y	5.27	67.10	16.53	-	130.0	-
-	1	Z	5.22	67.10	16.59		130.0	-
10603- AAB	IEEE 802.11n (HT Mixed, 40MHz, MCS4, 90pc duty cycle)	X	5.42	67.60	16.94	0.46	130.0	± 9.6 %
-MD	incon, sope daily cycles	Y	5.33	67.37	16.81		130.0	-
-		Z	5.26	67.44	16.84		130.0	
10604-	IEEE 802.11n (HT Mixed, 40MHz,	X	5.29	67.44	16.71	0.46	130.0	± 9.6 %
AAB	MCS5, 90pc duty cycle)		1000000		and the second s	0.40	114545 VAD	1 3.0 %
		Y	5.19	66.89	16.54		130.0	-
10005		Z	5.14	67.01	16.59	0.10	130.0	1000
10605- AAB	IEEE 802.11n (HT Mixed, 40MHz, MCS6, 90pc duty cycle)	×	5.34	67.34	16.78	0.46	130.0	± 9.6 %
	The second	Y	5.26	67.13	16.66		130.0	
		Z	5.20	67.25	16.72		130.0	
10606- AAB	IEEE 802.11n (HT Mixed, 40MHz, MCS7, 90pc duty cycle)	×	5.14	66.81	16.37	0.46	130.0	± 9.6 %
		Y	5.06	66.62	16.25		130.0	
		Z	5.05	66.87	16.38		130.0	

Certificate No: EX3-7494\_Feb18

Page 35 of 39

## February 26, 2018

10607- AAB	IEEE 802.11ac WiFi (20MHz, MCS0, 90pc duty cycle)	×	4.43	66.05	16.06	0.46	130.0	± 9.6 %
D-2- 53		Y	4.31	65.70	15.83		130.0	
		Z	4.32	66.12	16.02		130.0	
10608- AAB	IEEE 802.11ac WiFi (20MHz, MCS1, 90pc duty cycle)	X	4.56	66.36	16.20	0.46	130.0	± 9.6 %
		Y	4.44	66.01	15.97		130.0	-
		Z	4.43	66.38	16,15	-	130.0	
10609- AAB	IEEE 802.11ac WiFi (20MHz, MCS2, 90pc duty cycle)	×	4.46	66.19	16.02	0.46	130.0	± 9.6 %
Accolution .		Y	4.34	65.83	15,77		130.0	
		Z	4.33	66.21	15.96		130.0	
10610- AAB	IEEE 802.11ac WiFi (20MHz, MCS3, 90pc duty cycle)	×	4.51	66.37	16.19	0.46	130.0	± 9.6 %
		Y	4.39	66.01	15.96		130.0	
		Z	4.38	66.40	16.14		130.0	
10611- AAB	IEEE 802.11ac WiFi (20MHz, MCS4, 90pc duty cycle)	×	4.42	66.15	16.03	0.46	130.0	± 9.6 %
		Y	4.30	65.79	15.79		130.0	
-		Z	4.29	66.16	15.97	- contract	130.0	- Income
10612- AAB	IEEE 802.11ac WiFi (20MHz, MCS5, 90pc duty cycle)	×	4.41	66.27	16.06	0.46	130.0	± 9.6 %
		Y	4.28	65.89	15.81		130.0	
	and the second s	Z	4.26	66.23	15.98		130.0	
10613- AAB	IEEE 802.11ac WiFi (20MHz, MCS6, 90pc duty cycle)	X	4.40	66.08	15.90	0.46	130.0	± 9.6 %
		Y	4.28	65.70	15.65		130.0	1
		Z	4.26	66.05	15.81		130.0	
10614- AAB	IEEE 802.11ac WiFi (20MHz, MCS7, 90pc duty cycle)	X	4.38	66.33	16.17	0.46	130.0	± 9.6 %
		Y	4.25	65.95	15.92		130.0	-
		Z	4.25	66.33	16.10		130.0	
10615- AAB	IEEE 802.11ac WiFi (20MHz, MCS8, 90pc duty cycle)	×	4.41	65.98	15.79	0.46	130.0	± 9.6 %
		Y	4.29	65.61	15.54		130.0	
		Z	4.27	65.99	15.72		130.0	
10616- AAB	IEEE 802.11ac WiFi (40MHz, MCS0, 90pc duty cycle)	×	5.07	66.34	16.25	0.46	130.0	± 9.6 %
		Y	4.97	66.04	16.07		130.0	-
		Z	4.96	66.31	16.21		130.0	
10617- AAB	IEEE 802.11ac WiFi (40MHz, MCS1, 90pc duty cycle)	×	5.10	66.45	16.28	0.46	130.0	± 9.6 %
		Y	5.00	66.15	16.11		130.0	
		Z	4.98	66.39	16.23		130.0	
10618- AAB	IEEE 802.11ac WiFi (40MHz, MCS2, 90pc duty cycle)	×	5.02	66.53	16.33	0.46	130.0	± 9.6 %
		Y	4.91	66.19	16.14		130.0	
		Z	4.89	66.45	16.27		130.0	
10619- AAB	IEEE 802.11ac WiFi (40MHz, MCS3, 90pc duty cycle)	×	5.04	66.36	16.18	0.46	130.0	± 9.6 %
		Y	4.96	66.11	16.03		130.0	
		Z	4.94	66.38	16.17		130.0	
10620- AAB	IEEE 802.11ac WiFi (40MHz, MCS4, 90pc duty cycle)	X	5.11	66.35	16.22	0.46	130.0	± 9.6 %
		Y	5.01	66.06	16.05	_	130.0	
	and the second sec	Z	4.98	66.26	16.16		130.0	
10621- AAB	IEEE 802.11ac WiFi (40MHz, MCS5, 90pc duty cycle)	×	5.12	66.47	16.41	0.46	130.0	±9.6 %
		Y	5.02	66,16	16.23		130.0	
		Z	5.00	66.43	16.37		130.0	Sec. 1
10622- AAB	IEEE 802.11ac WiFi (40MHz, MCS6, 90pc duty cycle)	×	5.10	66.55	16.44	0.46	130.0	±9.6 %
AAB		_	in data	00.05	40.07		100.0	-
		Y	5.00	66.25	16.27		130.0	

Certificate No: EX3-7494\_Feb18

Page 36 of 39

## February 26, 2018

10623- AAB	IEEE 802.11ac WiFi (40MHz, MCS7, 90pc duty cycle)	X	5.00	66.11	16.08	0.46	130.0	± 9.6 %
	and a start of the	Y	4.90	65.81	15.90		130.0	
		Z	4.89	66.10	16.05	-	130.0	-
10624- AAB	IEEE 802.11ac WiFi (40MHz, MCS8, 90pc duty cycle)	X	5.19	66.37	16.28	0.46	130.0	± 9.6 %
		Y	5.10	66.09	16.12	-	130.0	
		Z	5.07	66.34	16.24	-	130.0	-
10625-	IEEE 802.11ac WiFi (40MHz, MCS9,	X	5.27	66.50	16.40	0.46	130.0	± 9.6 %
AAB	90pc duty cycle)	Ŷ	5.19	66.27	16.28	0.40	130.0	1 0.0 %
_								
10000	1555 000 14- INTE 100101 - 11000	Z	5.16	66.52	16,40	0.10	130.0	
10626- AAB	IEEE 802.11ac WiFi (80MHz, MCS0, 90pc duty cycle)	X	5.40	66.37	16.20	0.46	130.0	± 9.6 %
		Y	5.31	66.07	16.04		130.0	
		Z	5.31	66.31	16.17		130.0	
10627- AAB	IEEE 802.11ac WiFi (80MHz, MCS1, 90pc duty cycle)	×	5.62	66.96	16.47	0.46	130.0	± 9.6 %
		Y	5.56	66.76	16.37		130.0	
		Z	5.52	66.91	16.44		130.0	
10628- AAB	IEEE 802.11ac WiFi (80MHz, MCS2, 90pc duty cycle)	×	5.39	66.34	16.09	0.46	130.0	± 9.6 %
		Y	5.30	66.04	15.92		130.0	-
		Z	5.29	66.26	16.04		130.0	-
10629- AAB	IEEE 802.11ac WiFi (80MHz, MCS3, 90pc duty cycle)	×	5.50	66.54	16.19	0.46	130.0	± 9.6 %
///2.20.	to the second second second	Y	5.44	66.36	16.08		130.0	
		Z	5.44	66.63	16.23	1.000	130.0	
10630- AAB	IEEE 802.11ac WiFi (80MHz, MCS4, 90pc duty cycle)	×	5.71	67.39	16.62	0.46	130.0	± 9.6 %
	cope and clear	Y	5.64	67.17	16.50		130.0	
		Z	5.54	67.11	16.48		130.0	
10631- AAB	IEEE 802.11ac WiFi (80MHz, MCS5, 90pc duty cycle)	×	5.70	67.46	16.84	0.46	130.0	± 9.6 %
		Y	5.61	67.18	16.70		130.0	
		Z	5.56	67.29	16.76		130.0	
10632- AAB	IEEE 802.11ac WiFi (80MHz, MCS6, 90pc duty cycle)	×	5.63	67.17	16.72	0.46	130.0	± 9.6 %
		Y	5.58	67.02	16.64		130.0	
-		Z	5.57	67.27	16.77		130.0	
10633- AAB	IEEE 802.11ac WiFi (80MHz, MCS7, 90pc duty cycle)	×	5.42	66.43	16.17	0.46	130.0	± 9.6 %
	sopo any eyerey	Y	5.32	66.10	15.99		130.0	-
	and the second second	Z	5.30	66.32	16.11		130.0	
10634- AAB	IEEE 802.11ac WiFi (80MHz, MCS8, 90pc duty cycle)	X	5.45	66.63	16.32	0.46	130.0	± 9.6 %
ALCON.	and the second second	Y	5.35	66.31	16.16		130.0	
		Z	5.35	66.57	16.29	-	130.0	
10635- AAB	IEEE 802.11ac WiFi (80MHz, MCS9, 90pc duty cycle)	x	5.30	65.85	15.65	0.46	130.0	± 9.6 %
		Y	5.21	65.54	15.48	-	130.0	
		z	5.19	65.76	15.60		130.0	
10636- AAC	IEEE 802.11ac WiFi (160MHz, MCS0, 90pc duty cycle)	X	5.84	66.72	16.29	0.46	130.0	± 9.6 %
		Y	5.76	66.45	16.15		130.0	
_		Z	5.76	66.66	16.26		130.0	
10637- AAC	IEEE 802.11ac WiFi (160MHz, MCS1, 90pc duty cycle)	X	5.95	67.01	16.43	0.46	130.0	± 9.6 %
1.1.1.2	2012 004 1004	Y	5.88	66.76	16.30		130.0	
		Z	5.85	66.89	16.37		130.0	
10638- AAC	IEEE 802.11ac WiFi (160MHz, MCS2, 90pc duty cycle)	X	5.98	67.09	16.44	0.46	130.0	± 9.6 %
MU	sope duty cycle)	Y	5.91	66.84	16.31	-	130.0	
					a second s	-	and the second second second	-
		Z	5.91	67.08	16.44		130.0	

Certificate No: EX3-7494\_Feb18

Page 37 of 39

## February 26, 2018

10639- AAC	IEEE 802.11ac WiFi (160MHz, MCS3, 90pc duty cycle)	X	5.93	66.96	16.42	0.46	130.0	± 9.6 %
		Y	5.85	66.68	16.27		130.0	
		Z	5.84	66.87	16.37		130.0	-
10640- AAC	IEEE 802.11ac WiFi (160MHz, MCS4, 90pc duty cycle)	X	5.89	66.83	16.30	0.46	130.0	± 9.6 %
		Y	5.79	66.50	16.13		130.0	
		Z	5.76	66.65	16.20		130.0	
10641- AAC	IEEE 802.11ac WiFi (160MHz, MCS5, 90pc duty cycle)	X	5.99	66.93	16.36	0.46	130.0	± 9.6 %
discontinue and		Y	5.93	66.70	16.25		130.0	
		Z	5.89	66.83	16.32		130.0	-
10642- AAC	IEEE 802.11ac WiFi (160MHz, MCS6, 90pc duty cycle)	X	6.01	67.13	16.63	0.46	130.0	± 9.6 %
		Y	5.93	66.84	16.49		130.0	
		Z	5.91	67.00	16.57		130.0	
10643- AAC	IEEE 802.11ac WiFi (160MHz, MCS7, 90pc duty cycle)	X	5.86	66.81	16.36	0.46	130.0	±9.6 %
		Y	5.78	66.52	16.22		130.0	
		Z	5.75	66.66	16.29		130.0	
10644-	IEEE 802.11ac WiFi (160MHz, MCS8,	X	5.91	66.99	16.47	0.46	130.0	± 9.6 %
AAC	90pc duty cycle)	Y	5.82	66.67	16.31	0.40	130.0	1 0.0 %
-		Z	5.80	66.82	16.31		130.0	
10645-	IEEE 802.11ac WiFi (160MHz, MCS9,	X	6.04	67.04	16.38	0.46	130.0	± 9.6 %
AAC	90pc duty cycle)	Ŷ	5.97	66.82	16.36	0,40	VSEAR.	± 9.0 %
		_				-	130.0	
10646-	LTE-TDD (SC-FDMA, 1 RB, 5 MHz,	ZX	5.92 5.85	66.90 87.94	16.40 30.48	0.20	130.0	+0.0.04
AAD	QPSK, UL Subframe=2,7)	1000	6.00.000	CROBELL	1222.1173	9.30	60.0	± 9.6 %
_		Y	5.37	85.81	29.63		60.0	
10017	1 22 200 100 2011 100 44101	Z	4,49	83.14	29.09		60.0	
10647- AAC	LTE-TDD (SC-FDMA, 1 RB, 20 MHz, QPSK, UL Subframe=2,7)	X	5.17	85.51	29.66	9.30	60.0	±9.6 %
		Y	4.78	83.60	28.89		60.0	
		Z	4.02	80.87	28.26	-	60.0	
10648- AAA	CDMA2000 (1x Advanced)	x	0.51	61.76	8.43	0.00	150.0	±9.6 %
		Y	0.38	60.00	6.13	-	150.0	
_		Z	0.38	60.10	6.48		150.0	
10652- AAB	LTE-TDD (OFDMA, 5 MHz, E-TM 3.1, Clipping 44%)	X	3.13	65.98	15.78	2.23	80.0	±9.6 %
		Y	2.93	65.12	15.15		80.0	-
		Z	3.02	66.07	15.57	1	80.0	
10653- AAB	LTE-TDD (OFDMA, 10 MHz, E-TM 3.1, Clipping 44%)	x	3.69	65.40	16.13	2.23	80.0	± 9.6 %
		Y	3.54	64.83	15.74		80.0	
		Z	3.60	65.47	16.04		80.0	
10654- AAB	LTE-TDD (OFDMA, 15 MHz, E-TM 3.1, Clipping 44%)	X	3.72	65.03	16.17	2.23	80.0	± 9.6 %
10005		Y	3.58	64.50	15.83	-	80.0	
		Z	3.65	65.07	16.11		80.0	
10655- AAB	LTE-TDD (OFDMA, 20 MHz, E-TM 3.1, Clipping 44%)	X	3.80	64.95	16.21	2.23	80.0	± 9.6 %
		Y	3.67	64.43	15.88	1	80.0	
		Z	3.74	64.95	16.16		80.0	-
10658- AAA	Pulse Waveform (200Hz, 10%)	×	4.43	71.88	12.89	10.00	50.0	± 9.6 %
1910/07		Y	2.96	67.08	10.79	1	50.0	
		Z	4.92	73.02	13.29		50.0	
10659-	Pulse Waveform (200Hz, 20%)	X	21.85	87.99	16.66	6.99	60.0	±9.6 %
10659- AAA								
10659- AAA	1	Y	1.49	64.48	8.54		60.0	

Certificate No: EX3-7494\_Feb18

Page 38 of 39

## February 26, 2018

10660- AAA	Pulse Waveform (200Hz, 40%)	X	100.00	100.24	18.17	3.98	80.0	± 9.6 %
		Y	0.44	60.00	5.03		80.0	
	Carlow-carl	Z	100.00	101.16	18.48		80.0	
10661- AAA	Pulse Waveform (200Hz, 60%)	X	100.00	101.13	17.57	2.22	100.0	± 9.6 %
		Y	0.24	60.00	3.65		100.0	
		Z	100.00	102.26	17.94		100.0	
10662- AAA	Pulse Waveform (200Hz, 80%)	X	100.00	99.08	15.66	0.97	120.0	± 9.6 %
		Y	3.24	108.92	7.51		120.0	
		Z	100.00	98.42	15.34		120.0	

<sup>E</sup> Uncertainty is determined using the max, deviation from linear response applying rectangular distribution and is expressed for the square of the field value.

Certificate No: EX3-7494\_Feb18

Page 39 of 39

# 1.1. D450V3 Dipole Calibration Certificate

		100	000 0100
edited by the Swiss Accredital	tion Service (SAS)		creditation No.: SCS 0108
Swiss Accreditation Service tilateral Agreement for the re			
and the second se			D450V3-1102_Feb18
ent CCIC-HTW (Au	den)	Certificate No.	040010-1102_10010
ALIBRATION C	ERTIFICATE		
bject	D450V3 - SN:110	2	and the second
alibration procedure(s)	QA CAL-15.v8		
minimon procession of of	Calibration proces	dure for dipole validation kits belo	ow 700 MHz
	Can Danie		
alibration date:	February 23, 201	8	
ne measurements and the unce I calibrations have been condu	rtainties with confidence pr	onal standards, which realize the physical un obability are given on the following pages an y facility: environment temperature (22 ± 3)*0	d are part of the certificate.
e measurements and the unce I calibrations have been condu	intainties with confidence pr cted in the closed laborator TE critical for calibration)	obability are given on the following pages an y facility: environment temperature (22 ± 3)*(	id are part of the certificate. C and humidity < 70%.
ne measurements and the unce I calibrations have been condu- alibration Equipment used (M& rimary Standards	Intainties with confidence pr cted in the closed laborator TE critical for calibration)	obability are given on the following pages an y facility: environment temperature (22 ± 3)*( Cal Date (Certificate No.)	d are part of the certificate. C and humidity < 70%. Scheduled Calibration
e measurements and the unce I calibrations have been condu alibration Equipment used (M& imary Standards ower meter NRP	ID # SN: 104778	Cal Date (Certificate No.) 04-Apr-17 (No. 217-02521/02522)	d are part of the certificate. C and humidity < 70%. Scheduled Calibration Apr-18
e measurements and the unce I calibrations have been condu alibration Equipment used (M& imary Standards ower meter NRP ower sensor NRP-Z91	ID # SN: 104778 SN: 103244	Cal Date (Certificate No.) 04-Apr-17 (No. 217-02521)	d are part of the certificate. C and humidity < 70%. Scheduled Calibration
e measurements and the unce I calibrations have been condu- alibration Equipment used (M& imary Standards ower meter NRP ower sensor NRP-Z91 ower sensor NRP-Z91	ID # SN: 104778 SN: 103244 SN: 103245	Cal Date (Certificate No.) 04-Apr-17 (No. 217-02521) 04-Apr-17 (No. 217-02521) 04-Apr-17 (No. 217-02522)	d are part of the certificate. C and humidity < 70%. Scheduled Calibration Apr-18 Apr-18
e measurements and the unce I calibrations have been condu- alibration Equipment used (M& nimary Standards ower meter NRP ower sensor NRP-291 ower sensor NRP-291 eference 20 dB Attenuator	ID # SN: 104778 SN: 103244 SN: 103245 SN: 5277 (20x)	Cal Date (Certificate No.) 04-Apr-17 (No. 217-02521)	d are part of the certificate. C and humidity < 70%. Scheduled Calibration Apr-18 Apr-18 Apr-18 Apr-18
he measurements and the unce Il calibrations have been condu- alibration Equipment used (M& rimary Standards ower meter NRP- ower sensor NRP-291 ower sensor NRP-291 leference 20 dB Attenuator ype-N mismatch combination	ID # SN: 104778 SN: 103244 SN: 103245	Cal Date (Certificate No.)           04-Apr-17 (No. 217-02521/02522)           04-Apr-17 (No. 217-02521)           04-Apr-17 (No. 217-02522)           04-Apr-17 (No. 217-02522)           04-Apr-17 (No. 217-02522)	d are part of the certificate. C and humidity < 70%. Scheduled Calibration Apr-18 Apr-18 Apr-18 Apr-18 Apr-18
ne measurements and the unce Il calibrations have been condu- alibration Equipment used (M& rimary Standards ower meter NRP- ower sensor NRP-291 ower sensor NRP-291 eference 20 dB Attenuator ype-N mismatch combination leference Probe EX3DV4	ID # SN: 104778 SN: 103244 SN: 103245 SN: 5047.2 / 06327	Cal Date (Certificate No.) 04-Apr-17 (No. 217-02521) 04-Apr-17 (No. 217-02521) 04-Apr-17 (No. 217-02522) 04-Apr-17 (No. 217-02522) 07-Apr-17 (No. 217-02528) 07-Apr-17 (No. 217-02528) 07-Apr-17 (No. 217-02529)	d are part of the certificate. C and humidity < 70%. Scheduled Calibration Apr-18 Apr-18 Apr-18 Apr-18 Apr-18 Apr-18 Apr-18
he measurements and the unce Il calibrations have been condu- alibration Equipment used (M& rimary Standards ower meter NRP ower sensor NRP-Z91 ower sensor NRP-Z91 eference 20 dB Attenuator ype-N mismatch combination leference Probe EX3DV4 AE4	ID # SN: 104778 SN: 103244 SN: 103245 SN: 5277 (20x) SN: 5047.2 / 05327 SN: 654	Cal Date (Certificate No.) 04-Apr-17 (No. 217-02521/02522) 04-Apr-17 (No. 217-02521/ 04-Apr-17 (No. 217-02522) 04-Apr-17 (No. 217-02522) 07-Apr-17 (No. 217-02528) 07-Apr-17 (No. 217-02529) 30-Dec-17 (No. EX3-3877_Dec17) 24-Jul-17 (No. DAE4-654_Jul17)	d are part of the certificate. C and humidity < 70%. Scheduled Calibration Apr-18 Apr-18 Apr-18 Apr-18 Apr-18 Apr-18 Dec-18
e measurements and the unce I calibrations have been condu- alibration Equipment used (M& nimary Standards ower meter NRP ower sensor NRP-Z91 ower sensor NRP-Z91 eference 20 dB Attenuator ype-N mismatch combination eference Probe EX3DV4 AE4 econdary Standards	Intainties with confidence proceed in the closed laborator TE critical for calibration) ID # SN: 104778 SN: 103245 SN: 103245 SN: 5277 (20x) SN: 5277 (20x) SN: 5847.2 / 06327 SN: 654 ID #	Cal Date (Certificate No.) Cal Date (Certificate No.) 04-Apr-17 (No. 217-02521/02522) 04-Apr-17 (No. 217-02521) 04-Apr-17 (No. 217-02522) 07-Apr-17 (No. 217-02528) 07-Apr-17 (No. 217-02529) 30-Dec-17 (No. EX3-3877_Dec17) 24-Jul-17 (No. DAE4-654_Jul17) Check Date (in house)	d are part of the certificate. C and humidity < 70%. Scheduled Calibration Apr-18 Apr-18 Apr-18 Apr-18 Apr-18 Apr-18 Apr-18 Dec-18 Jul-18
e measurements and the unce I calibrations have been condu- alibration Equipment used (M& many Standards ower meter NRP ower sensor NRP-Z91 eference 20 dB Attenuator ype-N mismatch combination eference Probe EX3DV4 AE4 econdary Standards ower meter E4419B	ritainties with confidence pr cted in the closed laborator TE critical for calibration) ID # SN: 104778 SN: 103244 SN: 103245 SN: 5277 (20x) SN: 5047.2 / 06327 SN: 3877 SN: 654 ID # SN: 654	Cal Date (Certificate No.) 04-Apr-17 (No. 217-02521/02522) 04-Apr-17 (No. 217-02521/ 04-Apr-17 (No. 217-02522) 04-Apr-17 (No. 217-02522) 07-Apr-17 (No. 217-02528) 07-Apr-17 (No. 217-02529) 30-Dec-17 (No. EX3-3877_Dec17) 24-Jul-17 (No. DAE4-654_Jul17)	d are part of the certificate. C and humidity < 70%. Scheduled Calibration Apr-18 Apr-18 Apr-18 Apr-18 Apr-18 Apr-18 Dec-18 Jul-18 Scheduled Check
he measurements and the unce II calibrations have been condu- alibration Equipment used (M& <u>mmary Standards</u> ower meter NRP ower sensor NRP-Z91 eference 20 dB Attenuator ype-N mismatch combination leference Probe EX3DV4 AE4 econdary Standards lower meter E4419B lower sensor E4412A	Intainties with confidence proceed in the closed laborator TE critical for calibration) ID # SN: 104778 SN: 103245 SN: 103245 SN: 5277 (20x) SN: 5277 (20x) SN: 5847.2 / 06327 SN: 654 ID #	Cal Date (Certificate No.) Gal Date (Certificate No.) 04-Apr-17 (No. 217-02521/02522) 04-Apr-17 (No. 217-02521) 04-Apr-17 (No. 217-02521) 04-Apr-17 (No. 217-02522) 07-Apr-17 (No. 217-02528) 07-Apr-17 (No. 217-02529) 30-Dec-17 (No. DAE4-654_Jul17) 24-Jul-17 (No. DAE4-654_Jul17) Check Date (in house) 06-Apr-16 (No. 217-02285/02284)	d are part of the certificate. C and humidity < 70%. Scheduled Calibration Apr-18 Apr-18 Apr-18 Apr-18 Apr-18 Dec-18 Jul-18 Scheduled Check In house check: Jun-18
ne measurements and the unce I calibrations have been condu- alibration Equipment used (M& nimary Standards ower meter NRP ower sensor NRP-291 ower sensor NRP-291 eference 20 dB Attenuator ype-N mismatch combination laference Probe EX3DV4 WE4 econdary Standards tower meter E44198 tower sensor E4412A tower sensor E4412A	ritainties with confidence pr cted in the closed laborator TE critical for calibration) ID # SN: 104778 SN: 103244 SN: 103245 SN: 5277 (20x) SN: 5047.2 / 06327 SN: 654 ID # SN: 654 ID # SN: GB41293874 SN: MY41498087	Cal Date (Certificate No.) Gal Date (Certificate No.) 04-Apr-17 (No. 217-02521/02522) 04-Apr-17 (No. 217-02521) 04-Apr-17 (No. 217-02521) 04-Apr-17 (No. 217-02522) 07-Apr-17 (No. 217-02528) 07-Apr-17 (No. 217-02529) 30-Dec-17 (No. DAE4-654_Jul17) 24-Jul-17 (No. DAE4-654_Jul17) Check Date (in house) 06-Apr-16 (No. 217-02285/02284) 06-Apr-16 (No. 217-02285)	d are part of the certificate. C and humidity < 70%. Scheduled Calibration Apr-18 Apr-18 Apr-18 Apr-18 Dec-18 Jul-18 Scheduled Check In house check: Jun-18 In house check: Jun-18
ne measurements and the unce I calibrations have been condu- alibration Equipment used (M& nimary Standards ower meter NRP ower sensor NRP-291 over sensor NRP-291 efference 20 dB Attenuator ype-N mismatch combination leference Probe EX3DV4 WE4 econdary Standards lower meter E44196 lower sensor E4412A lower sensor E4412A lift generator HP 8648C	ritainties with confidence pr cted in the closed laborator TE critical for calibration) ID # SN: 104778 SN: 103244 SN: 103245 SN: 5277 (20x) SN: 5047.2 / 06327 SN: 654 ID # SN: 654 SN: 3877 SN: 654 SN: 3877 SN: 654 SN: 3877 SN: 654	Cal Date (Certificate No.) Gal Date (Certificate No.) 04-Apr-17 (No. 217-02521/02522) 04-Apr-17 (No. 217-02521) 04-Apr-17 (No. 217-02521) 04-Apr-17 (No. 217-02522) 07-Apr-17 (No. 217-02528) 07-Apr-17 (No. EX3-3877_Dec17) 24-Jul-17 (No. DAE4-654_Jul17) Check Date (in house) 06-Apr-16 (No. 217-02285/02284) 06-Apr-16 (No. 217-02285) 06-Apr-16 (No. 217-02284)	d are part of the certificate. C and humidity < 70%. Scheduled Calibration Apr-18 Apr-18 Apr-18 Apr-18 Apr-18 Dec-18 Jul-18 Scheduled Check In house check: Jun-18 In house check: Jun-18 In house check: Jun-18 In house check: Jun-18
he measurements and the unce Il calibrations have been condu- alibration Equipment used (M& rimary Standards ower meter NRP ower sensor NRP-291 leference 20 dB Attenuator ype-N mismatch combination leference Probe EX3DV4 WAE4 lecondary Standards lower meter E44198 lower sensor E4412A lower sensor E4412A lower sensor E4412A lift generator HP 8648C	ID # SN: 104778 SN: 104778 SN: 103245 SN: 5277 (20x) SN: 5047.2 / 05327 SN: 5647.2 / 05327 SN: 654 ID # SN: GB41293874 SN: MY41498087 SN: 00D110210 SN: US3642U01700	Cal Date (Certificate No.)           Q4-Apr-17 (No. 217-02521/02522)           Q4-Apr-17 (No. 217-02521/02522)           Q4-Apr-17 (No. 217-02521)           Q4-Apr-17 (No. 217-02522)           Q7-Apr-17 (No. 217-02528)           Q7-Apr-17 (No. 217-02529)           Q9-Apr-17 (No. 217-02284)           Q6-Apr-16 (No. 217-02285/02284)           Q6-Apr-16 (No. 217-02285)           Q9-Apr-16 (No. 217-02284)           Q6-Apr-16 (No. 217-02284)           Q6-Apr-16 (No. 217-02284)           Q6-Apr-16 (No. 217-02284)	d are part of the certificate. C and humidity < 70%. Scheduled Calibration Apr-18 Apr-18 Apr-18 Apr-18 Dec-18 Jul-18 Scheduled Check In house check: Jun-18 In house check: Jun-18
he measurements and the unce all calibrations have been condu- calibration Equipment used (M& himary Standards hower meter NRP hower sensor NRP-291 hower sensor NRP-291 heterence 20 dB Attenuator hype-N mismatch combination heterence Probe EX3DV4 DAE4 Secondary Standards hower meter E44198 hower sensor E4412A hower sensor E4412A heterence Probe EX3DV4 hower sensor E4412A hower sensor E4412A heterence Probe EX3DV4 hower sensor E4412A heterence Probe EX3DV4 hower sensor E4412A heterence Probe EX3DV4 heterence Probe EX3DV4 hower sensor E4412A heterence Probe EX3DV4 heterence Probe EX3DV4 heter	ID # SN: 104778 SN: 104778 SN: 103245 SN: 103245 SN: 5277 (20x) SN: 5047.2 / 06327 SN: 3877 SN: 654 ID # SN: GB41293874 SN: MY41498087 SN: 000110210 SN: US3642U01700 SN: US37390585	Cal Date (Certificate No.)           04-Apr-17 (No. 217-02521/02522)           04-Apr-17 (No. 217-02521/02522)           04-Apr-17 (No. 217-02521)           04-Apr-17 (No. 217-02522)           07-Apr-17 (No. 217-02528)           07-Apr-17 (No. 217-02529)           30-Dec-17 (No. 217-02529)           30-Dec-17 (No. 217-02529)           30-Dec-17 (No. EX3-3877_Dec17)           24-Jul-17 (No. DAE4-654_Jul17)           Check Date (in house)           06-Apr-16 (No. 217-02285/02284)           06-Apr-16 (No. 217-02284)           06-Apr-16 (No. 217-02284)           06-Apr-16 (No. 217-02284)	d are part of the certificate. C and humidity < 70%. Scheduled Calibration Apr-18 Apr-18 Apr-18 Apr-18 Dec-18 Jul-18 Scheduled Check In house check: Jun-18 In house check: Jun-18
he measurements and the unce	ID # SN: 104778 SN: 104778 SN: 103245 SN: 103245 SN: 5277 (20x) SN: 5047.2 / 06327 SN: 3877 SN: 654 ID # SN: GB41293874 SN: MY41498087 SN: 000110210 SN: US3642U01700 SN: US37390585 Name	Cal Date (Certificate No.)           04-Apr-17 (No. 217-02521/02522)           04-Apr-17 (No. 217-02521/02522)           04-Apr-17 (No. 217-02521)           04-Apr-17 (No. 217-02522)           07-Apr-17 (No. 217-02528)           07-Apr-17 (No. 217-02529)           30-Dec-17 (No. 217-02529)           30-Dec-17 (No. 217-02529)           30-Dec-17 (No. EX3-3877_Dec17)           24-Jul-17 (No. 217-02285/02284)           06-Apr-16 (No. 217-02284)           06-Apr-16 (No. 217-02284)	d are part of the certificate. C and humidity < 70%. Scheduled Calibration Apr-18 Apr-18 Apr-18 Apr-18 Dec-18 Jul-18 Scheduled Check In house check: Jun-18 In house check: Jun-18

2 of 8

## Calibration Laboratory of Schmid & Partner

Engineering AG Zeughausstrasse 43, 8004 Zurich, Switzerland

Accredited by the Swiss Accreditation Service (SAS) The Swiss Accreditation Service is one of the signatories to the EA Multilateral Agreement for the recognition of calibration certificates

# Glossary:

TSL	tissue simulating liquid
ConvF	sensitivity in TSL / NORM x,y,z
N/A	not applicable or not measured

# Calibration is Performed According to the Following Standards:

- a) IEEE Std 1528-2013, "IEEE Recommended Practice for Determining the Peak Spatial-Averaged Specific Absorption Rate (SAR) in the Human Head from Wireless Communications Devices: Measurement Techniques", June 2013
- b) IEC 62209-1, "Measurement procedure for the assessment of Specific Absorption Rate (SAR) from hand-held and body-mounted devices used next to the ear (frequency range of 300 MHz to 6 GHz)", July 2016
- c) IEC 62209-2, "Procedure to determine the Specific Absorption Rate (SAR) for wireless communication devices used in close proximity to the human body (frequency range of 30 MHz to 6 GHz)", March 2010
- KDB 865664, "SAR Measurement Requirements for 100 MHz to 6 GHz"

# Additional Documentation:

e) DASY4/5 System Handbook

# Methods Applied and Interpretation of Parameters:

- Measurement Conditions: Further details are available from the Validation Report at the end
  of the certificate. All figures stated in the certificate are valid at the frequency indicated.
- Antenna Parameters with TSL: The dipole is mounted with the spacer to position its feed
  point exactly below the center marking of the flat phantom section, with the arms oriented
  parallel to the body axis.
- Feed Point Impedance and Return Loss: These parameters are measured with the dipole
  positioned under the liquid filled phantom. The impedance stated is transformed from the
  measurement at the SMA connector to the feed point. The Return Loss ensures low
  reflected power. No uncertainty required.
- Electrical Delay: One-way delay between the SMA connector and the antenna feed point. No uncertainty required.
- SAR measured: SAR measured at the stated antenna input power.
- SAR normalized: SAR as measured, normalized to an input power of 1 W at the antenna connector.
- SAR for nominal TSL parameters: The measured TSL parameters are used to calculate the nominal SAR result.

The reported uncertainty of measurement is stated as the standard uncertainty of measurement multiplied by the coverage factor k=2, which for a normal distribution corresponds to a coverage probability of approximately 95%.

Certificate No: D450V3-1102\_Feb18

Page 2 of 8

S Schweizerischer Kalibrierdienst

- C Service suisse d'étalonnage
- Servizio svizzero di taratura S Swiss Calibration Service

Accreditation No.: SCS 0108

## Measurement Conditions

DASY system configuration, as far as not given on page 1.

DASY Version	DASY5	V52.10.0
Extrapolation	Advanced Extrapolation	
Phantom	ELI4 Flat Phantom	Shell thickness: 2 ± 0.2 mm
Distance Dipole Center - TSL	15 mm	with Spacer
Zoom Scan Resolution	dx, dy, dz = 5 mm	
Frequency	450 MHz ± 1 MHz	

Head TSL parameters The following parameters and calculations were applied.

	Temperature	Permittivity	Conductivity
Nominal Head TSL parameters	22.0 °C	43.5	0.87 mho/m
Measured Head TSL parameters	(22.0 ± 0.2) "C	43.7 ± 6 %	0.87 mho/m ± 6 %
Head TSL temperature change during test	< 0.5 °C	****	

## SAR result with Head TSL

SAR averaged over 1 cm <sup>3</sup> (1 g) of Head TSL	Condition	
SAR measured	250 mW input power	1.12 W/kg
SAR for nominal Head TSL parameters	normalized to 1W	4.48 W/kg ± 18.1 % (k=2)
SAR averaged over 10 cm <sup>3</sup> (10 g) of Head TSL	condition	
SAR averaged over 10 cm <sup>3</sup> (10 g) of Head TSL SAR measured	condition 250 mW input power	0.749 W/kg
		0.749 W/kg 3.00 W/kg ± 17.6 % (k=:

Body TSL parameters The following parameters and calculations were applied.

	Temperature	Permittivity	Conductivity
Nominal Body TSL parameters	22.0 °C	56.7	0.94 mho/m
Measured Body TSL parameters	(22.0 ± 0.2) °C	56.0 ± 6 %	0.93 mho/m ± 6 %
Body TSL temperature change during test	< 0.5 °C		

## SAR result with Body TSL

SAR averaged over 1 cm <sup>3</sup> (1 g) of Body TSL	Condition	
SAR measured	250 mW input power	1.11 W/kg
SAR for nominal Body TSL parameters	normalized to 1W	4.47 W/kg ± 18.1 % (k=2)
SAR averaged over 10 cm <sup>3</sup> (10 g) of Body TSL	condition	
SAR averaged over 10 cm <sup>3</sup> (10 g) of Body TSL SAR measured	condition 250 mW input power	0.749 W/kg

Certificate No: D450V3-1102\_Feb18

## Appendix (Additional assessments outside the scope of SCS 0108)

## Antenna Parameters with Head TSL

Impedance, transformed to feed point	59.6 Ω - 0.2 jΩ	
Return Loss	- 21.1 dB	

## Antenna Parameters with Body TSL

Impedance, transformed to feed point	55.1 Ω - 6.9 jΩ	
Return Loss	- 21.8 dB	

## General Antenna Parameters and Design

Electrical Delay (one direction)	1.348 ns
----------------------------------	----------

After long term use with 100W radiated power, only a slight warming of the dipole near the feedpoint can be measured.

The dipole is made of standard semirigid coaxial cable. The center conductor of the feeding line is directly connected to the second arm of the dipole. The antenna is therefore short-circuited for DC-signals. On some of the dipoles, small end caps are added to the dipole arms in order to improve matching when loaded according to the position as explained in the "Measurement Conditions" paragraph. The SAR data are not affected by this change. The overall dipole length is still according to the Standard.

No excessive force must be applied to the dipole arms, because they might bend or the soldered connections near the feedpoint may be damaged.

## Additional EUT Data

Manufactured by	SPEAG
Manufactured on	October 05, 2017

Page 4 of 8

## DASY5 Validation Report for Head TSL

Date: 23.02.2018

Test Laboratory: SPEAG, Zurich, Switzerland

## DUT: Dipole 450 MHz D450V3; Type: D450V3; Serial: D450V3 - SN:1102

Communication System: UID 0 - CW; Frequency: 450 MHz Medium parameters used: f = 450 MHz;  $\sigma = 0.87$  S/m;  $\epsilon_r = 43.7$ ;  $\rho = 1000$  kg/m<sup>3</sup> Phantom section: Flat Section Measurement Standard: DASY5 (IEEE/IEC/ANSI C63.19-2011)

DASY52 Configuration:

- Probe: EX3DV4 SN3877; ConvF(10.5, 10.5, 10.5); Calibrated: 30.12.2017;
- Sensor-Surface: 1.4mm (Mechanical Surface Detection)
- Electronics: DAE4 Sn654; Calibrated: 24.07.2017
- · Phantom: ELI v4.0; Type: QDOVA001BB; Serial: TP:1003
- DASY52 52.10.0(1446); SEMCAD X 14.6.10(7417)

## Dipole Calibration for Head Tissue/d=15mm, Pin=250mW/Zoom Scan (7x7x7)/Cube 0:

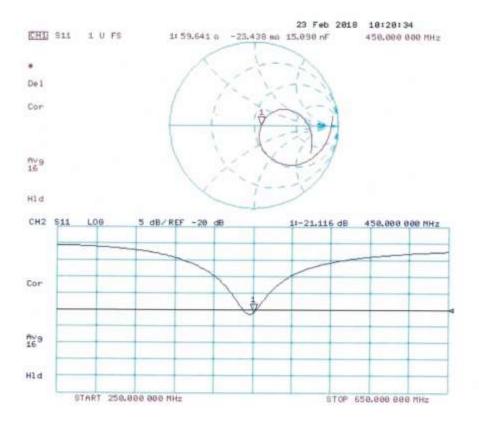
Measurement grid: dx=5mm, dy=5mm, dz=5mm Reference Value = 43.13 V/m; Power Drift = -0.01 dB Peak SAR (extrapolated) = 1.73 W/kg SAR(1 g) = 1.12 W/kg; SAR(10 g) = 0.749 W/kg Maximum value of SAR (measured) = 1.51 W/kg



0 dB = 1.51 W/kg = 1.79 dBW/kg

Page 5 of 8





Certificate No: D450V3-1102\_Feb18

Page 6 of 8

# **DASY5 Validation Report for Body TSL**

Date: 23.02.2018

Test Laboratory: SPEAG, Zurich, Switzerland

## DUT: Dipole 450 MHz D450V3; Type: D450V3; Serial: D450V3 - SN:1102


Communication System: UID 0 - CW; Frequency: 450 MHz Medium parameters used: f = 450 MHz;  $\sigma = 0.93$  S/m;  $\epsilon_r = 56$ ;  $\rho = 1000$  kg/m<sup>3</sup> Phantom section: Flat Section Measurement Standard: DASY5 (IEEE/IEC/ANSI C63.19-2011)

DASY52 Configuration:

- Probe: EX3DV4 SN3877; ConvF(10.8, 10.8, 10.8); Calibrated: 30.12.2017;
- Sensor-Surface: 1.4mm (Mechanical Surface Detection)
- Electronics: DAE4 Sn654; Calibrated: 24.07.2017
- Phantom: ELI v4.0; Type: QDOVA001BB; Serial: TP:1003
- DASY52 52.10.0(1446); SEMCAD X 14.6.10(7417)

## Dipole Calibration for Body Tissue/d=15mm, Pin=250mW/Zoom Scan (7x7x7)/Cube 0:

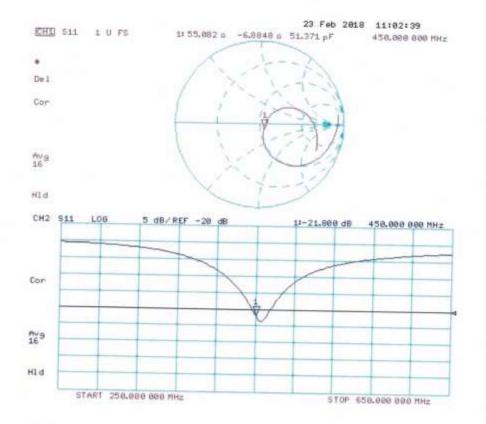
Measurement grid: dx=5mm, dy=5mm, dz=5mm Reference Value = 41.23 V/m; Power Drift = -0.01 dB Peak SAR (extrapolated) = 1.71 W/kg SAR(1 g) = 1.11 W/kg; SAR(10 g) = 0.749 W/kg Maximum value of SAR (measured) = 1.50 W/kg



0 dB = 1.50 W/kg = 1.76 dBW/kg

Page 7 of 8

# Impedance Measurement Plot for Body TSL



Certificate No: D450V3-1102\_Feb18

Page 8 of 8