## Waste storage and recycling:

This label on the product or package insert or package indicates the lifetime When bundle, cannot be imated as general home waste. Please consult the local government for recycling according to the waste classification.


#### The product is equipped with lithium batteries, so:

- . The bettery must be personal from the product before alcohols . When the terminal the first large, the product is used to the result of large products of  $\mathcal{M}_{\rm c}$
- Safe (Supercal of Supraction on sine)
- \* The used contract problem the fractions by the mount.

#### Host to remove the battery step

Use a permultiver to remove the PCB and remove the PCB.





### Transport and storage-

Ambient temperature: -40°C-50°C

Relative humidity is not more than 90%, no corrosive gas, good ventilation. Transportation: This product has simple earthquake-groot facilities. suitable for air, railway, road and ship transportation.

Transmission, should avoid rain, snow splanning, invenion and collision. When the storage period is more than three months, it should be opened and electrified for half an hour.

#### Wear the host -

Put the cloth cover at the eyes on the host, adjust the elastic belt to the most comfortable position, and adjust the upper and lower position of the host to the most comfortable position

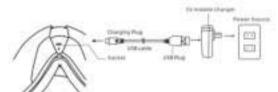




Remove the glasses, contact lenses, hair clips, hair accessories, etc., before use to avoid Do not operate the product when your hands are wet. Do not fall or trample the products.

#### Preparation before use -

- . Before use, please fully charge and charge with a SV mobile phone charger.
- Insert the small tip of the power cord into the host socket. Invertitle large terminal of the power cable into the SV phone charger and the phone charger into the power socket.
- . In charging, the red light is flashing (about 1 time / 2 seconds), and the green light is always on after fully charged.
- . When charging, the product can not be started, and the charging will. automatically stop working at work.
- . Charging time is 2-3 hours, and be disconnected after completion. use time is about 1.5 hours.



### Use considerations -

Please read carefully, understand all the contents of the instructions, please follow the instructions, you have eye disease; Symptoms can not be used, has performed eye surgery, glaucoma, cataract, retinal detachment and other heavy.

It is prohitated in potients with large eye disease.

- . Do not clean the products with water, please clean them with cotton covered.
- Do not dismantle the product by yourself. This product has a heating surface, the people who will not be sensitive to heat must pay attention to the use.
- The appliance is not intended to be used by people who are physically. weak, slow, or have mental disorders, unless used safely under the guidance or help of persons responsible for their salery, and unattended children and disabilities are prohibited; People use this appliance, and children are prohibited from using the appliance.
- . This product is a personal health massage product, can not replace medicine and medical equipment.
- It is forbidden to dismantle, impact, squeeze the intomal lithium tattery or throw it into the fire. If there is serious swelling. do not follow continue to use.
- · The battery is prohibited after immersion
- · With a lithium battery, do not put it in a high temperature environment.
- · Sensitive skin, facial allengic dermatitis, eyelid parts with plastic materials. under the guidance of the doctor use this product.
- . Before use, first take off the worn contact lenses, heir clips, heir accessories, etc.
- Hease put the product on the eyes and then boot, so as not to gas.
- . Do not use it in high temperature and wet places.
- · Avoid intense surlight exposure and gas corrosion.
- This product will block the line of sight, do not use it when walking.
- . Home use the mobile phone charger (SV / 1A) to charge the eye massager.
- · Please close your eyes for use:
- · After use, the eyes began to be bluried, closed eyes for 1 minute slowly clear.
- . Do not use sharp items delimit, stab this product.

## Free Warranty Conditions -

- J. Ability to provide the "Warranty Card", and have handled the marranty procedures;
- 2. Ability to provide the purchase invoice or the purchase certificate 3. It must be within the warranty period (calculated based on the
- date of purchase invoice or voucher; no purchase invoice or vouc calculated based on the lactory date on the barcode on the body of the machine)
- 4. Failure caused nonhuman causes
- 5. If the valid purchase certificate or warranty card cannot be issued, the wantanty will not be granted.

#### Waste storage and recycling-

This product should not be discarded along with the home waste. When you decide to discard the product, follow the local environmental laws and guidelines.

#### Non-free warranty content (implement charging service) -

Damaged due to improper use and improper storage of users. Damage caused by the maintenance of services other than the service outlets designated by our company. Over the three-pack period.

#### Technical parameter

Product name: Eye massager Product model number: D5-308 Rated voltage: 5V Rated power: 5w

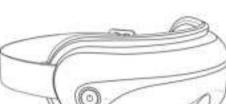
## Container loading list -

Host oneself × 1

The USB data line is in × 1 Hanual (including warranty card, qualification certificate) >: 1

Eye Massage

Operating Instruction



## Your eye health guard

(Product pictures are subject to the actual object)

## Cleaning and storage -

avoid dust.

Turn off the power before cleaning and clean the product surface using a drysoft cloth. Not for a long time, please cover with dust cover (self-provided) to

⚠ Note: When cleaning, always cut off the power supply, do not use betzene or thinner to clean the product, inherwise it will fade, structure corresion and cracking. Do not place the product in

## Common problems and treatment methods

the sunlight or high temperature place, so as not to fade the product.

Order Further	Problems secoursered	Probable chase	Processing method	
Ť	Thereway a Shapp Gard	An yemp inflation and motion storing operation. Type, an advay year, costs year, fraction and other horizon and other horizon.	Total	
.2	Automatic (Pulphier) affect power on	1, 33 divinity Bushbary (in lines property 6.6		
. 1	The propert supply spends be they sell per	Uniform harbery in law presented	Store charge	
+	Touch the buttley to not sensitive	129 um battery in low powined	Gentifugs	
- 1	The pressure alranges:	Labour Eathery's.	Soundharp	

If there are any abnormalities, please turn off the power and contact your disaler or our company.

shall not be responsible for any product damage or personnel injury caused thereby.

## A indicatorlightprompt

The product works normally, and the blue lights are always on; "Low power indicates med light slow flash (about 1 time / 2 seconds); The red light is flashing (about 1) time / 2 seconds), and the green light is always: renafter full charge;

## Bluetooth music —

Default Bluetooth on Bluetooth name: eye massager), boot default play built-in music, mobile phone connection After Bluetooth, automatically switch to the Bluetooth device to play the music. Bluetooth disconnect, automatically restore the built-in music playback. (After the product audio filturrooth is connected once, it will automatically connect when the mobile phone Bluetooth is turned on again.)

## Product characteristics -

















## use procedure-Boot default

Product mix

Mode change -

Double dickto mute:



One-button control mode cycle

Gong press 3 seconds power on / shutdown; Each operation of the mode button, there will be a voice prompt current place, mode, the operation munic pause for 2 seconds and broadcast the relevant mode voice prompt. 2 seconds to resume automatic play music, double-click the control key to open the silent made.



## Warranty Lard

Buy health products. We will follow the People's Republic Co-service, Fit in the following containts and sand

Sinforter	Ses	See :	
Cuntomer tetaphany			
		Stop existent Maghane	
Purchase		Date of putchase	
		Shop accistant rame	

## Fault description

## Maintenance record

Date of stay	Fault content and handling affection	Prospective repair.mit	Reactor
8			

Note: This warranty can't know dafter you purchase this product for after sales. service. Please keep it properly. Please show this warranty card and the purchase certificate for maintenance;

# CER TIFICATE

NAME

DATE

This product conforms to the standard by impostice

#### FCC Warnning:

This equipment has been tested and found to comply with the limits for a Class B digital device, pursuant to part 15 of the FCC Rules. These limits are designed to provide reasonable protection againstharmful interference in a residential installation. This equipment generates, uses and can radiateradio frequency energy and, if not installed and used in accordance with the instructions, maycause harmful interference to radio communications. However, there is no guarantee thatinterference will not occur in a particular installation. If this equipment does cause harmfulinterference to radio or television reception, which can be determined by turning the equipmentoff and on, the user is encouraged to try to correct the interference by one or more of thefollowing measures:

- Reorient or relocate the receiving antenna.
- Increase the separation between the equipment and receiver.
- Connect the equipment into an outlet on a circuit different from that to which the receiver is connected.
- Consult the dealer or an experienced radio/TV technician for help.

Caution: Any changes or modifications to this device not explicitly approved by manufacturer could void your authority to operate this equipment.

This device complies with part 15 of the FCC Rules. Operation is subject to the following two conditions:

(1)This device may not cause harmful interference, and (2) this device must accept any interference received, including interference that may cause undesired operation.

This equipment complies with FCC radiation exposure limits set forth for an uncontrolled environment. This equipment should be installed and operated with minimum distance 0cm between the radiator and your body.