



BAND 26. Upper Extended Band Edge Plot (3 M BW Ch.27025 QPSK\_RB15\_0)

F-TP22-03 (Rev. 06) Page 97 of 122





BAND 26. Upper Band Edge Plot (5 M BW Ch.27015 QPSK\_RB1\_Offset 24)

F-TP22-03 (Rev. 06) Page 98 of 122





BAND 26. Upper Band Edge Plot (5 M BW Ch.27015 QPSK\_RB25\_Offset 0)

F-TP22-03 (Rev. 06) Page 99 of 122





BAND 26. Upper Extended Band Edge Plot (5 M BW Ch.27015 QPSK\_RB25\_0)

F-TP22-03 (Rev. 06) Page 100 of 122





BAND 26. Upper Band Edge Plot (10 M BW Ch.26990 QPSK\_RB1\_Offset 49)

F-TP22-03 (Rev. 06) Page 101 of 122



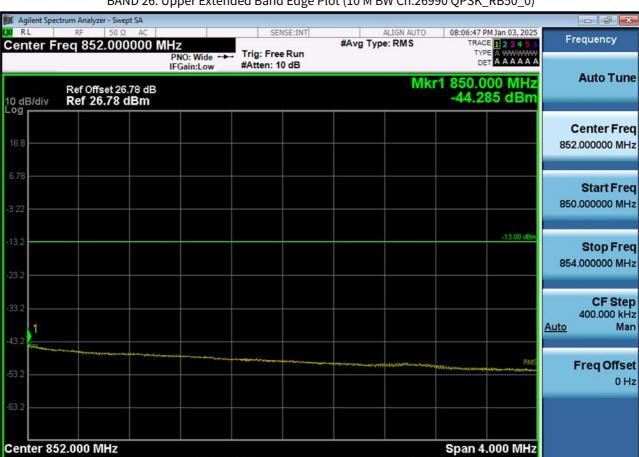


BAND 26. Upper Band Edge Plot (10 M BW Ch.26990 QPSK\_RB50\_Offset 0)

F-TP22-03 (Rev. 06) Page 102 of 122



#Res BW 100 kHz



#Sweep 2.000 s (1001 pts)

**#VBW 300 kHz** 

BAND 26. Upper Extended Band Edge Plot (10 M BW Ch.26990 QPSK\_RB50\_0)

F-TP22-03 (Rev. 06) Page 103 of 122

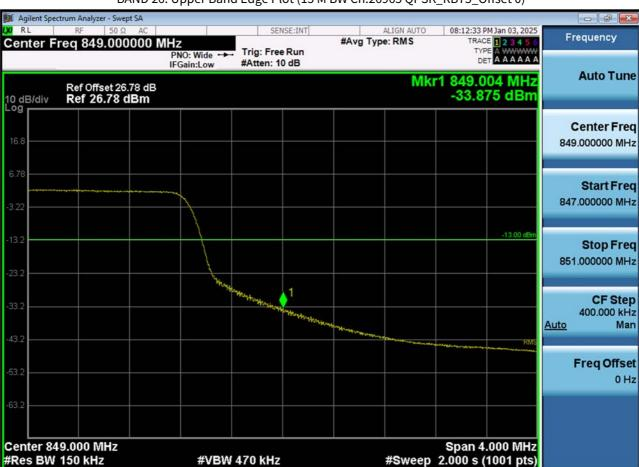




BAND 26. Upper Band Edge Plot (15 M BW Ch.26965 QPSK\_RB1\_Offset 74)

F-TP22-03 (Rev. 06) Page 104 of 122





BAND 26. Upper Band Edge Plot (15 M BW Ch.26965 QPSK\_RB75\_Offset 0)

F-TP22-03 (Rev. 06) Page 105 of 122

0 Hz

Span 4.000 MHz

#Sweep 2.000 s (1001 pts)



Center 852.000 MHz #Res BW 100 kHz

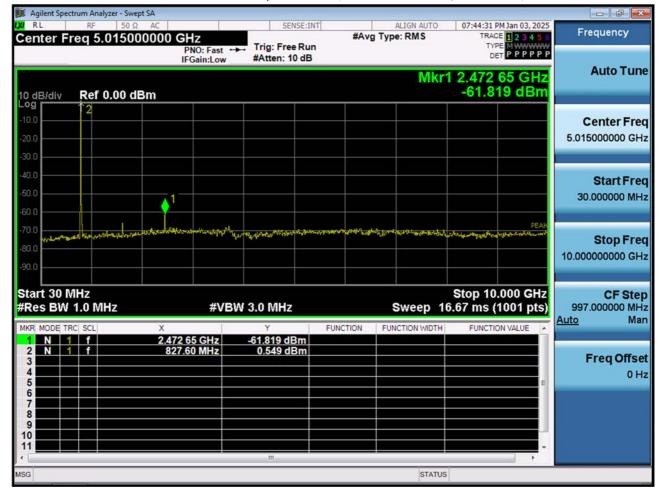


**#VBW 300 kHz** 

BAND 26. Upper Extended Band Edge Plot (15 M BW Ch.26965 QPSK\_RB75\_0)

F-TP22-03 (Rev. 06) Page 106 of 122

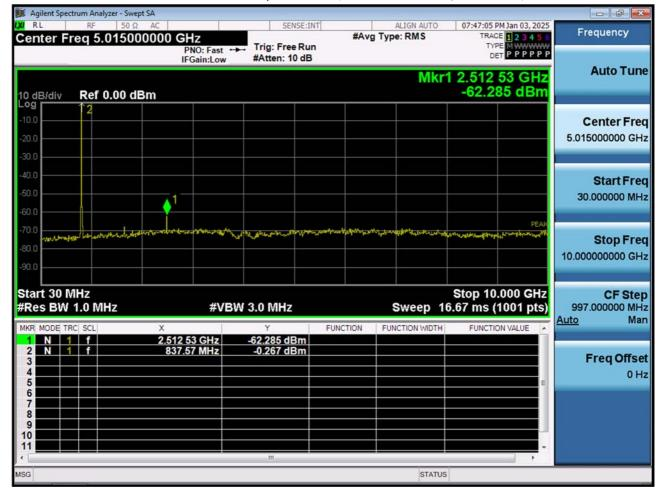




BAND 26. Conducted Spurious Plot (26797ch\_1.4 MHz\_QPSK\_RB 1\_0)

F-TP22-03 (Rev. 06) Page 107 of 122

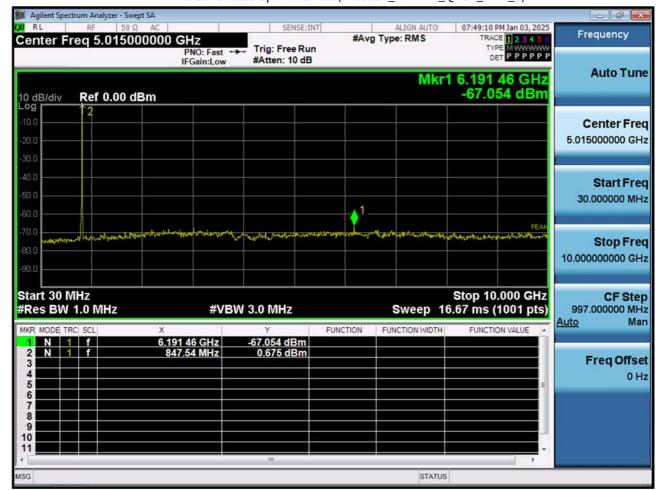




BAND 26. Conducted Spurious Plot (26915ch\_1.4 MHz\_QPSK\_RB 1\_0)

F-TP22-03 (Rev. 06) Page 108 of 122

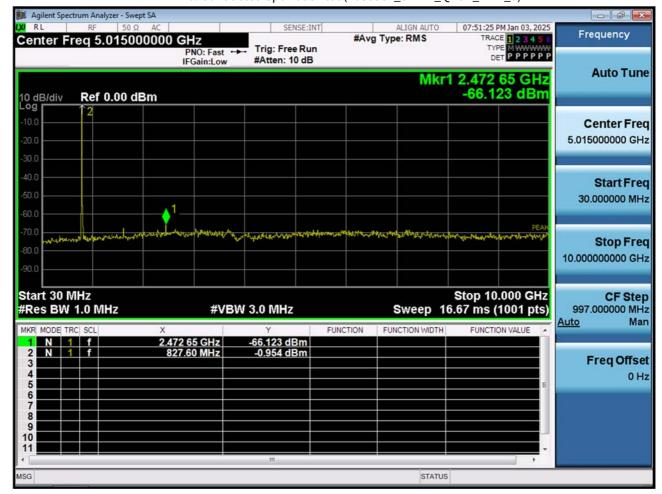




BAND 26. Conducted Spurious Plot (27033ch\_1.4 MHz\_QPSK\_RB 1\_0)

F-TP22-03 (Rev. 06) Page 109 of 122

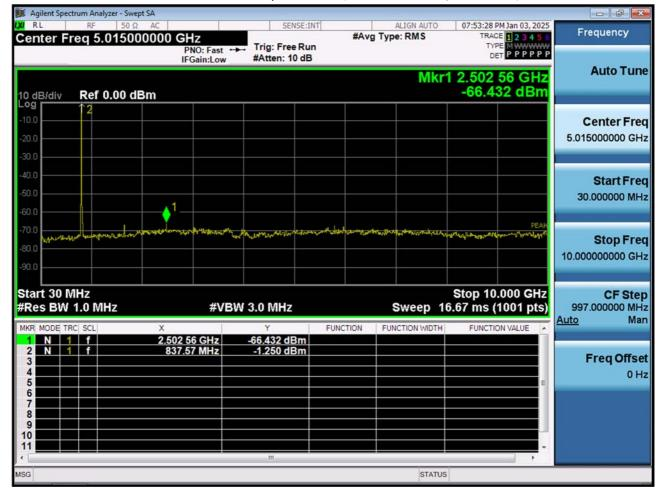




BAND 26. Conducted Spurious Plot (26805ch\_3 MHz\_QPSK\_RB 1\_0)

F-TP22-03 (Rev. 06) Page 110 of 122

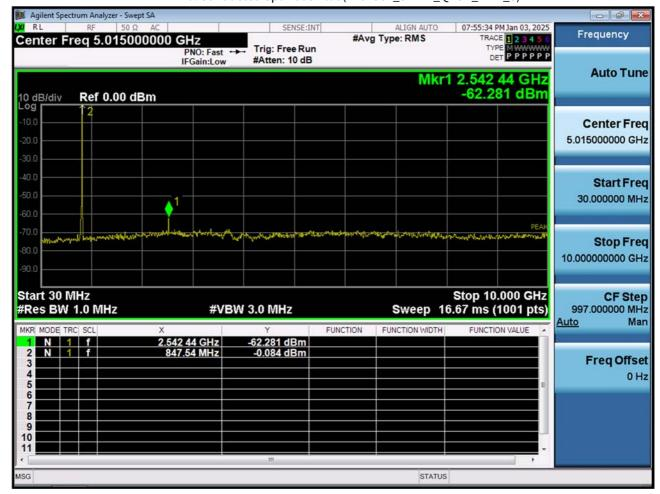




BAND 26. Conducted Spurious Plot (26915ch\_3 MHz\_QPSK\_RB 1\_0)

F-TP22-03 (Rev. 06) Page 111 of 122

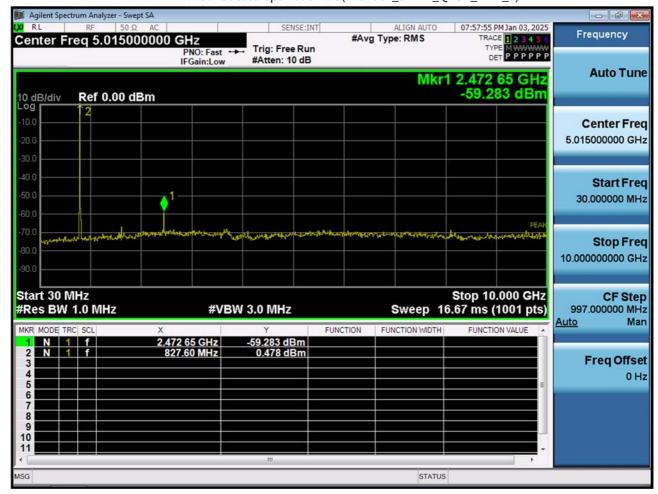




BAND 26. Conducted Spurious Plot (27025ch\_3 MHz\_QPSK\_RB 1\_0)

F-TP22-03 (Rev. 06) Page 112 of 122

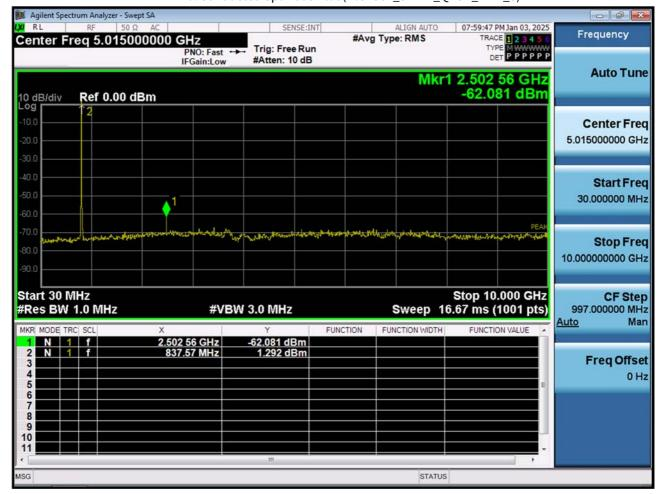




BAND 26. Conducted Spurious Plot (26815ch\_5 MHz\_QPSK\_RB 1\_0)

F-TP22-03 (Rev. 06) Page 113 of 122

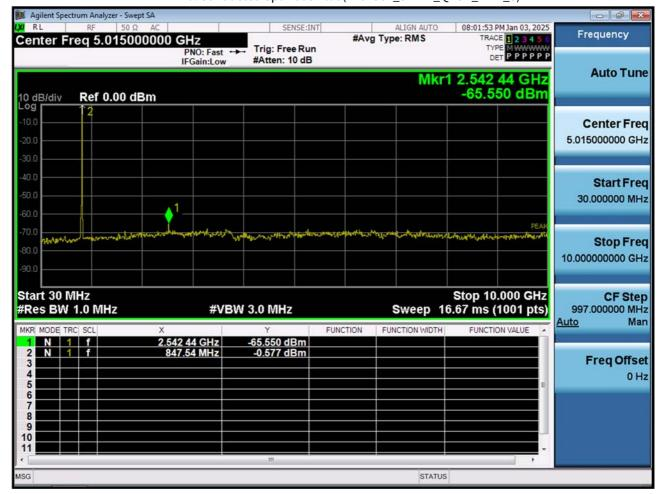




BAND 26. Conducted Spurious Plot (26915ch\_5 MHz\_QPSK\_RB 1\_0)

F-TP22-03 (Rev. 06) Page 114 of 122

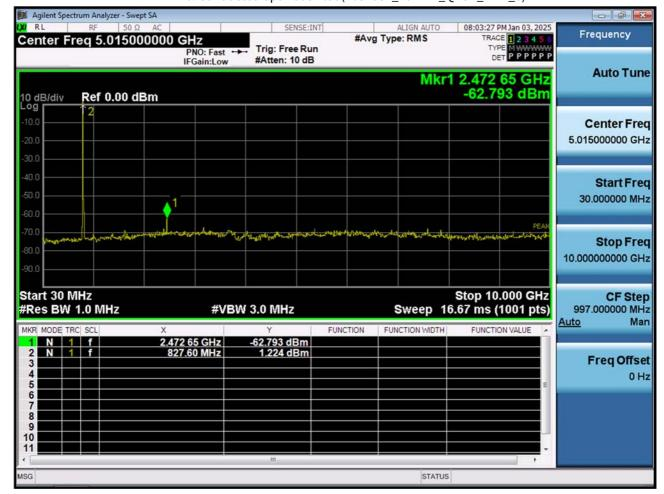




BAND 26. Conducted Spurious Plot (27015ch\_5 MHz\_QPSK\_RB 1\_0)

F-TP22-03 (Rev. 06) Page 115 of 122

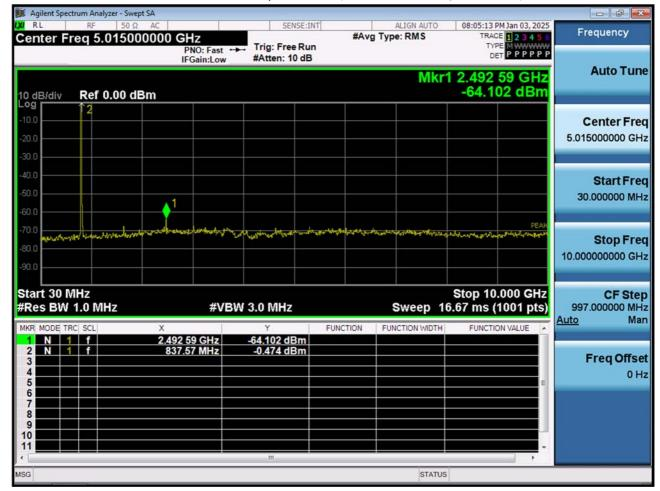




BAND 26. Conducted Spurious Plot (26840ch\_10 MHz\_QPSK\_RB 1\_0)

F-TP22-03 (Rev. 06) Page 116 of 122

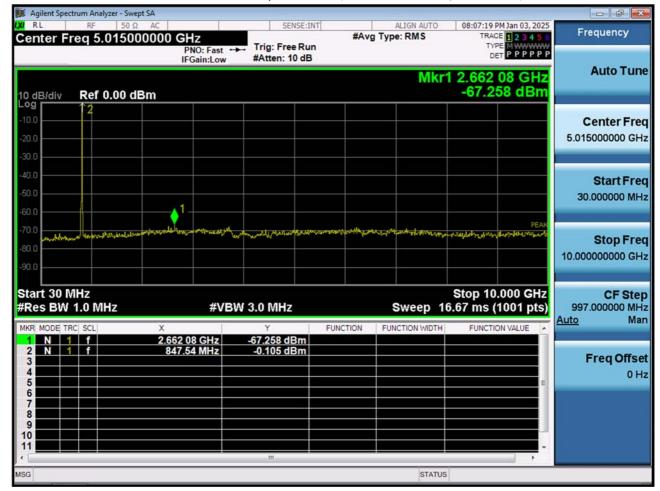




BAND 26. Conducted Spurious Plot (26915ch\_10 MHz\_QPSK\_RB 1\_0)

F-TP22-03 (Rev. 06) Page 117 of 122

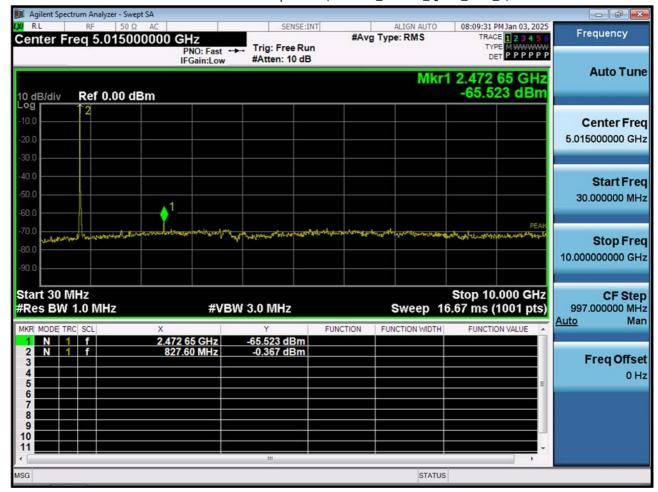




BAND 26. Conducted Spurious Plot (26990ch\_10 MHz\_QPSK\_RB 1\_0)

F-TP22-03 (Rev. 06) Page 118 of 122

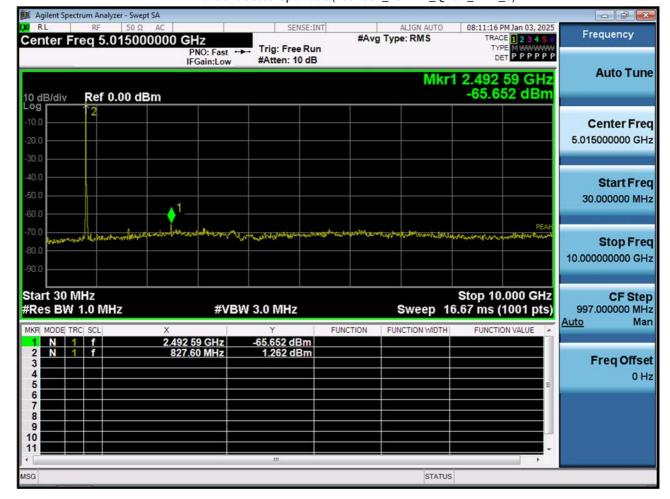




BAND 26. Conducted Spurious (26865ch\_15 MHz\_QPSK\_RB 1\_0)

F-TP22-03 (Rev. 06) Page 119 of 122

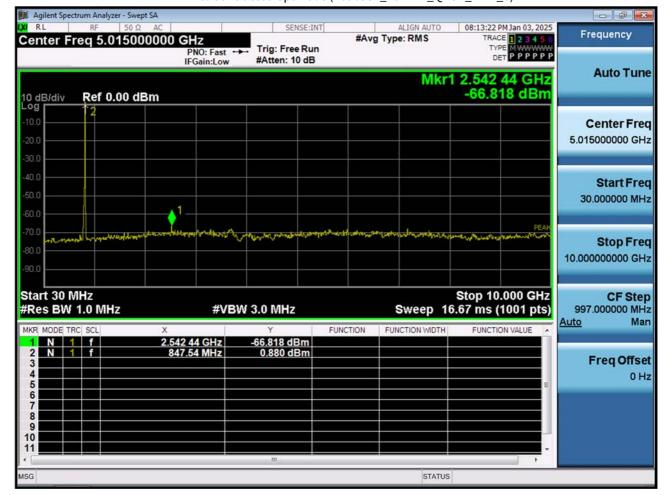




BAND 26. Conducted Spurious (26915ch\_15 MHz\_QPSK\_RB 1\_0)

F-TP22-03 (Rev. 06) Page 120 of 122





BAND 26. Conducted Spurious (26965ch\_15 MHz\_QPSK\_RB 1\_0)

F-TP22-03 (Rev. 06) Page 121 of 122



## 10. ANNEX A\_ TEST SETUP PHOTO

Please refer to test setup photo file no. as follows;

No.	Description
1	HCT-RF-2501-FC043-P

F-TP22-03 (Rev. 06) Page 122 of 122