
## EXHIBIT D - TEST SETUP PHOTOGRAPHS Type II + Adapter 1:

**Conducted Emissions Front View** 



**Conducted Emissions Side View** 



Type II + Adapter 2:

## **Conducted Emissions Front View**



**Conducted Emissions Side View** 




Type I + Adapter 1:

Radiated Emissions 9k-30MHz Parallel View



Radiated Emissions 9k-30MHz Perpendicular View



Radiated Emissions 9k-30MHz Ground-parallel View




Radiated Emissions 30M-1G View



Type II + Adapter 1:

Radiated Emissions 9k-30MHz Parallel View



Radiated Emissions 9k-30MHz Perpendicular View



Radiated Emissions 9k-30MHz Ground-parallel View



Radiated Emissions 30M-1GHz View

