颜色: PANTONE 2727U

This device complies with part 15 of the FCC rules. Operation is subject to the following t

any interference received, including interference that may cause undesired operation.

conditions: (1) This device may not cause harmful interference, and (2) this device must accept

Any changes or modifications not expressly approved by the party responsible for compliance

Note: This equipment has been tested and found to comply with the limits for a Class B digital

The FCC Statement of Exposure to RF and the SAR limit for the United States (FCC) is 1.6 W/kg

and can radiate radio frequency energy and, if not installed and used in accordance with

Increase the separation between the equipment and receiver.


Contact with the provider or a radio f TV technician for help.

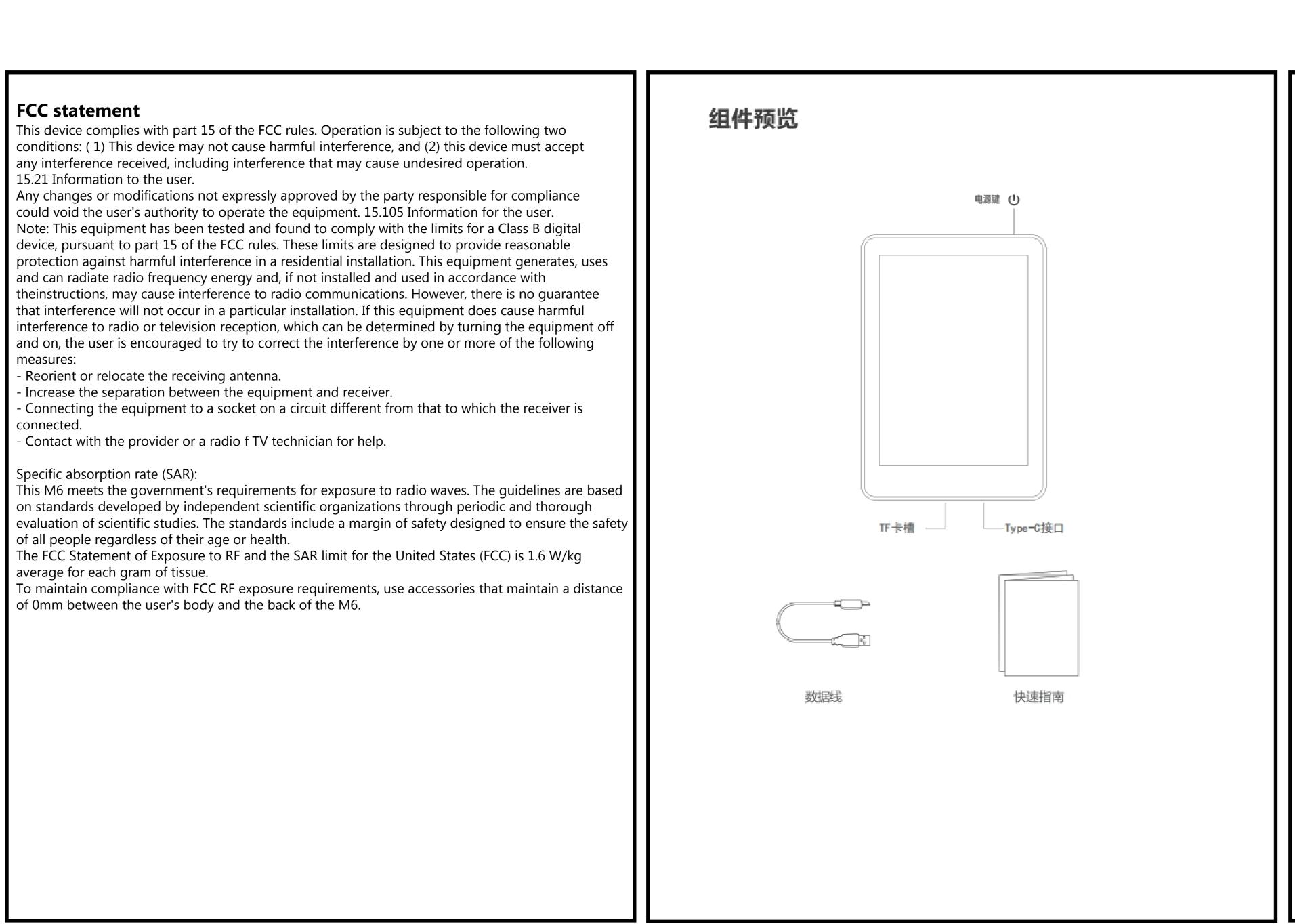
of 0mm between the user's body and the back of the M6.

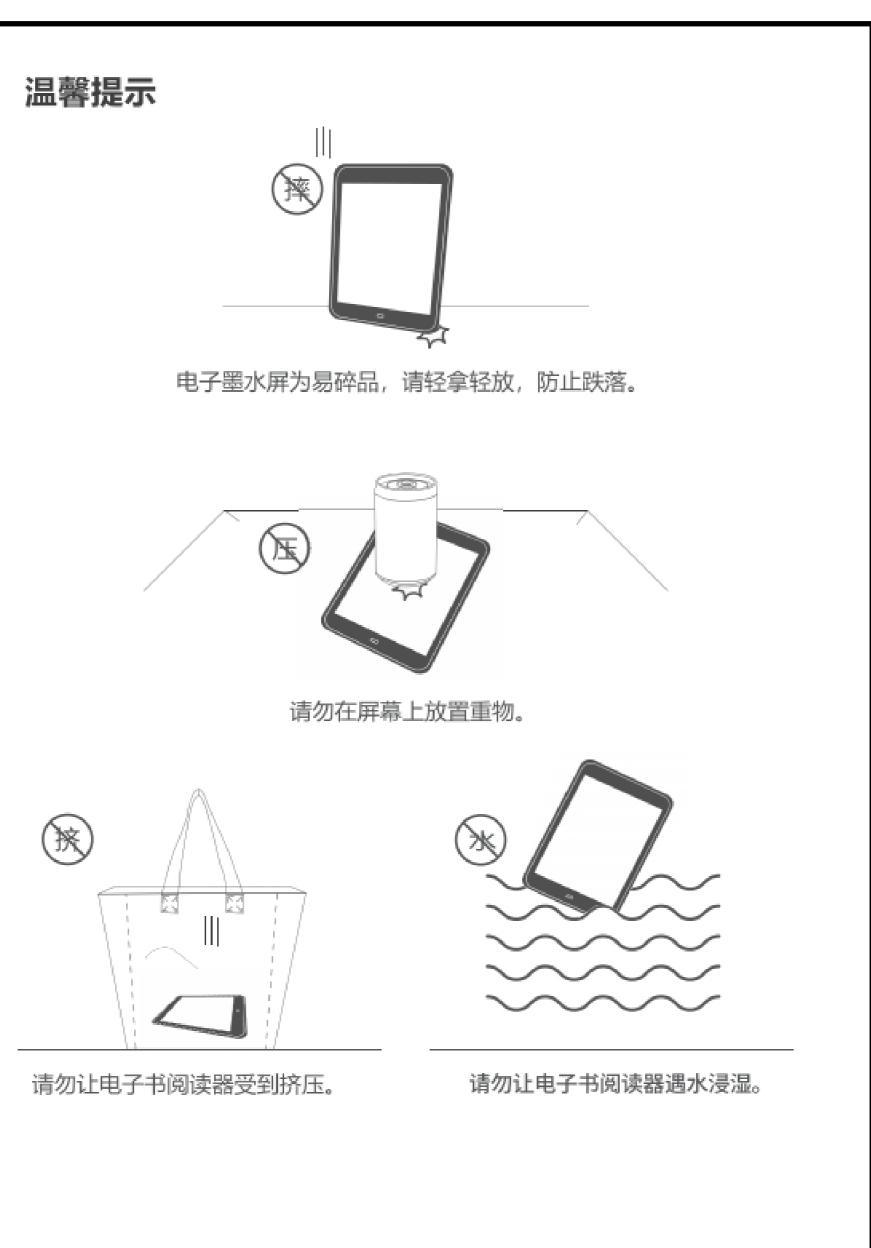
of all people regardless of their age or health.

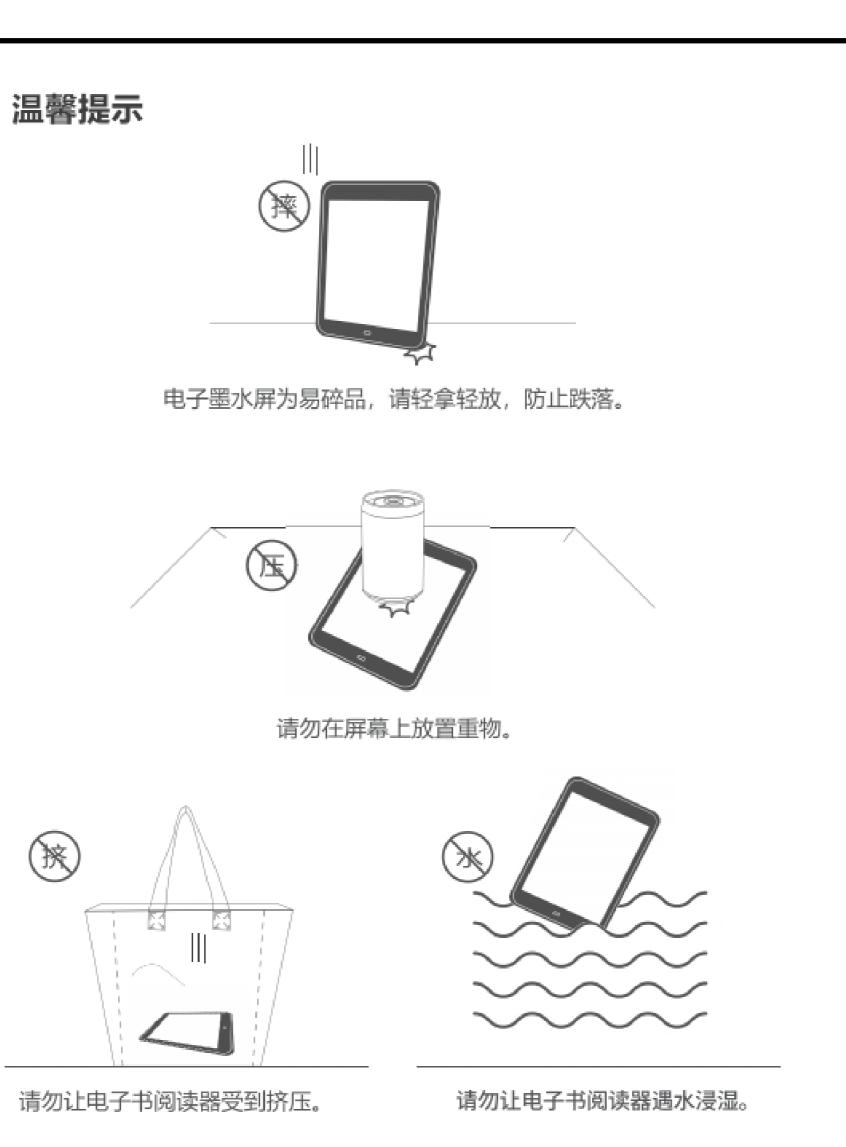
average for each gram of tissue.

尺寸:宽74mm*高100(骑马订)









基本操作指南

1、导入书籍 然后打开设备中的【文件管理器】,按相应的分类找到已写

址或扫描二维码进行文件传输。

2、导入词典

书籍,点击【Aa】进入字体设置即可。

4、下载安装第三方App

可在【应用商店】或使用【浏览器】搜索下载喜欢的第三方App,再根据设备提示完 成安装。为保证电子墨水屏的浏览效果,建议您下载使用阅读类型的App。

为更好适配电子墨水屏的在线浏览效果,当您正在使用浏览器或第三方App时,建议 点击开启【A2】极速刷新,可以有效减少闪屏。

6、更换笔尖(仅限支持手写笔的机型)

更换笔尖时,先用笔尖夹将原笔尖轻轻夹出,再插入新笔尖。

技巧一:点击顶栏的【任务管理】,及时清理多余任务窗口。

技巧二:在【应用】模块,点击左侧的【雪花】图标,进入后台应用管理,减少不必

若使用电源适配器供电,则应配套使用获得CCC认证并满足标准要求的电源适配器 注意!如果电池更换不当会有爆炸危险,只能用同样类型或等效类型的电池来更换。

所有涉及产品的投诉都将通过授权服务中心进行验证和确认。识别后,将会把设备

申请保修服务前,您需要提供购买证明(发票、收据等),指明购买日期和电子书 阅读器的型号名称,对有缺陷的电子书阅读器提出索赔须在保修期内

在维修电子书阅读器时,我们不保证仍保留电子书阅读器原先的数据。因此,我们 建议您在回寄维修之前,提前做好数据备份。

我们的保修义务。被我们更换下来的电子书阅读器及部件,它们的所有权将归属我

Data wire

Power Button ()

TF card slot ____ Type-C slot

Quick start guide

SchematicDiagram

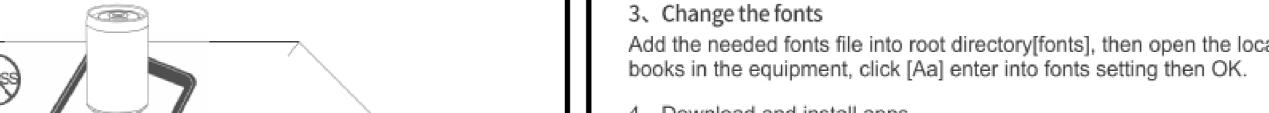
E-ink screen is easy to Fragile Please carry it carefully to avoid of fall.

Do not place heavy objects on the screen.

Warm Tips:

Do not be crushed the e-book

reader by other objects.



Please don' t make the device be

Download and install apps

Method 1: By USB cable, use the cable connect the device to PC, copy the

books into the device root directory folder-Books, then open the [file manager

in the ebook reader and you will find the loaded books, you can also classify

Method 2: Wifi transfer books, find the [wifi book transfer] in app page, after

instruction(be make sure the PC and device in same wifi router)

open it, enter the address or scan QR code transfer the documents as per the

Copy the Dictionary content to root directory[Dict], you can check the version from

"Dictionary apps" in the device (the Dictionary contents have to download by user)

E-ink screen, we advise you download the reading app or optimized app based on E-ink screen

Basic operating guidance

To be better adapt the online view effect of E-ink screen, we advise you turn on A2 super speed refreshing mode when you surfing web browser or any third party apps, this can reduce the screen flashing effectively

Renewal nib (for support pen version only)

7. Power save technique

Technique 1: click the [Task manage] at top bar, clean the spare task windows in time Technique 2: click the left side [Snow] icon in the [Application] module, then enter into backstage application manage, reduce the unnecessary backstage starting.

Use a power adapter to supply power, you should use a power adapter that has obtained CCC certification and meets the standard requirements. Attention! If the battery is improperly replaced, there will be a danger of explosion, and it can only be replaced with a battery of the same or equivalent type.

Honor customers:

Firstly many thanks for you purchase our Meebook series E-book reader, please make ensure that you already read the quick start guidance before start the equipment Please contact the distributors to obtain the support if meeting equipment failure.

maintenance guarantee scope

start from the day that you purchased from distributors, you have right to use out maintenance guarantee service. But the maintenance guarantee service provided by us can't extend the whole maintain guarantee time limit.

scope not include consumable parts and abrasive parts, example battery can't be singly

used parts finally because use consumable.

We provide free cost maintenance service, or replace new machine for you according the ngnts of the E-book reader and parts which be replaced by us belong to our company.

Before apply maintain guarantee, you need provide purchase proof (invoice and receipts, etc), point out the purchase date and model/name for E-book reader, the claim for the

(1)this device may not cause harmful interference, and (2) this device must accept any interference received, including interference that may cause undesired operation.

If you find the reader occur manufacture materials or technology defaults within 12 months

The maintenance guarantee scope not include the optional accessories, and the fault/damag caused by incorrect operating, error use or third party operations. The maintain guarantee

maintenance guarantee clauses

All products relate to complain will be verified and confirmed by the authorized service center. After discriminated, we will send the equipment to maintain or replace the

non-defect equipment.

Execute maintenance guarantee E-book with defects should be in maintenance guarantee period.

When maintenance the E-book reader, we can't guarantee that still keep the original data of E-book reader. So, we advise you do well at data backup in advance before transport back the equipment for maintenance.

This device complies with Part 15 of the FCC Rules. Operation is subject to the following two conditions:

保修卡 Warranty card

カスプランジ 換货 维修 Naintenance Return L...

Address Road, Xixiang, Bao'an Disctrict, Shenzhen, PRC. 518102

Email:meebook@haoqingtech.com

官方售后地址 Room 405,Zongtai Future Building, No 2007 Baoyuan

客服热线 86-755-23577449

MEEBOOK