

1: EUT PHOTO

1.1 EUT Photograph Of Connecting Cable Power Supply:



1.2 EUT Photograph For Lithium Battery Powered:



2 : Test Setup Photo

2.1 Test Positions For Head SAR:

The Body SAR is tested at the following 5 test positions with the distance =0mm between the EUT and the phantom bottom to support Head SAR compliance:




Figure 2.1-1 Front side 0mm


Figure 2.1-2 Back side 0mm



Figure 2.1-3 Left side 0mm



Figure 2.1-4 Right side 0mm



2.2 Test Positions For Body SAR:

According to the antenna position, the Body SAR is tested at the following 4 test positions all with the distance =0mm between the EUT and the phantom bottom:

