Antenna Test Report

Report No. : SSP24040116-2A

Manufacturer : Shenzhen Loyal Electronics Co., Ltd.

Product Name : 2.4GHz Antenna

Model Name : D1037E10Z

Test Standard : IEEE 149-1979

Tested Date : 2024-03-26

Issued Date

: William Liu(Engineer)

Lahm Pang (Managar) **Tested By**

Approved By Lahm Peng (Manager)



Shenzhen CCUT Quality Technology Co., Ltd.

1F, Building 35, Changxing Technology Industrial Park, Yutang Street, Guangming District, Shenzhen, Guangdong, China; (Tel.:+86-755-23406590 website: www.ccuttest.com)

This test report is limited to the above client company and the product model only. It may not be duplicated without prior permitted by Shenzhen CCUT Quality Technology Co., Ltd.

Page 1 of 4 Antenna Test Report

1. General Information

1.1 Product Information

Manufacturer:	Shenzhen Loyal Electronics Co., Ltd.		
Address of Manufacturer:	No.5, First Industry Park, Shanmen Songgang, Baoan, Shenzhen, Guangdo China		
Product Name:	2.4GHz Antenna		
Model Name:	D1037E10Z		
Frequency Range:	2400MHz - 2483.5MHz		
Type of Antenna:	PCB Antenna		
Antenna Gain:	0dBi (Max.)		
Impedance:	50 ohm		
	Antenna Photo & Length(mm)		
Antenna View:	11. 48 1. 99		

Report No: SSP24040116-2A

1.2 Test Standard

All measurements contained in this report were conducted with standards IEEE 149-1979 for IEEE Standard Test Procedures for Antennas.

1.3 Test Facilities

		Shenzhen CCUT Quality Technology Co., Ltd.	
	Laboratory Name:	1F, Building 35, Changxing Technology Industrial Park, Yutang Street,	
		Guangming District, Shenzhen, Guangdong, China	
	All measurement facilities used to collect the measurement data are located at 1F, Building 35, Changxi Technology Industrial Park, Yutang Street, Guangming District, Shenzhen, Guangdong, China.		

Antenna Test Report Page 2 of 4

2. OTA Test

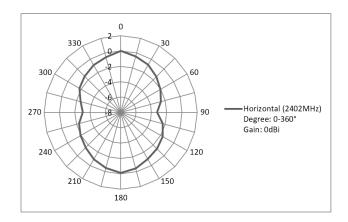
2.1 Gain

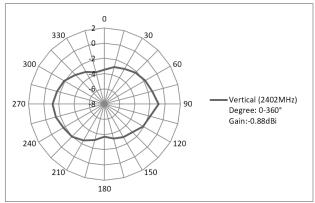
Frequency	Peak Gain (dBi)	Polarity
2402MHz	0	Horizontal
2402MHz	-0.88	Vertical
2442MHz	-1.47	Horizontal
2442MHz	-2.02	Vertical
2480MHz	-2.46	Horizontal
2480MHz	-2.98	Vertical

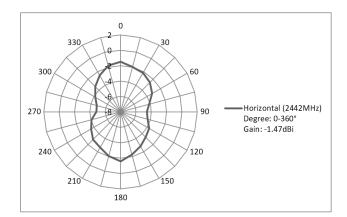
Report No: SSP24040116-2A

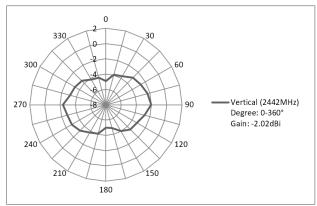
Antenna Test Report Page 3 of 4

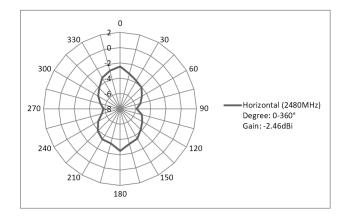
2.2 Radiation Pattern View

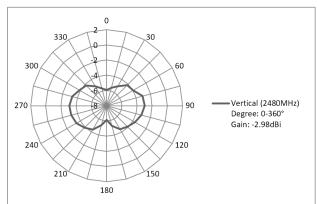












***** END OF REPORT *****

Antenna Test Report Page 4 of 4