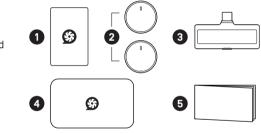
### Boost Productivity with IPEVO AI BOBA & Vurbo.ai

Enhance your experience with IPEVO AI BOBA and Vurbo.ai for real-time transcription, translation, text enhancement, and meeting summarization.

- 1. License: Vurbo.ai license card
- 2. Wearable Voice Receiver x 2
- 3. Wireless AI Connector x 1
- 4. Charging case x 1
- 5. Quick start guide



All trademarks, logos, and brands are the property of their respective owners and are used for identification purposes only.

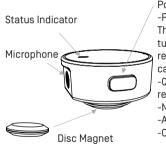


Do not use/store the product in the following environments:

- Near heat sources
- Locations with high humidity
- · Sandy or dusty place

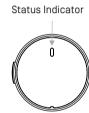
#### Get to Know Your IPEVO AI BOBA

#### Wearable Voice Receiver Introduction



Power / Noise reduction Button -Press and hold to turn on/off. The wearable voice receiver turns on automatically when removed from the charging case.

- -Quick press to select noise reduction mode.
- -Noise Reduction
- -Al Noise Reduction
- -Off

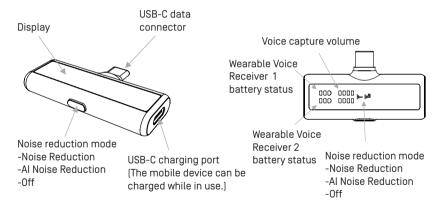


-Green: Connected to Wireless Al Connector

- -Flashing green: Disconnected
- -Flashing Red: charging
- -Off: Turn off or fully charged

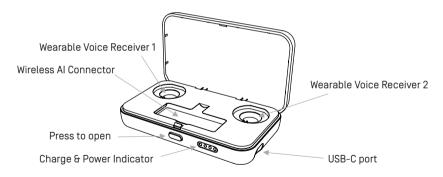


#### **Wireless AI Connector Introduction**



### **Charging Case Introduction**

For optimal performance, fully charge the transmitters before use. The transmitters can charge in the case, and a full charge lasts about 8 hours. The fully charged case can recharge both transmitters up to three times.

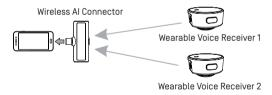


#### Start to Use Your IPEVO AI BOBA

Step 1:

Connect Wireless Al Connector to your mobile device.

Auto-pairs when turned on.



#### \*The optimal voice capture distance is 20 cm for clear audio.

#### Step 2:

Clipping your magnetic wearable voice receiver.



### Start Your Vurbo.ai Exploration





Transcribe



**Text Assistant** 



2-Way Translation



Al Chat

# Transcribe, Translate, & Summarize Any Conversation With Al.

- 1. Download Vurbo.ai on the website.
- Log in to Vurbo.ai with your IPEVO account and password.
- First-time users need to create an IPEVO account.
- 3. Enter your product key to add a license.
- 4. Begin exploring Vurbo.ai.

For more information, visit https://vurbo.ai/ to learn about its powerful capabilities.



#### Importer / Importeur / 進口商 / 进口商

亞洲

愛比科技股份有限公司

台北市內湖區南京東路六段 348 號 1樓

#### Europe

IPEVO B.V.

Beursplein 37, 3011AA Rotterdam, the Netherlands

#### **United States**

IPEV0 Inc.

440 N. Wolfe Road, Sunnyvale, CA 94085, USA

#### 中国

爱比沃 [上海] 科技有限公司 200051

上海市松江区茸兴路 285 号 6 栋 109 室

#### United Kingdom

IPEV0 Ltd.

2, Nichols Green, Montpelier Road, Ealing, London, W5 2QU, United Kingdom

#### Contact information / Kontaktinformationen / 聯絡資訊 / 联系信息

Customer Service Manager / Kundenservice-Manager

Email: cs@ipevo.com

#### Manufacturer / Hersteller / 製造商 / 制造商

#### IPEVO Corp.

Address: 1F., No.348, Sec. 6, Nanjing E. Rd., Neihu Dist., Taipei City 11470, Taiwan Phone number: +886-2-55508686

#### Product Information / 產品資訊 / 产品信息

## PRODUCT/產品/产品:

Vurbo.ai-powered compact wireless mic IPEVO AI 無線行動麥克風 [1 對 2] IPEVO AI 无线移动麦克风 [1 拖 2]

#### MODEL/型號/型号:

CSC2-03IP

#### CHARGING CASE / 充電艙 / 充电舱 INPUT / 輸入 / 输入:5V=500mA

CELL CAPACITY / 電池容量 / 电池容量: 1000mAh RATED POWER / 額定功率 / 额定功率: 2.5W

## WEARABLE VOICE RECEIVER / 穿戴式語音接收器 / 穿戴式语音接收器

INPUT / 輸入 / 输入 : 5V = 100mA CELL CAPACITY / 電池容量 / 电池容量 : 120mAh RATED POWER / 額定功率 / 额定功率 : 0.5W

#### FCC Declaration

#### Federal Communications Commission (FCC) Statement

This equipment has been tested and found to comply with the limits for a Class B digital device, pursuant to part 15 of the FCC Rules. These limits are designed to grovide reasonable protection against harmful interference in a residential installation. This equipment generates, uses and can radiate radio frequency energy and, if not installed and used in accordance with the instructions, may cause harmful interference to radio communications. However, there is no quarantee that interference will not occur in a particular installation. If this equipment does cause harmful interference to radio or television reception, which can be determined by turning the equipment off and on, the user is encouraged to try to correct the interference by one or more of the following measures:

- · Reorient or relocate the receiving antenna.
- Increase the separation between the equipment and receiver.
- . Connect the equipment to an outlet on a circuit different from that to which the receiver is connected.
- Consult the dealer or an experienced radio/TV technician for help.

Caution: Any changes or modifications to this device not explicitly approved by the manufacturer could void your authority to operate this equipment.

This device complies with part 15 of the FCC Rules. Operation is subject to the following two conditions:

11)This device may not cause harmful interference, and (2)this device must accept any interference received, including interference that may cause undesired operation.

This equipment complies with ECC radiation exposure limits set forth for an uncontrolled environment. This equipment should be installed and operated with a minimum distance of 0cm between the radiator and your body.













#### CAN ICES-003(B)/NMB-003(B)

ISED Statement

-English: This device contains licence-exempt transmitter(s)/receiver(s) that comply with innovation. Science and Economic Development Canada's licenceexempt RSS(s). Operation is subject to the following two conditions:

(1)This device may not cause interference.

(2) This device must accept any interference, including interference that may cause undesired operation of the device

This device meets the exemption from the routine evaluation limits in section 2.5 of Rss 102 and compliance with RSS 102 RF exposure, users can obtain Canadian information on RF exposure and compliance.

This equipment complies with Canada's radiation exposure limits set forth for an uncontrolled environment.

This equipment should be installed and operated with a minimum distance of 0cm between the radiator & your body.

-French:Cet appareil contient des émetteurs/récepteurs exempts de licence qui son toppformes aux CNR exempts de licence d'innovation. Sciences et Développement économique Canada Le fonctionnement est soumis aux deux conditions suivantes :

(1) Cet appareil ne doit pas causer d'interférences.

(2) Cet appareil doit accepter toute interférence, y compris les interférences susceptibles de provoquer un fonctionnement indésirable de l'appareil.

Cet appareil est conforme à l'exemption des limites d'évaluation courante dans la section 2.5 du CNR-102 et conformité avec RSS-102 de l'exposition aux RE, les utilisateurs peuvent obtenir des données capadiennes sur l'exposition aux champs RF et la conformité

Cet équipement est conforme Canada limites d'exposition aux radiations dans un environnement non contrólé.

Cet équipement doit être installé et utilisé avec une distance minimale de 0 cm entre leradiateur et votre corps.





This symbol on the product, in the user manual or on the packaging means that your electrical and electronic devices should be disposed of separate from household waste at the end of their life cycle. There are separate collection systems for recycling in the EU.