Appendix D

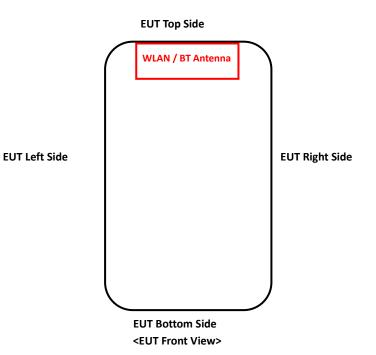
CN23JYNK 003



Produkte Products

Page 1 of 5

Antenna Location



The separation distance for antenna to edge:

Antenna	To Left Side	To Right Side	To Top Side	To Bottom Side
	(mm)	(mm)	(mm)	(mm)
WLAN / BT	25.9	25.9	4.2	120



Photographs of SAR Setup



Front Face of EUT with 0 cm Gap



Rear Face of EUT with 0 cm Gap



Left Side of EUT with 0 cm Gap



Right Side of EUT with 0 cm Gap



Top Side of EUT with 0 cm Gap



Front Face of EUT with 10mm Gap


Appendix D

CN23JYNK 003

TÜVRheinland®

Produkte Products

Page 3 of 5





Right Side of EUT with 10mm Gap



Top Side of EUT with 10mm Gap



SAM-Twin VS. 0
SAM-Twin VS. 0
S. N. 1811
S.

Front Face of EUT + Probe with 0 cm Gap





Left Side of EUT + Probe with 0 cm Gap



Right Side of EUT + Probe with 0 cm Gap



Top Side of EUT + Probe with 0 cm Gap



Front Face of EUT + Probe with 10mm Gap

CN23JYNK 003


TÜVRheinland®

Produkte Products


Page 5 of 5



Rear Face of EUT + Probe with 10mm Gap



Left Side of EUT + Probe with 10mm Gap



Right Side of EUT + Probe with 10mm Gap



Top Side of EUT + Probe with 10mm Gap