DUT and SAR Set-up Photos

Overall Dimensions



Front View of the DUT



Rear View of the DUT




Setup Photos Vertical Edge 1 Center Line (Top) Horizontal Line Edge 2 (Right)

Edge 4 (Left)

> Edge 3 (Bottom)


Head Exposure Conditions

Next to Mouth




Body-worn Exposure Conditions

Rear





Front





Edge 3





Antenna Location

