

6W GU10 RGB+CCT LED Spotlight Model No.: FUT106



Features



RGB+CCT 16 Millions of colors to choose



Color temperature 2700K~6500K



Dim brightness/ Saturation



Signal transmitting & Modes synchronization



2.4G RF wir technology 2.4G RF wireless transmission



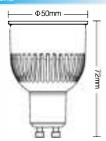
Remote control Control distance 30m



Smartphone APP control (2.4GHz gateway is needed)



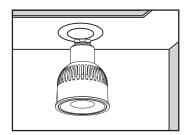
Support third party voice control (2.4GHz gateway is needed)



6W GU10 RGB+CCT LED Spotlight
Model No.: FUT106
Voltage: 100-240V~ 50/60Hz Rated
Current: 0.11A
Working Temp.:-10~40°C
Color Temp.: 2700K~6500K
Luminous Efficiency: 90LM/W
Luminous Flux: 550LM
CRI: >80 PF: 0.55
Lifespan: 50000h
Beam Angle: 30°
RF: 2.4GHz
Control Distance: 30m
Product Weight: 69g

Instructions

Step 1
Put the light bulb in the suitable lighting fixture.



⚠ NOTE:


For lamps with a weight significantly higher than that of the lamps for which they are a replacement, attention should be drawn to the fact that the increased weight may reduce the mechanical stability of certain luminaires and lampholders and may impair contact making and lamp retention.

Dynamic Mode Sheet

| Number | Dynamic Mode | Brightness / Saturation / Speed |
|--------|------------------------|---------------------------------------|
| 1 | Mardi Gras | |
| 2 | Automatic color change | |
| 3 | Sam | |
| 4 | Gemstone | |
| 5 | Twilight | Adjustab l e |
| 6 | American | |
| 7 | Fat Tuesday | |
| 8 | Party | |
| 9 | Slow Color Splash | |

Step 2: Link/Unlink

Compatible with these remote controls (Purchased separately)



WL-Box1

NOTE:

Lighting can be working after linking with remote; for more details, pls read the remote instruction.

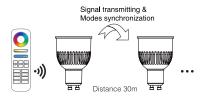
Signal transmitting & Modes synchronization

Signal transmitting

One lighting fixture can transmit the signals from the remote control to another lighting fixture within 30m, as long as there is a lighting fixture within 30m, the remote control distance can be limitless.

Modes synchronization

Different lighting fixture can work synchronously when they are started at different times, controlled by the same remote, under same dynamic mode and within 30m distance.



- 1. When install the lighting fixtures, pls switch off the power to make sure the safty.
- 2. Please check whether the input voltage supply is in accordance with the lighting fixtures.
- 3. Non-professional user cannot dismantle the lighting fixtures directly, otherwise, it may cause fire and electric shock.
- 4. Please do not use lighting fixtures around the mental area and high magnetic field, otherwise, it will badly affect the control distance.



Lamp not suitable for use under moisture



Can not connect with dimmable electric circuit, please use remote to dimi lighting

FCC Warning Statement

Changes or modifications not expressly approved by the party responsible for compliance could void the user's authority to operate the equipment.

This equipment has been tested and found to comply with the limits for a Class B digital device, pursuant to Part 15 of the FCC Rules. These limits are designed to provide reasonable protection against harmful interference in a residential installation. This equipment generates uses and can radiate radio frequency energy and, if not installed and used in accordance with the instructions, may cause harmful interference to radio communications. However, there is no guarantee that interference will not occur in a particular installation. If this equipment does cause harmful interference to radio or television reception, which can be determined by turning the equipment off and on, the user is encouraged to try to correct the interference by one or more of the following measures: - - Reorient or relocate the receiving antenna.

- - Increase the separation between the equipment and receiver.
- - Connect the equipment into an outlet on a circuit different from that to which the receiver is connected.
- - Consult the dealer or an experienced radio/TV technician for help.

This device complies with part 15 of the FCC rules. Operation is subject to the following two conditions (1) this device may not cause harmful interference, and (2) this device must accept any interference received, including interference that may cause undesired operation.

Made in China



FCC WARNING

This device complies with part 15 of the FCC Rules. Operation is subject to the following two conditions: (1) this device may not cause harmful interference, and (2) this device must accept any interference received, including interference that may cause undesired operation. Any changes or modifications not expressly approved by the party responsible for compliance could void the user's authority to operate the equipment.

NOTE: This equipment has been tested and found to comply with the limits for a Class B digital device, pursuant to Part 15 of the FCC Rules. These limits are designed to provide reasonable protection against harmful interference in a residential installation. This equipment generates, uses and can radiate radio frequency energy and, if not installed and used in accordance with the instructions, may cause harmful interference to radio communications. However, there is no guarantee that interference will not occur in a particular installation. If this equipment does cause harmful interference to radio or television reception, which can be determined by turning the equipment off and on, the user is encouraged to try to correct the interference by one or more of the following measures:

- -- Reorient or relocate the receiving antenna.
- -- Increase the separation between the equipment and receiver.
- -- Connect the equipment into an outlet on a circuit different from that to which the receiver is connected.
- -- Consult the dealer or an experienced radio/TV technician for help.

To maintain compliance with FCC's RF Exposure guidelines, This equipment should be installed and operated with minimum 20cm distance between the radiator and your body: Use only the supplied antenna.