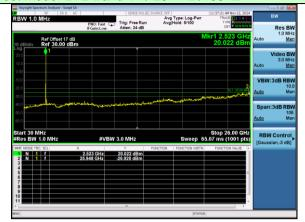
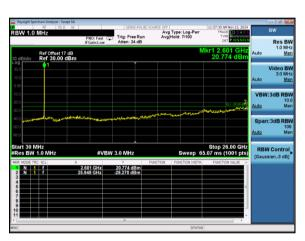
Test Mode: LTE Band 41/ 20MHz /1RB

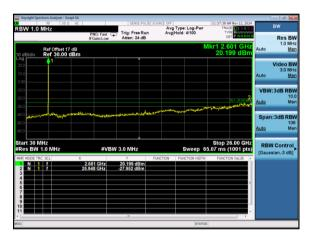


Test Mode: LTE Band 41 / 20MHz /100RB

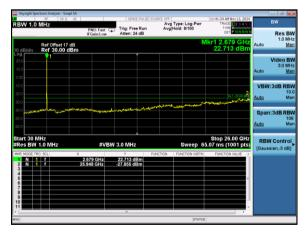


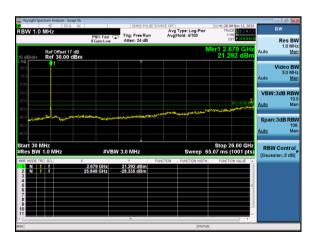
Lowest channel





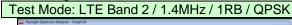
Middle channel





Highest channel

Band Edge







Lowest channel

Highest channel

Test Mode: LTE Band 2 / 1.4MHz / 6RB / QPSK



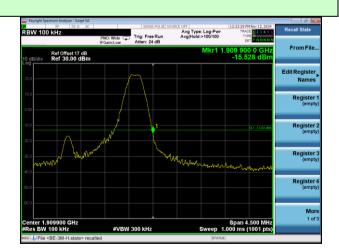


Lowest channel

Highest channel

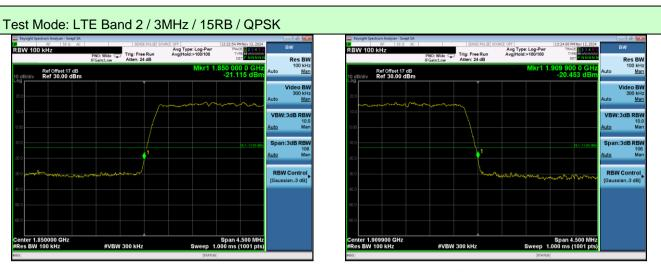
Test Mode: LTE Band 2 / 3MHz / 1RB / QPSK





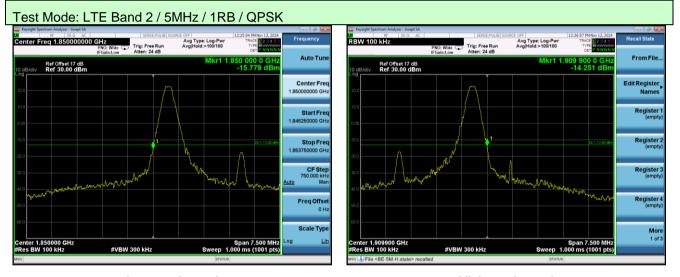
Lowest channel

Highest channel



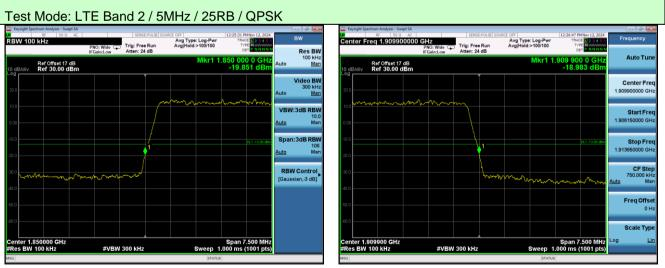
Lowest channel

Highest channel

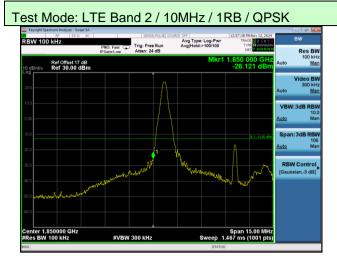


Lowest channel

Highest channel



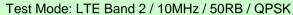
Highest channel

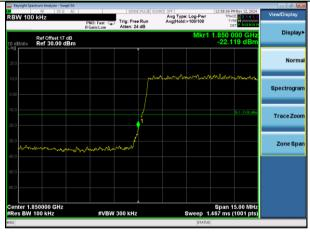




Lowest channel

Highest channel







Lowest channel

Highest channel

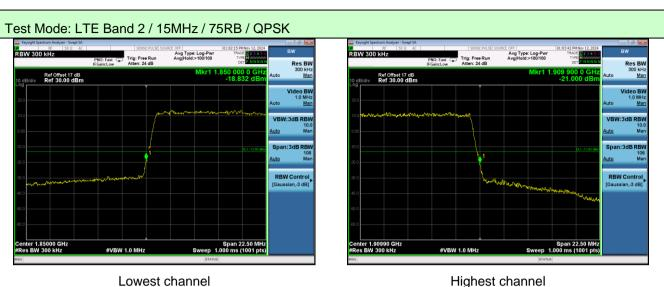
Test Mode: LTE Band 2 / 15MHz / 1RB / QPSK





Lowest channel

Highest channel



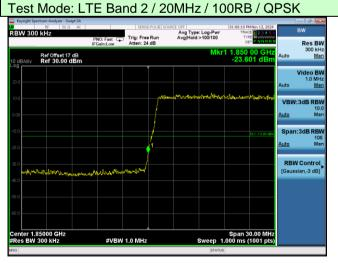


Highest channel



Lowest channel

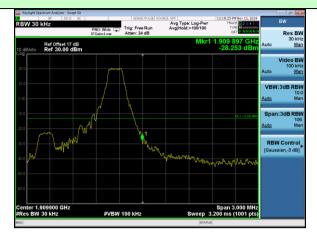
Highest channel





Highest channel





Lowest channel

Highest channel

Test Mode: LTE Band 2 / 1.4MHz / 6RB / 16-QAM





Lowest channel

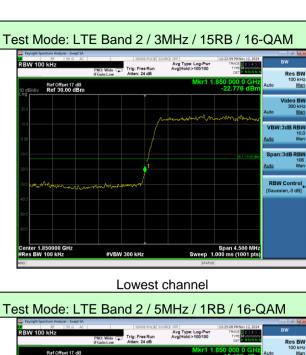
Highest channel

Test Mode: LTE Band 2 / 3MHz / 1RB / 16-QAM






Highest channel





Highest channel







Lowest channel

Highest channel

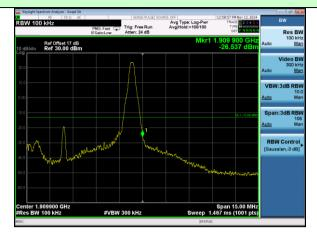
Test Mode: LTE Band 2 / 5MHz / 25RB / 16-QAM





Lowest channel

Highest channel



Lowest channel

Highest channel



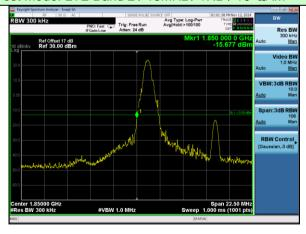




Lowest channel

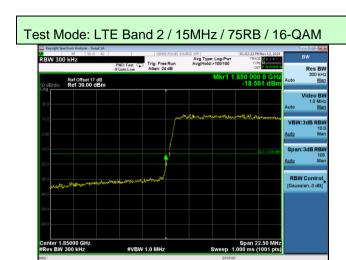
Highest channel

Test Mode: LTE Band 2 / 15MHz / 1RB / 16-QAM





Highest channel

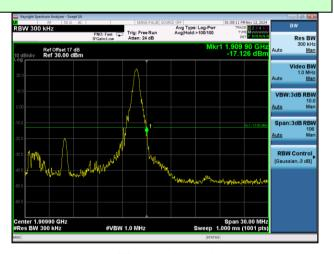




Highest channel



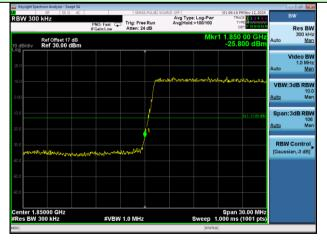




Lowest channel

Highest channel

Test Mode: LTE Band 2 / 20MHz / 100RB / 16-QAM






Highest channel

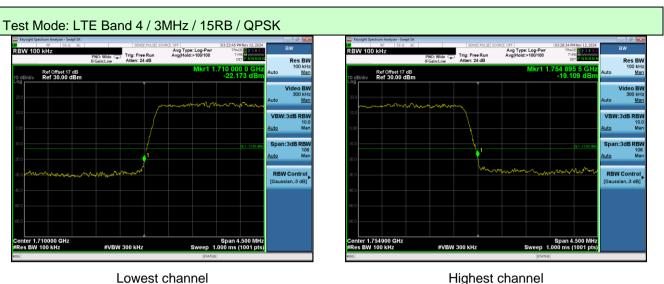


| Spans | Span

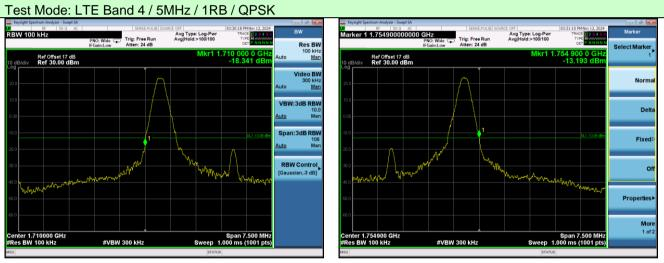




Lowest channel Highest channel

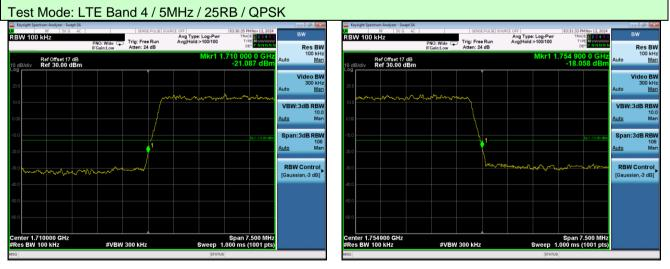


Highest channel



Lowest channel

Highest channel



Highest channel