TEST SETUP PHOTOGRAPHS



Conducted Emissions Side View-For Adapter 1





Conducted Emissions Front View-For Adapter 2

Conducted Emissions Side View-For Adapter 2





Conducted Emissions Front View-For Adapter 3

Conducted Emissions Side View-For Adapter 3





Conducted Emissions Front View-For Adapter 4

Conducted Emissions Side View-For Adapter 4





Conducted Emissions Front View-For Adapter 5


Conducted Emissions Side View-For Adapter 5



China Certification ICT Co., Ltd (Dongguan)

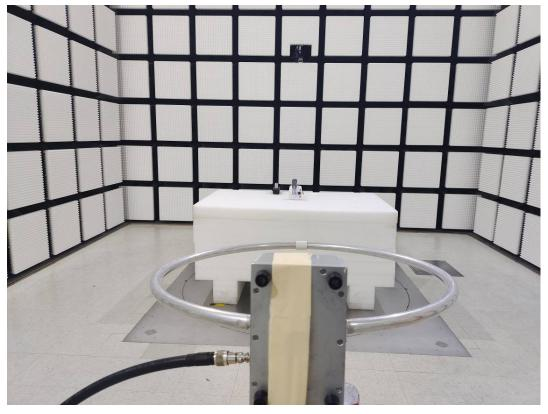


Radiated Emission Below 30MHz View Parallel-For Adapter 1






Radiated Emission Below 30MHz View Ground-parallel-For Adapter 1







Radiated Emission Below 1GHz View-For Adapter 2

Radiated Emission Below 30MHz View Parallel-For Adapter 2





Radiated Emission Below 30MHz View Ground-parallel-For Adapter 2






Radiated Emission Below 1GHz View-For Adapter 3

Radiated Emission Below 30MHz View Parallel-For Adapter 3






Radiated Emission Below 30MHz View Ground-parallel-For Adapter 3






Radiated Emission Below 1GHz View-For Adapter 4


Radiated Emission Below 30MHz View Parallel-For Adapter 4






Radiated Emission Below 30MHz View Ground-parallel-For Adapter 4






Radiated Emission Below 30MHz View Parallel-For Adapter 5





Radiated Emission Below 30MHz View Ground-parallel-For Adapter 5





Radiated Emission Above 1GHz View